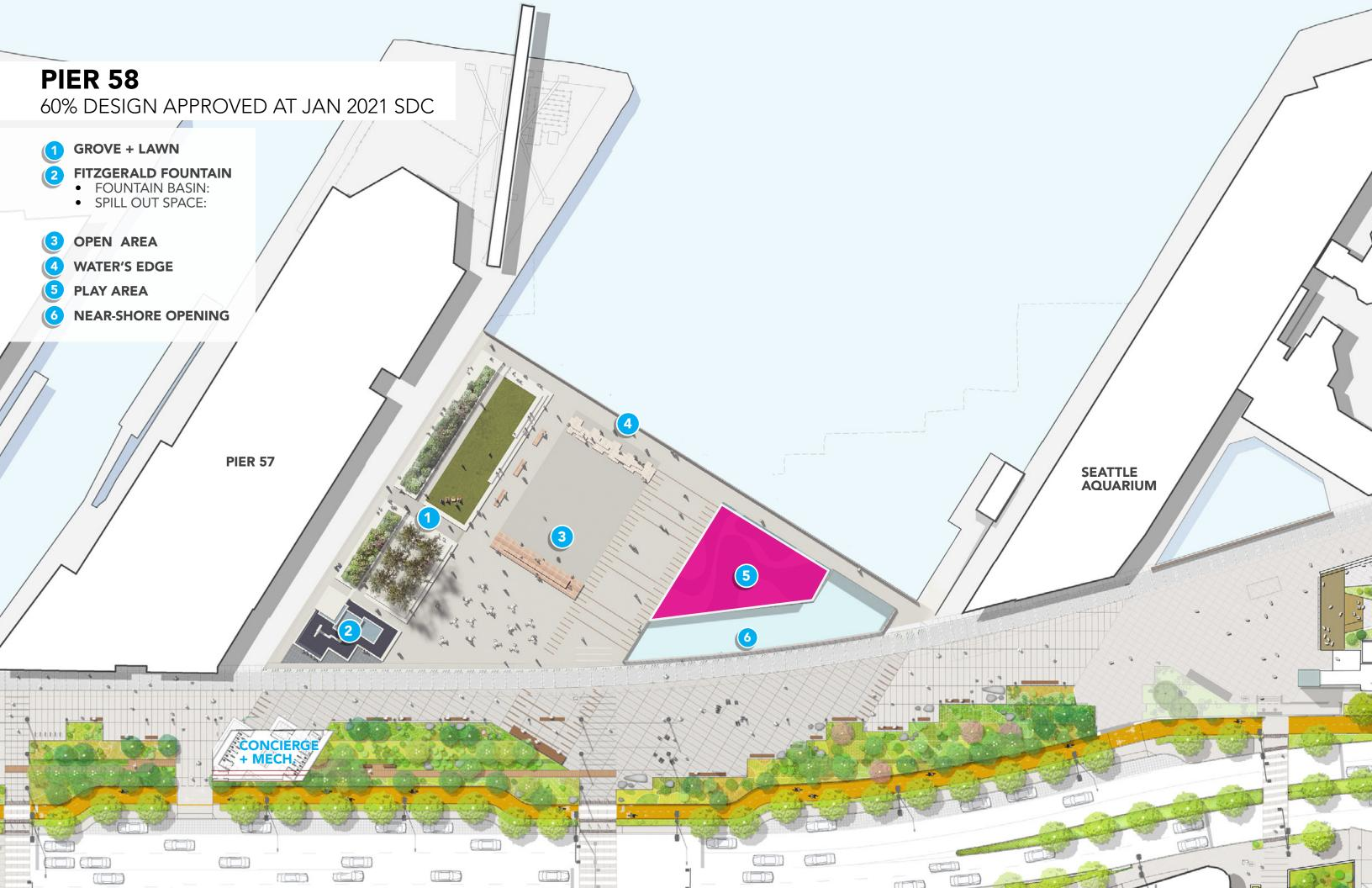
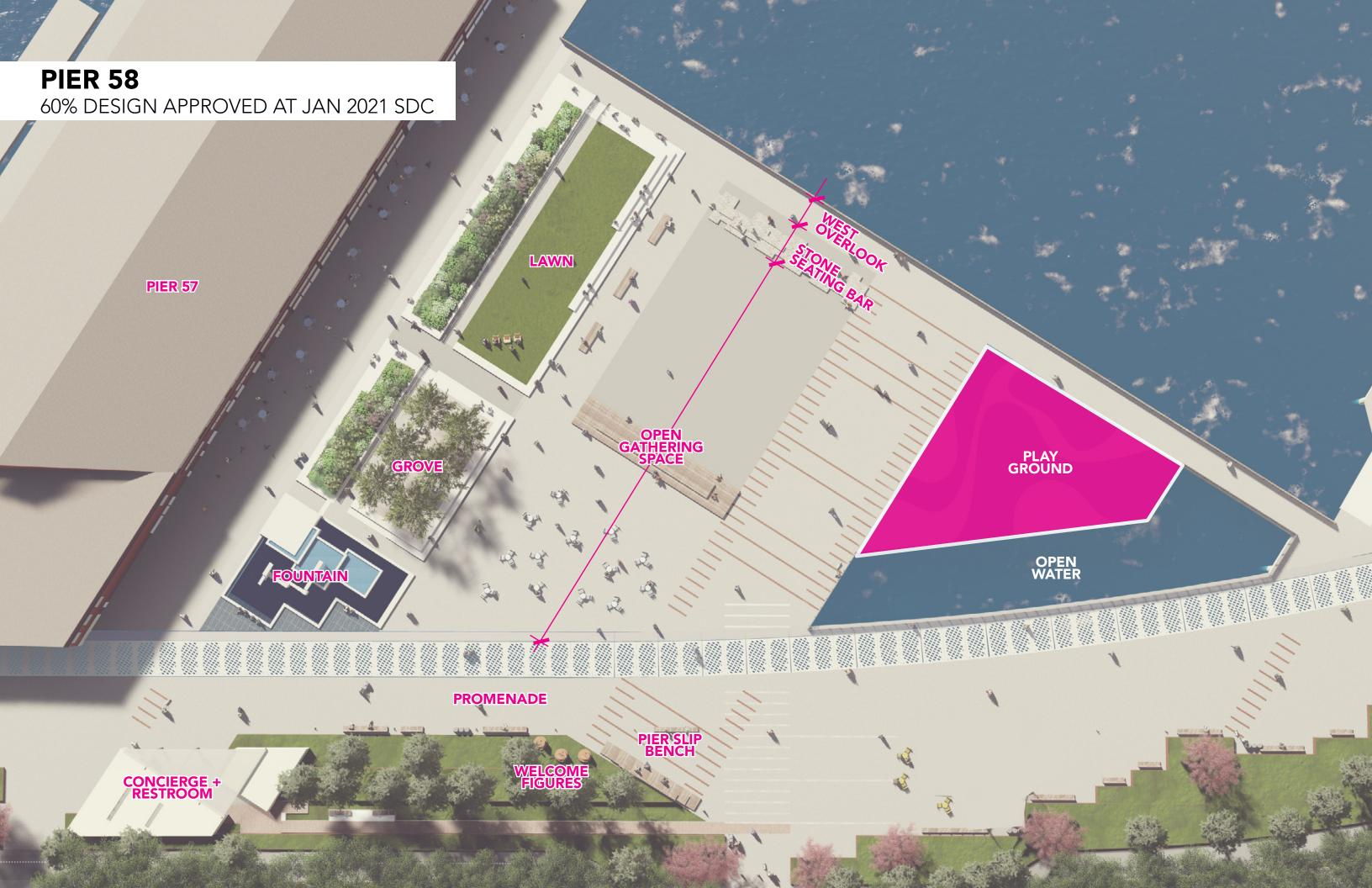


APPROACH

CONTEXT CENTRAL PUBLIC OPEN SPACE **EXISTING ELEVATORS PROPOSED ELEVATORS ACCESS WAYS** PROPOSED RESTROOM **GREAT** WHEEL PIER 62/63 HABITAT BENCH SEATTLE AQUARIUM **PIER 55** PIER 57 **PIER 56** PIER 58 **CRUISES** OCEAN PAVILION **OVERLOOK** VICTOR STEINBRUECK PARK PROMENADE WALK PIKE PLACE MARKET FRONT UNION STREET **WESTERN AVE** WESTERN AVE. **TO CONVENTION** CENTER





DESIGN BRIEF

THE DESIGN OF THE PLAY SPACE SHOULD RELATE TO:

- CONTEXT OF THE WORKING WATERFRONT,
- HISTORY, AND
- ECOLOGY

THE DESIGN SHOULD STRIVE FOR THE FOLLOWING QUALITIES:

- RELATE TO PLACE,
- FOSTER OPEN-ENDED PLAY,
- VISUALLY INTERESTING AND ALLURING,
- KINETIC,
- ENGAGING MULTIPLE SENSES AND PHYSICAL SKILLS, AND
- APPEALING TO CHILDREN OF ALL ABILITIES, INTERESTS AND AGES.

OTHER CONSIDERATIONS INCLUDE:

- CREATIVE AND EFFICIENT USE OF A TIGHT FOOTPRINT,
- USE OF LOCAL NATURAL AND RECYCLED MATERIALS,
- SAFE FOR INTENDED AGE GROUPS, AND
- EASY TO MAINTAIN.

THE DESIGN WILL NEED TO

- CONSIDER EDGES AND BOUNDARIES TO KEEP CHILDREN SAFE,
- SEATING FOR PARENTS/GUARDIANS/TEACHERS SHOULD BE PROVIDED IMMEDIATELY ADJACENT.


THE DESIGNER WILL NEED TO PROVIDE, EITHER IN-HOUSE OR THROUGH A SUB-CONSULTANT, A SAFETY REVIEW OF THE DESIGN.



















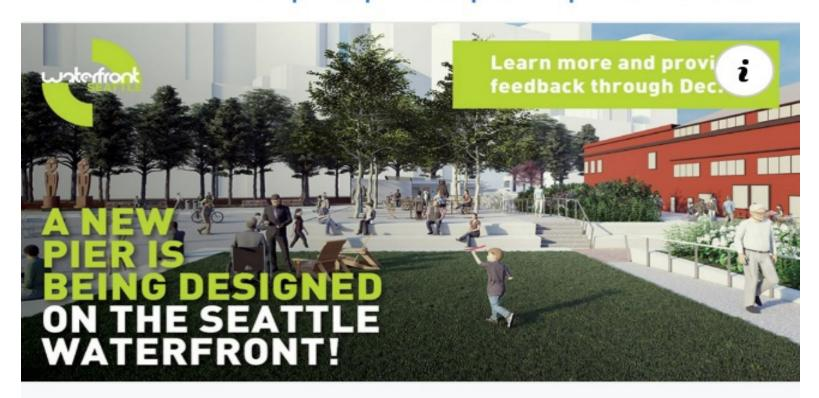


COMMUNITY INPUT

COMMUNITY ENGAGEMENT NOV. 2020



Pier 58 is undergoing a redesign! Learn all about it at their online open house, through December 6: https://pier58.participate.online/



PIER58.PARTICIPATE.ONLINE

A new pier is being designed on the Seattle Waterfront!












COMMUNITY ENGAGEMENT NOV. 2020

1,174 UNIQUE VISITORS TO ON-LINE OPEN HOUSE

148 RESPONSES TO PLAYGROUND SURVEY

KEY FEEDBACK:

- NO THEME WAS A CLEAR FAVORITE
- INCLUDE VERTICAL STRUCTURES, CLIMBING FEATURES AND ROPE ELEMENTS
- TRANSPARENCY TO THE VIEWS OF ELLIOTT BAY WAS DESIRED
- INCLUDE ELEMENTS THAT COULD PROVIDE EDUCATIONAL OPPORTUNITIES
- PARENTS WANTED TO EASILY BE ABLE TO VISUSALLY INSPECT THE ENTIRE PLAYGROUND FOR SAFETY
- INCLUDE A VARITY OF TYPES OF PLAY THAT WOULD BE OF INTERESTED FOR ALL AGES, INCLUDING ADULTS




PIER PILE FUN







SEA DREAMS









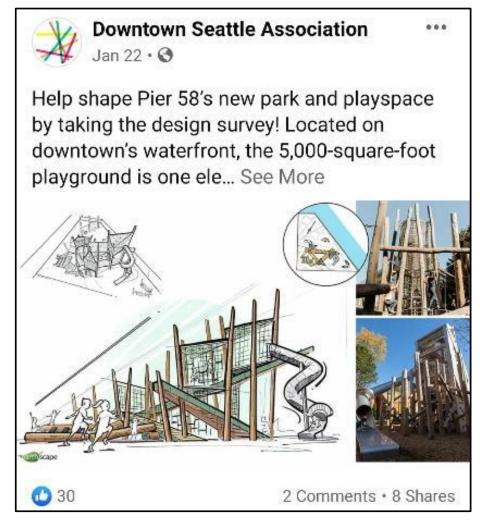
COMMUNITY ENGAGEMENT JAN. 2021

1,137 UNIQUE VISITORS

186 RESPONSES

USE OF DISPLAY ADS, PROGRAM EMAILS, SOCIAL MEDIA BLURBS, BLOG POSTS AND BRIEFINGS







COMMUNITY ENGAGEMENT JAN. 2021

SEA DREAMS AND ABOVE AND BELOW HAD THE MOST POSITIVE FEEDBACK

THE PUBLIC WANTED:


- VARIETY OF PLAY FOR ALL AGES AND ABILITIES, INCLUDING ACCESSIBLE RAMPS THAT GO UP HIGH
- CLIMBING FEATURES AND COVERED SLIDES AND SWINGS
- AN ICONIC PLAYGROUND THAT IS NOT ONLY FUN TO PLAY ON BUT ALSO SCULPTURAL AND UNIQUE
- PLAY ON LIGHTING
- TRANSPARENCY THROUGHOUT THE PLAYGROUND
- USE OF NATURAL MATERIALS THAT ARE EASY TO MAINTAIN
- AREAS AROUND OR NEAR THE PLAYGROUND THAT INCORPORATE ELEMENTS SUCH AS SEATING, SHELTER FROM THE RAIN, AND RESTROOMS

DESIGN DEVELOPMENT

DEVELOPMENT FROM 3 CONCEPTS









PLAY VALUE

Crabs

• wobble boards

Palisade

• with three swinging hammocks

Large Climbing Arch

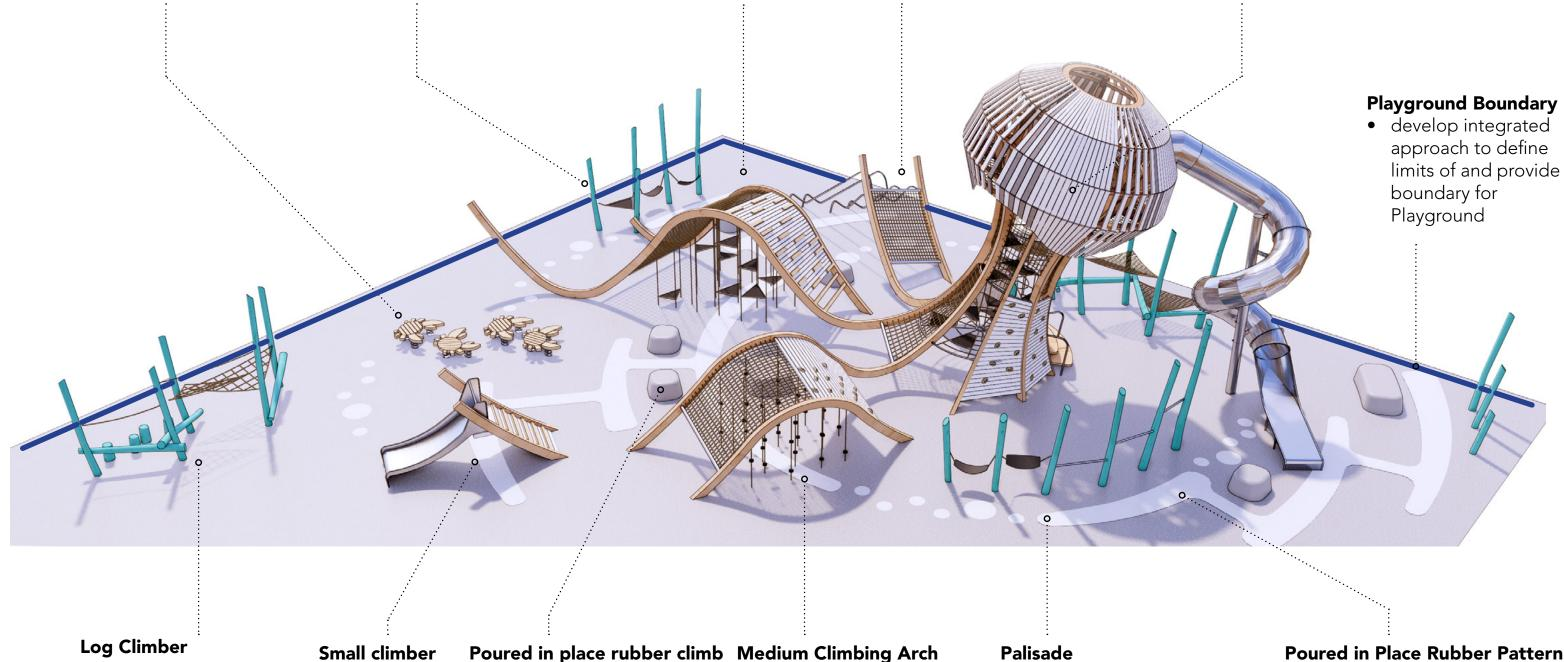
• with large climbing net, climbing wall and steel core rope kelp forest, with multiple flexform hammocks

Climbing net

 with sliding bars!

4 Level Jellyfish Tower

- with transfer bench, climbing walls, grand rope entrance, spider-webs.
- In the dome: large wooden deck, gapped cladding (view to Elliott bay), 18' tube slide entrance and... CRABS!



- easy access
- with Steppers & and triangle rope nets

Small climber

with junior slide

equipment, furniture, and Seating

• with climbing net, climbing

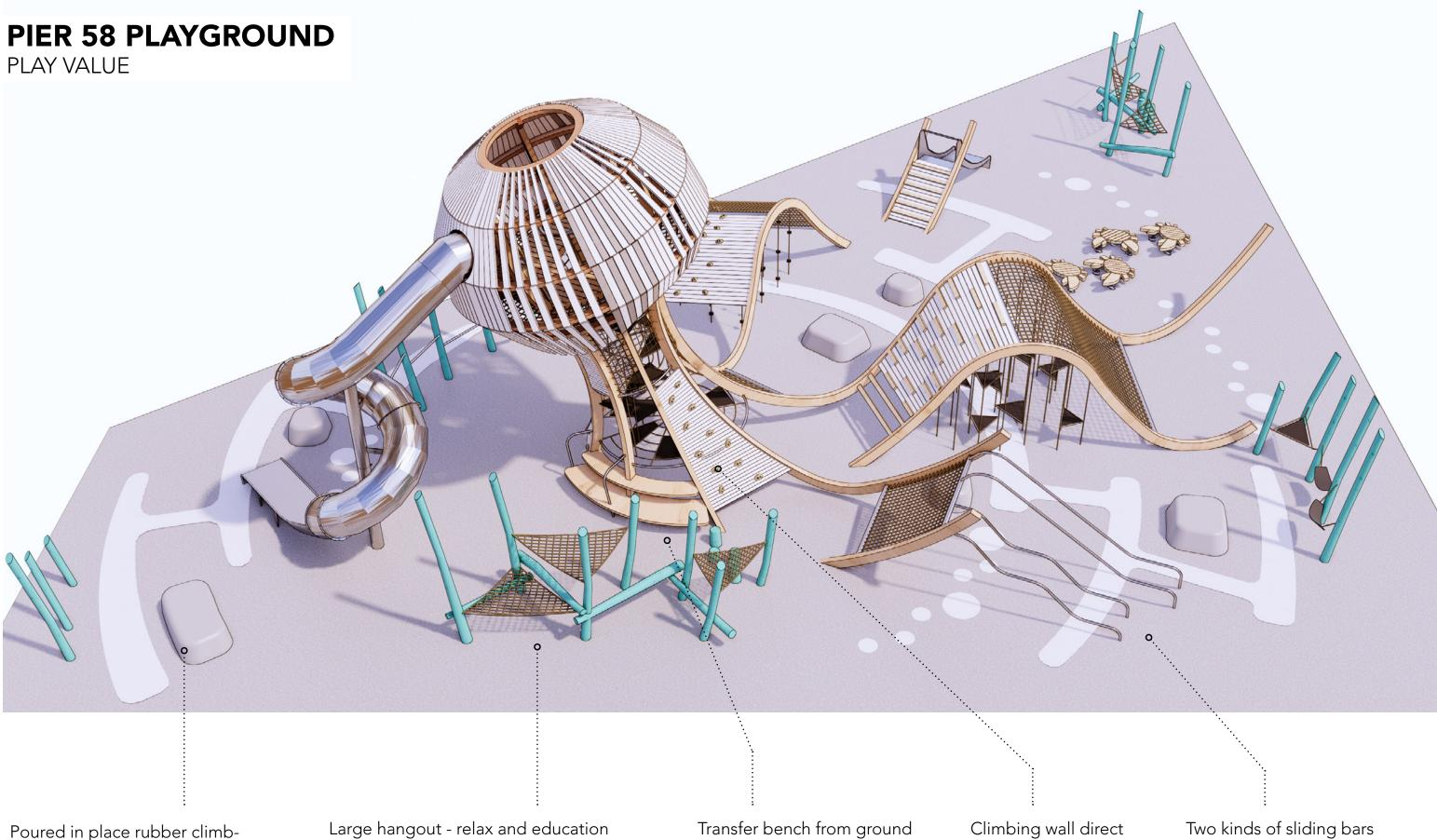
wall and Steel-core rope Kelp forest with plastic climbing holds

Palisade

• with two swinging hammocks and three tumble bars at different heights!

Poured in Place Rubber Pattern

• play parcour!



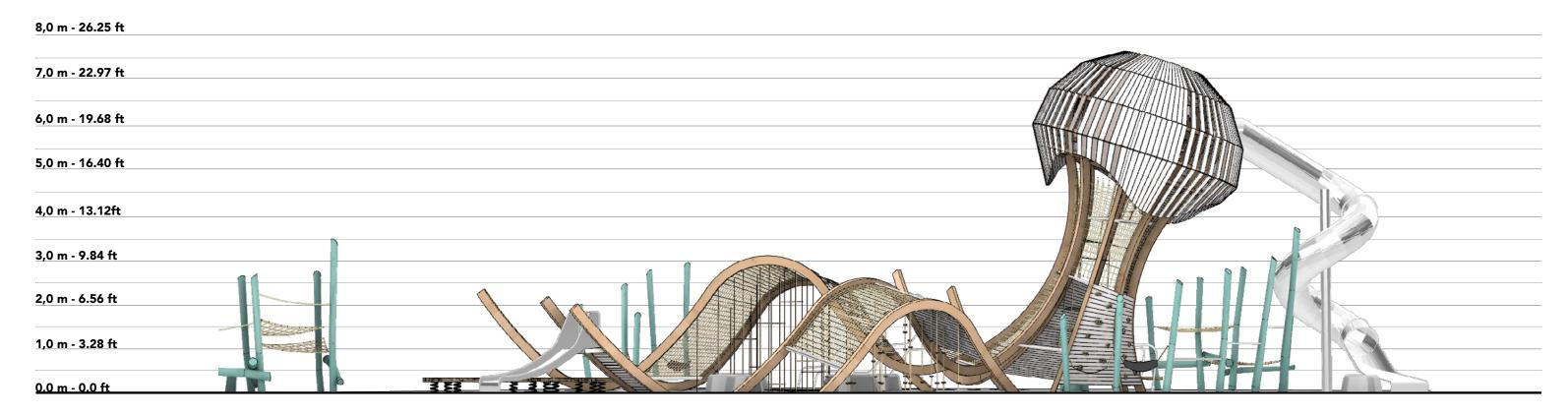
Poured in place rubber climbequipment and furniture, Seating Large hangout - relax and education (aquarium)


• with climbing logs and triangle rope nets facing Elliott bay

Transfer bench from ground level to the 1st spider web in the Jellytower

Climbing wall direct access to 2nd level in Jellytower


ELEVATIONS





















MATERIAL PALETTE









MATERIAL PALETTE - TIMBER






MATERIAL PALETTE - GLUELAM







MATERIAL PALETTE - SAFETY SURFACING




















NEXT STEPS

- 1. REFINE PLAYGROUND DESIGN WITH SDC BRIEFING COMMENTS
- 2. DEVELOP PLAYGROUND BORDER TO PIER 58
- 3. DEVELOP LIGHTING SCHEME
- 4. INITIATE FIRST CPSI REVIEW
- 5. PRESENT PIER 58 + PLAYGROUND 90% DESIGN TO SDC (JUNE 17TH)

END