

SITE JOURNAL CONTENTS

- **Completed Site Journal**
- Exhibit A: Site Inspection Photos •
- Exhibit B: Site Posting Photos
- Exhibit C: Outreach Report
- Exhibit D: Clean Up & Storage Photos
- Exhibit E: Storage Detail

A. SITE INSPECTION

To be filled out by the Field Coordinator prior to any Full Encampment Clean Up and as part of any Obstruction or Hazard Removal. Site Journals and photos should be saved in the appropriate folder in the G:\FAC\Encampments\Encampment clean ups directory.

Site:	Rainier Metro Stairs	Date of Firs	t Inspection:	1/3/2	2018	
Site Address:	Rainier Metro Stairs	Date of C	lean-Up:	2/12-	13/18	
Inspection By:	C. Korpi/J. Lohman/M. Teeters	SERIS #	2654-03,90	02-09, 5	534-06,90	02-09
Referred By:	SERIS, Community		Photos to	FAS?	🛛 Yes	🗆 No

SITE OCCUPANCY DATA

Date of Inspection	Tents	Structures	Bed Rolls	Vehicles	TOTAL COUNT
1/3/2018	6	2	0	0	8
2-9-18	17	2	0	0	19

SITE CHARACTERISICS

	7	1	
Other:		🗌 Yes	🛛 No
Other:		Yes	🛛 No
Other:		□ Yes	🛛 No
Fire		🛛 Yes	🗆 No
Slide Zone		🗆 Yes	🛛 No
Slope		🛛 Yes	🗆 No
Rented Area		🗆 Yes	🛛 No
Play Area		🗆 Yes	🛛 No
Forested Area		🗆 Yes	🛛 No
Near Industrial Zone		🗆 Yes	🛛 No
Heavy Traffic		🛛 Yes	🗆 No
Within 50ft of a Guard	Irail	🛛 Yes	🗆 No
Roadway		🛛 Yes	🗆 No
Within 50ft of a water	body or wetland	🗆 Yes	🛛 No
Sidewalk		🛛 Yes	🗆 No
Park		🛛 Yes	🗆 No

HEALTH CONDITIONS

Disorganized		🛛 Yes	🗆 No
Garbage/Bagged		🛛 Yes	🗆 No
Garbage/Loose		🛛 Yes	🗆 No
Garbage/Bulky Items		🛛 Yes	🗆 No
Garbage/Metal		🛛 Yes	🗆 No
Human Waste		🛛 Yes	🗆 No
Rats/Mice		🛛 Yes	🗆 No
Hazardous Materials		🛛 Yes	🗆 No
Falling Tree or Limbs		🗆 Yes	🛛 No
Chemical Waste		🛛 Yes	🗆 No
Fires		🛛 Yes	🗆 No
Criminal Activity		🗌 Yes	🛛 No
Weapons		🗆 Yes	🛛 No
Open Alcohol		🛛 Yes	🗆 No
Sharps		🛛 Yes	🗆 No
Property Damage		🛛 Yes	🗆 No
	TOTAL COUNT:	13	3

EXHIBIT A: SITE INSPECTION PHOTOS

During a site inspection, Field Coordinators should take photos of the following and store the photos in the appropriate G: Drive folder:

- **Cross Street Signs** General Photos of the Encampment
- Photos of Individual Tents Debris Fields •

•

• Obstructions or Hazards Vehicles/RVs /License Plates •



SITE JOURNAL

Encampment Response Team

	N	AVIGATION TE	AM ASSESSMENT	
Full Encampment Clean Up	Obstructio	on Removal	Hazard Removal	Cleared by scheduled contractors- FAS
	Tent on si	ide walk	Safety of Occupant	
	Blocking in facility	tended use of	Safety of other near and around camp	d 🔲 Remand to SPU
PRE-JOB SITE ASSESSMEN		CTIONS ☑ Yes □ No	Specifications/Notes	
Waste Hauling to Dump	Σ	🛛 Yes 🗌 No		
Waste Hauling to Other Location	Þ	🛛 Yes 🗌 No		
SPU ASSESSMENT & INST	RUCTIONS	Date		Requirements:
Litter removed -area more that	an 20 feet from			Field Coordinator accessed
active camp				
Illegal Dumping -Encampment	Related Trash			

B. RESOURCE PLANNING

SITE CREW ASSESSMENT of FIELD CONDITIONS

JOB SITE INSTRUCTIONS			Specifications/Notes
Fall Protection Required	Yes	🛛 No	
Waste Hauling to Dump	🛛 Yes	🗆 No	
Waste Hauling to Other Location	🛛 Yes	□ No	
Vegetation Pruning	🛛 Yes	🗆 No	
Biohazard Waste	🛛 Yes	🗆 No	
EXTERNAL CONTRACTORS	Total	Descript	ion
Number of Labor Crew Involved	2/1	Cascadia	: 2-12-18 is 2 crews of 4/ 2-13-18 is 1 crew of 4
Number of Hazmat Crew Involved	1		
Number of Truck Drivers Approved	2/1		
Number of Full Time Days On-site Approved	2		
Number of Partial Days On-site Approved	0		
Total Hours Approved	16		
INTERNAL CLEAN UP TEAMS	Total	Descript	ion
Number of Heavy Teams	1	WDSOT/	Chipper truck bob-cat & excavator
Number of Light Teams	0		
Number of Full Time Days On-site Approved	2		
Number of Partial Days On-site Approved	0		
Total Hours Approved	16		

STAGING LOCATION

Date:	2/	12-	-13/	18
-------	----	-----	------	----

B Time: 0900 Location: Rainier Metro Stairs

C. PRE-CLEAN UP ACTIVITIES



EXHIBIT B: SITE POSTING PHOTOS

Regular Encampment Clean-up: 72-hour Notice

- Obstruction or Hazard Clean-up: Notice of Immediate Removal
- Cross Street Signs
- General Photos of the Encampment
- Postings on Individual Tents Postings within the Vicinity
- Documentation of the Actual Obstruction or Hazard

Field Coordinators should take photos and collect photos from the Navigation Officers and store them photos in the appropriate G: Drive folder:



EXHIBIT C: OUTREACH REPORT

The Outreach Coordinator will provide a consolidated report for both pre-engagement and day-of activities of the outreach and Navigation team.

Date 👻	Day of Week	Type ▼	Location	л	Time Arrived @ Site	Time Depart from Site	Male Outreach _y	Female Outreach ₊	Total Number of People Contacte		Females who took Shelte	Total Taking Shelter
2/8/2018	Thursday	Outreach	Rainier Metro Stairs				1	0	1	0	0	0
2/9/2018	Friday	Outreach	Rainier Metro Stairs		10:00		7	1	0	0	0	0
2/12/2018	Monday	Clean	Rainier Metro Stairs		9:00		6	6	12	0	0	0

D. DAY OF CLEAN-UP

For **regular encampment clean-ups**, all checklist items must be marked "Yes" at the start time of the event in order proceed with the clean-up. If for any reason the of the following questions are answered "No" – **the Field Coordinator must immediately halt the clean-up activities.** Hazard and Obstruction clean-ups are excluded from this.

FIELD COORDINATOR J. Lohm

J. Lohman/C. Korpi/M. Teeters

CHECKLIST for ENCAMPMENT CLEAN UP

Notice posting is 72 hours in advance of cleanup (Date:)	2-9-18	🛛 Yes	🗆 No
Cleanup is occurring on date specified in notice		🛛 Yes	🗆 No
Outreach was provided before the cleanup (Date:)	2-9-18	🛛 Yes	🗆 No
Outreach team is present at cleanup site		🛛 Yes	🗆 No
Personnel are ready to identify and collect belongings		🛛 Yes	🗆 No
SPD or WSP officers are present to support cleanup		🛛 Yes	🗆 No
Crew is present and ready to support cleanup		🛛 Yes	🗆 No



•

EXHIBIT D: CLEAN-UP PHOTOS

General Photos of the Encampment

Field Coordinators are responsible for ensuring that photos are taken to document the clean-up event and saved to the appropriate G: Drive folder. This includes pictures of site conditions, tents, storage, and before/after photos.

Cross Street Signs

- Photos of Tent ID Numbers
 Individual Tent Contents
- Photos of Storage Bin Contents
 After Photos
- •

SITE OCCUPANCY DATA

Day of Clean-up	Tents	Structures	Bed Rolls	Vehicles	TOTAL COUNT
2-12-18	7	0	1	0	8

STORAGE SUMMARY

Total should equal total in Occupancy Data

TOTAL TENTS/STRUCTURES				
OWNER PRESENT	0		ABANDONED TENT	0
Accepted Storage	U		Content Storable	0
OWNER PRESENT	2	ABANDONED TENT		0
Removed Tent	2		Content Not Storable	0



SITE JOURNAL

Encampment Response Team

TOTAL TENTS/STRUCTURES				
OWNER PRESENT	1		ABANDONED TENT	0
Removed tent but stored contents	1		Storable	0
OWNER PRESENT	2		ABANDONED TENT	4
Asked FC to Discard Tent	2		Not Storable	4

STORAGE TOTALS

Number of Bins	Bikes	Large Luggage Items	Large Items
1	0	0	0

EXHIBIT E: STORAGE INFO

Field Coordinators are responsible for ensuring that we log information about each tent/structure that is at the clean-up site. This includes regular, obstruction and hazard clean-ups.

Exhibit A: Site Inspection

















Exhibit A: Site Inspection






























































Exhibit D: Site Clean up








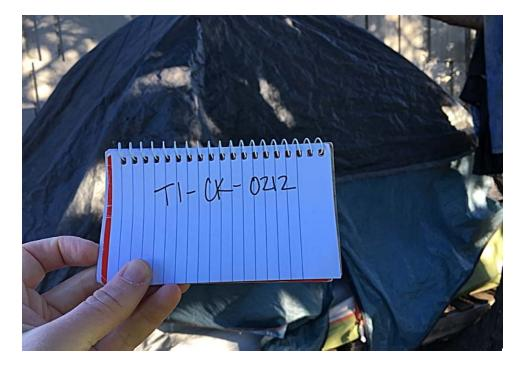


























































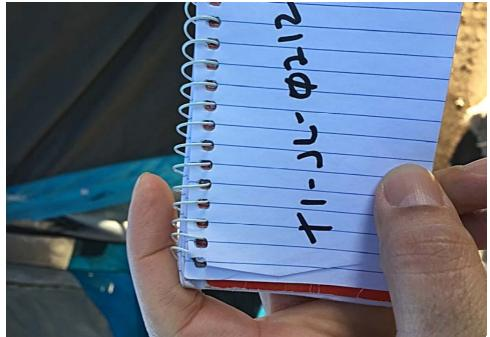

































































































































EXHIBIT E: STORAGE INFO

Encampment Response Team

Site Name: Rainier Metro Stairs

Date of Clean Up: 2/12-13/18

Field Coordinators are responsible for completing this form as part of the Site Journal. You should log the following -

- Tent owners who present and accept storage
- Tent owners who are present and indicate that they want their tent/belongings disposed of
- Abandoned tents or items found in debris that we are storing
- Abandoned tents that we are disposing of

Each tent/structure should occupy one line so we can document if storage was offered, accepted or to explain why we disposed or stored items. After this form is complete, you will use the totals from this form to fill out the Storage Summary and Totals information.

Tent Naming Convention: T#-Initials-MonthDay

Example: T1-JH-0428

Owner Name <i>or</i> Tent/Structure #	Owner Present?	Storage?	Not Storable? Check All That Apply	# of Bins	# of Bikes	# of Luggage	# of Large Items	Short Description
T1-JL-0212	□ Yes ⊠ No	 □ Accepted □ Declined ☑ N/A 	 ☐ Hazardous Material ☐ Human Waste ☑ Damaged 	0	0	0	0	Nothing storable-tent ripped, empty
T2-JL-0212	□ Yes ⊠ No	 □ Accepted □ Declined ☑ N/A 	 □ Hazardous Material □ Human Waste ⊠ Damaged 	0	0	0	0	Nothing storable-tent ripped, garbage inside
T3-JL-0212	□ Yes ⊠ No	 □ Accepted □ Declined ☑ N/A 	 Hazardous Material Human Waste Damaged 	0	0	0	0	Nothing storable-tent ripped, garbage, syringes
T4-JL-0212	⊠ Yes □ No	 □ Accepted ⊠ Declined □ N/A 	 Hazardous Material Human Waste Damaged 	0	0	0	0	Owner- garbage
Т1-СК-0212	⊠ Yes □ No	 □ Accepted ⊠ Declined □ N/A 	 Hazardous Material Human Waste Damaged 	0	0	0	0	Owner packed up and left saying he did not want anything else. Tent was also ripped on the bottom.
	Yes No	 Accepted Declined N/A 	 Hazardous Material Human Waste Damaged 					



EXHIBIT E: STORAGE INFO

Encampment Response Team

Owner Name <i>or</i>							# of	
Tent/Structure #	Owner Present?	Store - 2	Not Storable?	# -f D:	# of	# of	Large	Chart Description
Tent/Structure #	Present?	Storage?	Check All That Apply Hazardous Material	# of Bins	Bikes	Luggage	Items	Short Description
	□ Yes	Accepted Declined	Hazardous Material Human Waste					
			Damaged					
			🗆 Damaged					
	Yes	Accepted	Hazardous Material					
	🗆 No	Declined	Human Waste					
		□ N/A	Damaged					
	Yes	Accepted	Hazardous Material					
	🗆 No	Declined	Human Waste					
		□ N/A	Damaged					
	□ Yes	□ Accepted	Hazardous Material					
	□ No	Declined	Human Waste					
		□ N/A	Damaged					
	□ Yes	□ Accepted	Hazardous Material					
	□ No	Declined	Human Waste					
		□ N/A	Damaged					
		-						
	□ Yes	□ Accepted	Hazardous Material					
	□ No	Declined	Human Waste					
		□ N/A	Damaged					
			0					
	□ Yes	□ Accepted	Hazardous Material					
			Human Waste					
			Damaged Beyond Repair					
			,					
	□ Yes	□ Accepted	Hazardous Material					
			Human Waste					
			Damaged					
	□ Yes	□ Accepted	Hazardous Material					
		Declined	Human Waste					
			Damaged					



EXHIBIT E: STORAGE INFO

Encampment Response Team