

Priority Hire Performance Reporting for Contractors

Purpose

Prime and/or subcontractors may track priority hire progress and measure improvements over time.

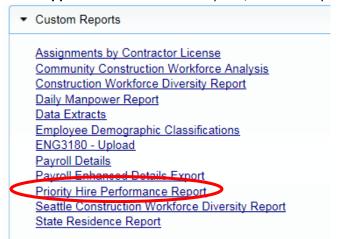
Timeframe

The prime or subcontractor may want weekly or bi-weekly status updates, in addition to the monthly JAC report provided by the City of Seattle. Weekly or bi-weekly data shows real-time improvements and allows contractors to respond more quickly to their workforce trends.

Priority Hire Performance Report Process

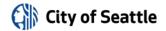
- 1. Sign into LCPtracker: https://prod.lcptracker.net
- 2. Go to the Reports tab.

Prime Approvers: Go to Custom Reports, then Priority Hire Performance Report.



Subcontractors: Click on Priority Hire Performance Report.



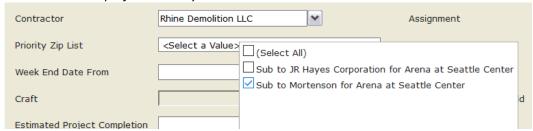


- 3. Choose the following filters:
 - a. Project Status Active
 - b. Department Default Department
 - c. Project Type All Project Types
 - d. Project Group All Project Groups
 - e. Project select your project
 - f. Jurisdiction State City of Seattle PPP
 - g. Contractor Select All

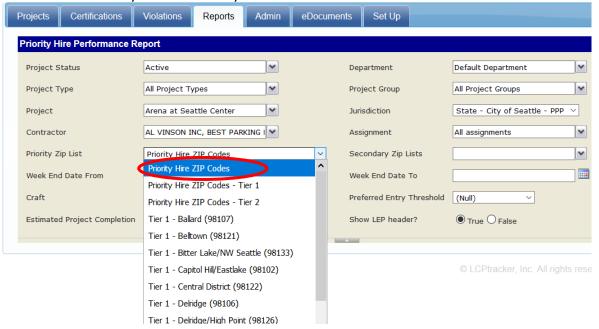
Note: If you want to check an individual contractor performance, select only that contractor. If you want to check separate contracts for one subcontractor, you'll need to use the Assignment filter (next).

h. Assignment – All assignments

You can use this filter to check individual contracts. To do so, deselect All assignments and select the contract you want to look at. Note: If you select more than one contractor, you will be unable to run performance by contract.

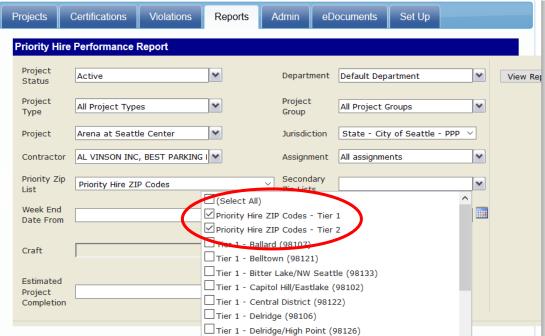


i. Priority ZIP List - Priority Hire ZIP Codes

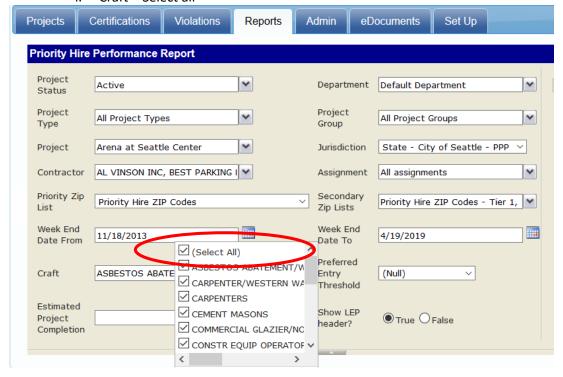


City of Seattle

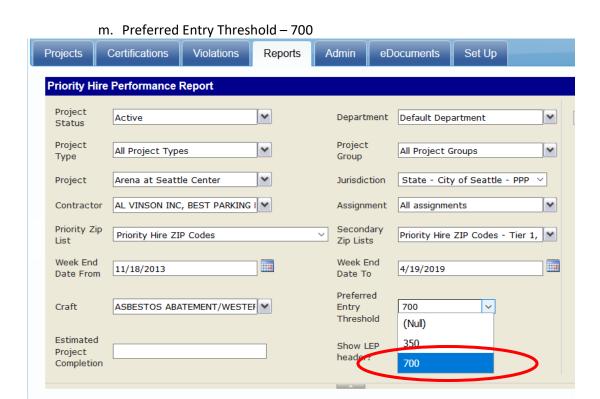
 j. Secondary ZIP Lists – select both Priority Hire Tier 1 – Seattle AND Priority Hire Tier 2 – King County



- k. From and To choose dates for the report
- I. Craft Select all



City of Seattle



- n. Estimated Project Completion leave blank
- o. Show LEP header? True
- 4. Click View Report.

Note: If a contractor is using two accounts for two subcontracts on a project, their workers may be counted twice (once for each contract). However, the requirement and goal performances will remain accurate.

5. To export the report, click on the blue disk with the green arrow.

