SEATTLE POLICE DEPARTMENT MEMORANDUM

TO: Chief Carmen Best DATE: October 24, 2019

Chief of Police- via Chain of Command

FROM: Detective Elizabeth Wareing

Coordinator, Bias Crimes Unit

SUBJECT: Bias Crime and Bias Incidents Synopsis - (1st Half 2019 dates 01/01/19-06/30/19)

Overview

During the first half of 2019, **229** criminal and non-criminal bias-based incidents were reported to the Seattle Police Department. This compares to 244 bias-based incidents reported in the first half of 2018. This reflects a 6% (-15) decrease of bias-based incidents, city-wide.

During the first half of 2019, **Malicious harassment cases decreased by 6 (-11%%)**, the category of **crimes with bias elements decreased by 3 (-3%)**, and **non-criminal bias incidents decreased by 6 (-7%)** from the same reporting period in 2018.

Reported **anti-LGBTQ** malicious harassment cases numbered 20 during the first half of 2018 and decreased to 13 during the first half of 2019. Anti-LGBTQ crimes with bias elements numbered 29 in 2019, down from 32 in 2018. Non-criminal bias incidents also fell from 19 in 2018 to 16 in 2019.

Reported **anti-Black** malicious harassment cases numbered 13 during the first half of 2018 and remained at 13 the first half of 2019. Reported anti-Black crimes with bias elements increased from 31 reported incidents during the first half of 2018 to 36 during the first half of 2019. There were 24 anti-Black non-criminal bias incidents in the first half of 2019, down from 35 in 2018 during the same period.

Most reported incidents occurred during second watch and third watch (91 each watch), followed by first watch (47).

East Precinct had the most incidents, accounting for 30% (69) of the total number city wide, followed by **West Precinct** at 28% (65) and **North Precinct** at 18% (40). **South Precinct** reported 14% (33) of incidents, followed by **Southwest Precinct** at 10% (22).

Form 1.11 Rev. 2/07 Page 1 of 13

Subject: Bias Crime and Bias Incidents Synopsis - (1st Half 2019 dates 01/01/19-06/30/19)

<u>Incidents</u>

- ✓ 49 were determined to be Malicious Harassment
- ✓ 102 of the incidents were determined to be crimes with bias elements
- ✓ 78 of the incidents were determined to be non-criminal bias incidents

<u>Arrests</u>

49 malicious harassment cases resulted in 19 arrests:

- o 11 were arrested and/or charged with a felony crime
- o 8 were arrested and/or charged with a misdemeanor offense
- 30 cases were inactivated or administratively cleared due to solvability or other factors

102 crimes with bias elements cases resulted in 44 arrests:

- o 7 were arrested and/or charged with a felony crime
- o 36 were arrested and/or charged with a misdemeanor offense
- 1 case was cleared exceptional- the victim did not want to press charges after a suspect was taken into custody
- 58 cases were inactivated or administratively cleared due to solvability or other factors

Form 1.11 Rev. 2/07 Page 2 of 13

Subject: Bias Crime and Bias Incidents Synopsis - (1st Half 2019 dates 01/01/19-06/30/19)

Bias Categories

Perpetrators in bias-based events targeted 21 total groups with the two most frequently reporting groups, anti-black and anti-gay/lesbian, accounting for 54% of the total number of bias-based incidents.

Bias category	Malicious Harassment	Crimes with Bias Elements	Non-Criminal Bias Incidents
Black	12	36	24
Gay/Lesbian/Bisexual	9	26	12
White	5	9	7
Race/Ethnicity/Ancestry	3	13	5
Asian/Pacific Islander	5	3	3
Hispanic/Latino	2	8	6
Jewish	1	2	4
Transgender	4	2	3
Homeless	4	2	1
Political Ideology	0	0	4
Female	1	5	2
Islamic	3	0	4
Arab	4	0	5
Gender Non-Conforming	1	1	1
Physical Disability	0	1	1
Mental Disability	1	0	1
Age	0	1	0
Native American	0	0	1
Totals	55	109	84

^{*12} incidents included bias elements in more than one category. These numbers reference the number of incidents for each category represented. The total number of discrete incidents was 229. Categories in which no incidents were reported were not included in this table.

- The category of Anti-Black represents 31% of the total reported incidents.
- The aggregated categories of Anti-Gay, Lesbian, Bi-Sexual, Transgender and Gender Non-Conforming represents **26%** percent of the incidents.
- ➤ 20% of the criminal and non-criminal bias incidents occurred during 1st watch hours (0300-1159)
- ➤ 40% of the criminal and non-criminal bias incidents occurred during 2nd watch hours (1200-1959)

Form 1.11 Rev. 2/07 Page 3 of 13

Subject: Bias Crime and Bias Incidents Synopsis - (1st Half 2019 dates 01/01/19-06/30/19)

➤ 40% of the criminal and non-criminal bias incidents occurred during 3rd watch hours (2000-0259)

Form 1.11 Rev. 2/07 Page 4 of 13

Subject: Bias Crime and Bias Incidents Synopsis - (1st Half 2019 dates 01/01/19-06/30/19)

West Precinct

Sector	Beat	Malicious	Crime w/Bias	Bias
		Harassment	Elements	Incident
David	D1	0	3	2
	D2	0	2	4
	D3	2	4	2
King	K1	1	7	0
	K2	2	5	0
	К3	1	2	7
Mary	M1	0	4	0
	M2	0	3	2
	M3	1	4	2
Queen	Q1	0	0	0
	Q2	0	1	0
	Q3	1	1	2
Totals		8	36	21

David Sector represents 25% of the total crimes and 38% of the non-criminal bias incidents in the West Precinct.

Bias	Date	Time	Offense	Location	Beat	Category
Female	1/12/19	1	BIAS INCIDENT	2125 TERRY AV	D2	Bias Incident
Gay/Lesbian	1/15/19	645	BIAS INCIDENT	2125 1 AV	D1	Bias Incident
Gender Non-Conforming	5/22/19	924	SMC - 12A.06.010(A) ASSAULT - NONAGG	2709 3RD AVE SEATTLE, WA 98121 UNITED STATES	D1	Bias Incident
Jewish	4/15/19	940	SUSPICIOUS CIRCUMSTANCE	1820 EASTLAKE AV E	D3	Bias Incident
Other Race/Ethnicity/Ancestry	4/2/19	1100	THREATS-OTHER	2134 WAVERLY PL N	D2	Bias Incident
Other Race/Ethnicity/Ancestry	3/6/19	1632	SUSPICIOUS CIRCUMSTANCE	810 VIRGINIA ST	D2	Bias Incident
Black	3/6/19	1939	BIAS INCIDENT	1820 EASTLAKE AV E	D3	Bias Incident
Jewish	1/3/19	2113	HARASSMENT	2116 WAVERLY PL N	D2	Bias Incident
Other Race/Ethnicity/Ancestry	5/30/19	138	RCW - 9A.36.041 ASSAULT - ASSAULT 4	2011 7TH AVE SEATTLE, WA 98121 UNITED STATES	D2	Crime with Bias Elements
Black	5/31/19	1138	SMC - 12A.06.040 HARASSMENT	2603 3RD AVE SEATTLE, WA 98121 UNITED STATES	D1	Crime with Bias Elements
Hispanic/Latino	2/20/19	1440	THEFT-OTH	500 TERRY AV N	D3	Crime with Bias Elements
Black	5/28/19	2141	Disturbance-Other	2820 EASTLAKE AVE E SEATTLE, WA 98102 UNITED STATES	D3	Crime with Bias Elements
Other Race/Ethnicity/Ancestry	2/6/19	2236	TRESPASS	2227 5 AV	D2	Crime with Bias Elements
White	6/7/19	2:38	RCW - 9A.36.080 MALICIOUS HARASSMENT	2209 1 AV SEATTLE, WA 98121	D1	Crime with Bias Elements
Female	6/9/19	23:21	RCW - 9A.36.080 MALICIOUS HARASSMENT	1811 EASTLAKE AVE SEATTLE, WA 98101 UNITED STATES	D3	Crime with Bias Elements
Hispanic/Latino	2/17/19	2309	ASSLT-AGG-WEAPON	2320 1 AV	D1	Crime with Bias Elements
Black	6/29/19	20:34	SMC - 12A.06.010(A ASSAULT	2301 EASTLAKE AVE E SEATTLE, WA 98102 UNITED STATES	D3	Crime with Bias Elements
Asian	2/21/19	1500	HARASSMENT	1823 MINOR AV	D3	Malicious Harassment
Black	4/1/19	2219	ASSLT-AGG-BODYFORCE	1811 EASTLAKE AV	D3	Malicious Harassment

Form 1.11 Rev. 2/07 Page 5 of 13

Subject: Bias Crime and Bias Incidents Synopsis - (1st Half 2019 dates 01/01/19-06/30/19)

King Sector 41% of the total crimes and 33% of the non-criminal bias incidents in the West Precinct.

Bias	Date	Time	Offense	Location	Beat	Category
Asian	3/4/19	1107	THREATS-KILL	7 AV S / S JACKSON ST	К3	Bias Incident
White	1/13/19	1043	BIAS INCIDENT	917 E YESLER WY	К3	Bias Incident
White, Black	4/25/19	2018	DISTURBANCE-OTH	609 YESLER WY	К3	Bias Incident
Black	5/16/19	1514	RCW - 9A.36.080 MALICIOUS HARASSMENT	318 2 AV ET S SEATTLE, WA 98104	К3	Bias Incident
Black	3/24/19	1959	DISTURBANCE-OTH	1400 S LANE ST	К3	Bias Incident
Black	6/15/19	18:13	Disturbance-Other	420 4TH AVE SEATTLE, WA 98104 UNITED STATES	К3	Bias Incident
Gay	6/25/19	21:25	Disturbance-Other	423 MAYNARD AVE S SEATTLE, WA 98104 UNITED STATES	К3	Bias Incident
Gay, Black, Female	3/31/19	610	THREATS-OTHER	600 4 AV	K1	Crime with Bias Elements
Black	5/19/19	911	RCW - 9A.36.080 MALICIOUS HARASSMENT	607 3RD AVE SEATTLE, WA 98104 UNITED STATES	K1	Crime with Bias Elements
Black	1/26/19	1142	ASSLT-NONAGG	515 3 AV	K2	Crime with Bias Elements
White	1/14/19	521	ROBBERY-STREET-WEAPON	425 3 AV	K2	Crime with Bias Elements
Hispanic /Latino	5/26/19	2210	SMC - 12A.06.040 HARASSMENT	207 1ST AVE S SEATTLE, WA 98104 UNITED STATES	K2	Crime with Bias Elements
Black	4/28/19	1504	THREATS-KILL	1021 OCCIDENTAL AV S	K2	Crime with Bias Elements
Black	2/10/19	1702	ASSLT-NONAGG	700 3 AV	K1	Crime with Bias Elements
Age	5/24/19	2033	SMC - 12A.06.010(A ASSAULT	317 MARION ST SEATTLE, WA 98104 UNITED STATES	K1	Crime with Bias Elements
Black	4/24/19	2037	HARASSMENT	517 3 AV	K2	Crime with Bias Elements
Black	5/22/19	2122	RCW - 9A.56.200 ROBBERY 1	627 1 AV SEATTLE, WA 98104 UNITED STATES	K1	Crime with Bias Elements
Gay	5/12/19	2320	RCW - 9A.46.020.2A HARASSMENT	600 4TH AVE SEATTLE, WA 98104 UNITED STATES	K1	Crime with Bias Elements
Hispanic /Latino	5/11/19	2330	SMC - 12A.06.040 HARASSMENT	500 S KING ST SEATTLE, WA 98104 UNITED STATES	К3	Crime with Bias Elements
Gay, Black	6/5/19	12:33	Disturbance-Other	420 4TH AVE SEATTLE, WA 98104 UNITED STATES	К3	Crime with Bias Elements
Other Race/Ethnicity/Ancestry	6/23/19	8:30	SMC - 12A.06.010(A) ASSAULT - NONAGG	500 5TH AVE SEATTLE, WA 98104 UNITED STATES	K1	Crime with Bias Elements
//Lesbian, Gender Non-Conform	4/19/19	1003	ASSLT-NONAGG	77 S WASHINGTON ST	K2	Malicious Harassment
Gay	5/20/19	1954	RCW - 9A.36.080 MALICIOUS HARASSMENT	77 S WASHINGTON ST SEATTLE, WA 98104 UNITED STATES	K2	Malicious Harassment
Black	6/19/19	23:25	SMC - 12A.06.010(A) ASSAULT - NONAGG	6 AV & MADISON ST SEATTLE, WA 98104 UNITED STATES	K1	Malicious Harassment
Homeless	5/22/19	1759	RCW - 9A.36.080 MALICIOUS HARASSMENT	609 YESLER WAY SEATTLE, WA 98104 UNITED STATES	К3	Malicious Harassment

Mary Sector represents 27% of the total crimes and 19% of the non-criminal bias incidents in the West Precinct.



Queen Sector represents 7% of the total crimes and 10% of the non-criminal bias incidents in the West Precinct.

Bias	Date	Time	Offense	Location	Beat	Category
Black	4/16/19	1000	BIAS INCIDENT	WARREN AV N / MERCER ST	Q3	Bias Incident
Other Race/Ethnicity/Ancestry	4/26/19	1429	BIAS INCIDENT	620 DENNY WY	Q3	Bias Incident
Black	5/15/19	2220	RCW - 9A.36.080 MALICIOUS HARASSMENT	101 TAYLOR AVE N SEATTLE, WA 98109 UNITED STATES	Q3	Crime with Bias Elements
Black	6/19/19	8:36	SMC - 12A.06.010(A ASSAULT	1200 W LEE ST SEATTLE, WA 98119 UNITED STATES	Q2	Crime with Bias Elements
Arab	5/8/19	1246	SMC - 12A.06.040 HARASSMENT	362 DENNY WAY SEATTLE, WA 98109 UNITED STATES	Q3	Malicious Harassment

Form 1.11 Rev. 2/07 Page 6 of 13

Subject: Bias Crime and Bias Incidents Synopsis - (1st Half 2019 dates 01/01/19-06/30/19)

South Precinct

Sector	Beat	Malicious	Crime w/Bias	Bias
		Harassment	Elements	Incident
Robert	R 1	1	0	2
	R2	6	4	3
	R3	0	0	3
Sam	S1	0	3	2
	S2	1	2	0
	S3	1	1	2
Ocean	01	0	0	1
	02	0	0	0
	03	0	1	0
Totals		9	11	13

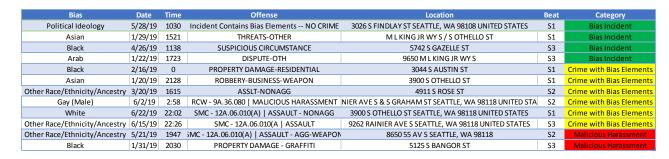
Robert Sector represents 55% of the total crimes and 61% non-criminal bias incidents in the South Precinct.

Bias	Date	Time	Offense	Location	Beat	Category
Islamic (Muslim)	5/13/19	8	Disturbance-Other	5945 39TH AVE S SEATTLE, WA 98118 UNITED STATES	R3	Bias Incident
Jewish	3/8/19	449	THREATS-KILL	6500 52 AV S	R3	Bias Incident
Black	5/20/19	1253	Suspicious Circumstance	3820 RAINIER AVE S SEATTLE, WA 98118 UNITED STATES	R2	Bias Incident
Gay/Lesbian	3/2/19	1432	HARASSMENT	3000 S ALASKA ST	R2	Bias Incident
Transgender	6/23/19	17:47	Disturbance-Other	3121 RAINIER AVE S SEATTLE, WA 98144 UNITED STATES	R2	Bias Incident
Transgender	4/21/19	1800	THREATS-KILL	6550 HOLLY TR S	R3	Bias Incident
Black	2/17/19	2116	BIAS INCIDENT	2701 BEACON AV S	R1	Bias Incident
Political Ideology	6/10/19	9:40	RCW - 9A.36.080 MALICIOUS HARASSMENT	1756 S SPOKANE ST SEATTLE, WA 98144	R1	Bias Incident
Black	4/20/19	1853	ASSLT-AGG-BODYFORCE	3501 RAINIER AV S	R2	Crime with Bias Elements
Black	1/10/19	2120	THREATS-OTHER	3501 RAINIER AV S	R2	Crime with Bias Elements
Gay/Lesbian	1/11/19	2316	ASSLT-AGG-WEAPON	1502 25 AV S	R2	Crime with Bias Elements
White	6/26/19	9:35	RCW - 9A.36.080 MALICIOUS HARASSMENT	3013 S MT BAKER BLVD SEATTLE, WA 98144 UNITED STATES	R2	Crime with Bias Elements
Gay/Lesbian	2/18/19	514	ASSLT-NONAGG	3501 RAINIER AV S	R2	Malicious Harassment
Black	5/13/19	830	RCW - 9A.36.080 MALICIOUS HARASSMENT	3501 RAINIER AVE S SEATTLE, WA 98144 UNITED STATES	R2	Malicious Harassment
Transgender	4/7/19	1839	ASSLT-AGG-WEAPON	3501 RAINIER AV S	R2	Malicious Harassment
Black	1/6/19	1909	THREATS-OTHER	3501 RAINIER AV S	R2	Malicious Harassment
Transgender	6/1/19	14:20	RCW - 9A.36.080 MALICIOUS HARASSMENT	IER AVE S & S MT BAKER BLVD SEATTLE, WA 98144 UNITED ST	R2	Malicious Harassment
White	5/7/19	1531	RCW - 9A.46.020.2A HARASSMENT	2424 BEACON AVE S SEATTLE, WA 98144 UNITED STATES	R1	Malicious Harassment
Islamic (Muslim)	6/7/19	7:39	NIBRS Offense – Data Center Use Only	3642 33RD AVE S SEATTLE, WA 98144 UNITED STATES	R2	Malicious Harassment

Form 1.11 Rev. 2/07 Page 7 of 13

Subject: Bias Crime and Bias Incidents Synopsis - (1st Half 2019 dates 01/01/19-06/30/19)

Sam Sector represents 40% of the crimes and 31% of the non-criminal bias incidents in the South Precinct.



Ocean Sector represents 5% of the total crimes and 8% of the non-criminal bias incidents in the South Precinct.

Bias	Date	Time	Offense	Location	Beat	Category
Black	2/24/19	1714	BIAS INCIDENT	1501 1 AV S	01	Bias Incident
Other Race/Ethnicity/Ancestry	2/12/19	2336	ROBBERY-BUSINESS-BODYFORCE	600 S MICHIGAN ST	03	Crime with Bias Elements

Form 1.11 Rev. 2/07 Page 8 of 13

Subject: Bias Crime and Bias Incidents Synopsis - (1st Half 2019 dates 01/01/19-06/30/19)

East Precinct

Sector	Beat	Malicious Harassment	Crime w/Bias Elements	Bias Incident
Edward	E1	2	3	3
	E2	6	13	4
	Е3	1	4	3
Charlie	C1	2	6	1
	C2	0	1	2
	С3	0	2	2
George	G1	4	4	0
	G2	1	2	1
	G3	0	1	1
Totals		16	36	17

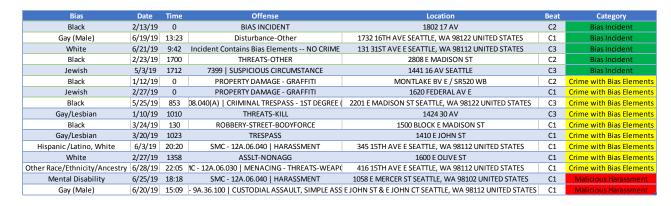
Edward Sector represents **56%** of the total crimes and **59%** of the non-criminal bias incidents in the East Precinct.

Bias	Date	Time	Offense	Location	Beat	Category
Black	2/16/19	226	DISTURBANCE-OTH	E SPRING ST / 12 AV	E2	Bias Incident
White	5/21/19	1244	SMC 12A.06.115 MALICIOUS HARASSMENT	200 SUMMIT AVE E SEATTLE, WA 98102 UNITED STATES	E1	Bias Incident
White	1/3/19	1229	DISTURBANCE-OTH	1102 8 AV	E3	Bias Incident
Asian	5/13/19	2244	Disturbance-Other	1815 BELLEVUE AVE SEATTLE, WA 98122 UNITED STATES	E1	Bias Incident
Gay	5/18/19	1634	SMC - 12A.06.040 HARASSMENT	100 MELROSE AVE E SEATTLE, WA 98102 UNITED STATES	E1	Bias Incident
Gay/Lesbian	2/10/19	1200	BIAS INCIDENT	1701 BROADWAY	E2	Bias Incident
Islamic (Muslim)	2/18/19	1504	HARASSMENT	1100 9 AV	E3	Bias Incident
Black, Female	4/15/19	2245	BIAS INCIDENT	815 E PINE ST	E2	Bias Incident
Black	6/5/19	12:28	Incident Contains Bias Elements NO CRIME	900 UNIVERSITY ST SEATTLE, WA 98101 UNITED STATES	E3	Bias Incident
Political Ideology	6/9/19	13:06	SMC - 12A.06.030 MENACING - THREATS-KILL	BROADWAY & E PINE ST SEATTLE, WA 98122 UNITED STATES	E2	Bias Incident
Black	5/28/19	107	RCW - 9A.46.020.2A HARASSMENT	903 UNION ST SEATTLE, WA 98101 UNITED STATES	E3	Crime with Bias Elements
Other Race/Ethnicity/Ancestry	5/8/19	123	RCW - 9A.36.041 ASSAULT - ASSAULT 4	E DENNY WAY SEATTLE, WA 98102 UNITED STATES	E2	Crime with Bias Elements
Gay/Lesbian	3/28/19	148	HARASSMENT	922 E PIKE ST	E2	Crime with Bias Elements
Black	3/15/19	230	DISTURBANCE-OTH	1424 BROADWAY	E2	Crime with Bias Elements
Black	1/30/19	550	HARASSMENT	925 SENECA ST	E3	Crime with Bias Elements
Gay	1/4/19	251	ASSLT-NONAGG	SUMMIT AV / E OLIVE ST	E1	Crime with Bias Elements
Gay/Lesbian	2/17/19	1345	THREATS-OTHER	BROADWAY AREA	E2	Crime with Bias Elements
Asian, White	5/17/19	1153	Warrant Misdemeanor	1701 BROADWAY SEATTLE, WA 98122	E2	Crime with Bias Elements
Gay	3/5/19	1553	THREATS-OTHER	1825 HARVARD AV	E2	Crime with Bias Elements
Black, Transgender	5/8/19	1709	08.040(A) CRIMINAL TRESPASS - 1ST DEGREE (417 BROADWAY E SEATTLE, WA 98102 UNITED STATES	E1	Crime with Bias Elements
Gay (Male)	6/16/19	17:40	SMC 12A.06.115 MALICIOUS HARASSMENT	1525 E OLIVE WAY SEATTLE, WA 98122 UNITED STATES	E1	Crime with Bias Elements
Other Race/Ethnicity/Ancestry	4/24/19	1924	MALICIOUS HARASSMENT	1519 12 AV	E2	Crime with Bias Elements
Gay	4/17/19	2121	ASSLT-NONAGG	12 AV / E PIKE ST	E2	Crime with Bias Elements
Jewish, Gay	3/21/19	2200	PROPERTY DAMAGE - GRAFFITI	1520 10 AV	E2	Crime with Bias Elements
Black	1/25/19	2336	ASSLT-AGG-DV-BODYFORCE	950 E MADISON ST	E2	Crime with Bias Elements
Black	6/2/19	23:03	Disturbance-Other	1500 BROADWAY SEATTLE, WA 98122 UNITED STATES	E2	Crime with Bias Elements
Lesbian (Female), Female	6/13/19	14:14	SMC - 12A.06.010(A ASSAULT	903 UNION ST SEATTLE, WA 98101 UNITED STATES	E3	Crime with Bias Elements
Gay (Male)	6/13/19	22:06	SMC - 12A.06.010(A ASSAULT	1005 E PIKE ST SEATTLE, WA 98122 UNITED STATES	E2	Crime with Bias Elements
Gay (Male)	6/18/19	21:36	RCW - 9A.36.080 MALICIOUS HARASSMENT	1431 MINOR AVE SEATTLE, WA 98101 UNITED STATES	E3	Crime with Bias Elements
Female	6/23/19	1:02	020 PROPERTY DESTRUCTION (3RD DEGREE) -	1535 11TH AVE SEATTLE, WA 98122 UNITED STATES	E2	Crime with Bias Elements
Gay, Black	3/31/19	23	ASSLT-NONAGG	BROADWAY / E PINE ST	E2	Malicious Harassment
Black	2/15/19	1703	ASSLT-AGG-WEAPON	BOREN AV / CHERRY ST	E3	Malicious Harassment
Asian	1/11/19	1124	ASSLT-NONAGG	1401 BROADWAY	E2	Malicious Harassment
Transgender	2/22/19	1030	ASSLT-AGG-WEAPON	235 BROADWAY E	E1	Malicious Harassment
Hispanic/Latino	3/21/19	1500	ASSLT-NONAGG	803 E DENNY WY	E2	Malicious Harassment
Asian	3/4/19	1500	ASSLT-NONAGG	1701 BROADWAY	E2	Malicious Harassment
Gay	2/13/19	2000	PROPERTY DAMAGE - GRAFFITI	1001 E JOHN ST	E1	Malicious Harassment
White	5/15/19	1045	RCW - 9A.36.080 MALICIOUS HARASSMENT E	BROADWAY & E PINE ST SEATTLE, WA 98122 UNITED STATES	E2	Malicious Harassment
White	4/29/19	1830	ASSLT-NONAGG	1500 BROADWAY	E2	Malicious Harassment

Form 1.11 Rev. 2/07 Page 9 of 13

Subject: Bias Crime and Bias Incidents Synopsis - (1st Half 2019 dates 01/01/19-06/30/19)

Charlie Sector represents 21% of the total crimes and 29% of the non-criminal bias incidents in the East Precinct.



George Sector represents 23% of the total crimes and 12% of the non-criminal bias incidents in the East Precinct.

Bias	Date	Time	Offense	Location	Beat	Category
Transgender	5/30/19	322	Disturbance-Noise	2916 S DEARBORN ST SEATTLE, WA 98144 UNITED STATES	G3	Bias Incident
Gay/Lesbian	1/9/19	330	TRESPASS	410 9 AV	G1	Crime with Bias Elements
White	3/27/19	934	ASSLT-NONAGG	23 AV S / S JACKSON ST	G2	Crime with Bias Elements
Other Race/Ethnicity/Ancestry	4/26/19	1317	PROPERTY DAMAGE-NON RESIDENTIA	1917 S JACKSON ST	G3	Crime with Bias Elements
Gay/Lesbian	3/16/19	1430	ASSLT-NONAGG	1800 S JACKSON ST	G2	Crime with Bias Elements
Black	1/1/19	1448	COLLISION - VEHICULAR ASSAULT	E JEFFERSON ST / 21 AV	G2	Malicious Harassment
Black	4/5/19	2250	ASSLT-AGG-BODYFORCE	1102 E SPRUCE ST	G1	Crime with Bias Elements
Native American	4/30/19	1639	DISTURBANCE-OTH	308 14 AV S	G2	Bias Incident
Jewish	6/1/19	11:26	12A.08.020(A)(2) PROP DESTRUCTION/GRA	151 12TH AVE SEATTLE, WA 98122 UNITED STATES	G1	Crime with Bias Elements
Physical Disability	2/26/19	2052	ROBBERY-STREET-BODYFORCE	9 AV / JEFFERSON ST	G1	Crime with Bias Elements
Islamic (Muslim)	4/3/19	1000	MALICIOUS HARASSMENT	325 9 AV	G1	Malicious Harassment
Gay	3/14/19	1806	ASSLT-NONAGG	325 9 AV	G1	Malicious Harassment
Gay/Lesbian	2/25/19	2014	THREATS-OTHER	325 9 AV	G1	Malicious Harassment
Gay (Male)	6/20/19	20:25	RCW - 9A.36.080 MALICIOUS HARASSMENT	1102 E SPRUCE ST SEATTLE, WA 98122 UNITED STATES	G1	Malicious Harassment

Form 1.11 Rev. 2/07 Page 10 of 13

Subject: Bias Crime and Bias Incidents Synopsis - (1st Half 2019 dates 01/01/19-06/30/19)

North Precinct

Sector	Beat	Malicious	Crime w/Bias	Bias
		Harassment	Elements	Incident
Nora	N1	1	2	0
	N2	1	2	1
	N3	0	0	2
Boy	B1	1	2	1
-	B2	1	1	0
	В3	2	1	0
Lincoln	L1	0	4	0
	L2	1	0	0
	L3	1	0	1
Union	U1	1	0	2
	U2	0	2	2
	U3	0	0	1
John	J1	0	0	1
	J2	0	0	3
	J3	2	0	1
Totals		11	14	15

Nora Sector represents 24% of the total crimes and 20% of the non-criminal bias incidents in the North Precinct.



Boy Sector represents 32% of the total crimes and 7% of the non-criminal bias incidents in the North Precinct.

Bias	Date	Time	Offense	Location	Beat	Category
Black	5/19/19	1700		2200 NW MARKET ST SEATTLE, WA 98107 UNITED STATES	B1	Bias Incident
Black	1/5/19	829	ASSLT-NONAGG	1423 NW MARKET ST	B1	Crime with Bias Elements
Black	4/15/19	1230	ASSLT-AGG-WEAPON	600 BLOCK N 34 ST	B2	Crime with Bias Elements
Black	4/2/19	1949	ASSLT-NONAGG	400 NE 45 ST	В3	Crime with Bias Elements
Black	4/1/19	2028	ASSLT-NONAGG	1423 NW MARKET ST	B1	Crime with Bias Elements
Other Race/Ethnicity/Ancestry	1/6/19	1001	ASSLT-AGG-WEAPON	NE 45 ST / 4 AV NE	В3	Malicious Harassment
Homeless	3/24/19	1350	DISTURBANCE-OTH	NE 56 ST / 5 AV NE	В3	Malicious Harassment
Asian	2/17/19	218	ASSLT-NONAGG	EVANSTON AV N / FREMONT PL N	B2	Malicious Harassment
White, Female	6/30/19	15:48	SMC 12A.06.115 MALICIOUS HARASSMENT	AV NW & NW MARKET ST SEATTLE, WA 98107 UNITED STATI	B1	Malicious Harassment

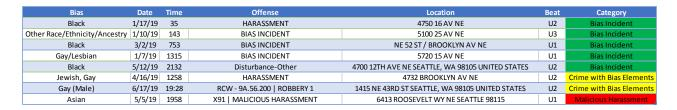
Form 1.11 Rev. 2/07 Page 11 of 13

Subject: Bias Crime and Bias Incidents Synopsis - (1st Half 2019 dates 01/01/19-06/30/19)

Lincoln Sector represents 24% of the total crimes and 7% of the non-criminal bias incidents in the North Precinct.

Bias	Date	Time	Offense	Location	Beat	Category
Black	4/12/19	1619	DISTURBANCE-OTH	12536 33 AV NE	L3	Bias Incident
Hispanic/Latino	1/3/19	30	HARASSMENT	3021 NE 140 ST	L1	Crime with Bias Elements
Transgender	3/24/19	1533	BURGLARY-NOFORCE-NONRES	11100 ROOSEVELT WY NE	L1	Crime with Bias Elements
Lesbian	3/15/19	1655	ASSLT-NONAGG	NE 130 ST / 28 AV NE	L1	Crime with Bias Elements
Other Race/Ethnicity/Ancestry	1/18/19	1700	PROPERTY DAMAGE-NON RESIDENTIA	14021 15 AV NE	L1	Crime with Bias Elements
Homeless	3/17/19	1731	ASSLT-AGG-WEAPON	33 AV NE / NE 125 ST	L3	Malicious Harassment
Transgender	6/20/19	11:56	RCW - 9A.36.080 MALICIOUS HARASSMENT	11032 8TH AVE NE SEATTLE, WA 98125 UNITED STATES	L2	Malicious Harassment

Union Sector represents 12% of the total crimes and 33% of the non-criminal bias incidents in the North Precinct.



John Sector represents 8% of the total crimes and 33% of the non-criminal bias incidents in the North Precinct.

Bias	Date	Time	Offense	Location	Beat	Category
Hispanic Or Latino	5/14/19	1417	RCW - 9A.46.020.2A HARASSMENT	9201 15TH AVE NW SEATTLE, WA 98117 UNITED STATES	J1	Bias Incident
Hispanic/Latino	1/29/19	1413	BIAS INCIDENT	2134 N 64 ST	J3	Bias Incident
Physical Disability	3/17/19	730	BIAS INCIDENT	323 NW 85 ST	J2	Bias Incident
Gay/Lesbian	6/8/19	17:37	Disturbance-Other	7514 11TH AVE NW SEATTLE, WA 98117 UNITED STATES	J2	Bias Incident
Hispanic /Latino	6/9/19	13:13	Disturbance-Other	1806 NW 70TH ST SEATTLE, WA 98117 UNITED STATES	J2	Bias Incident
Jewish	2/15/19	900	PROPERTY DAMAGE - GRAFFITI	2110 N 60 ST	13	Malicious Harassment
Other Race/Ethnicity/Ancestry	3/23/19	1844	ASSLT-AGG-WEAPON	8500 BLOCK OF AURORA AV N	J3	Malicious Harassment

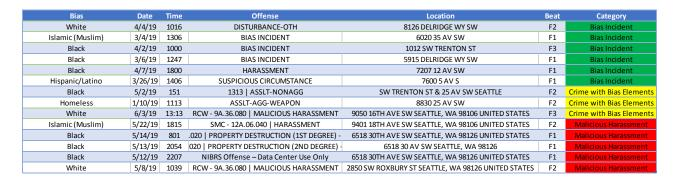
Form 1.11 Rev. 2/07 Page 12 of 13

Subject: Bias Crime and Bias Incidents Synopsis - (1st Half 2019 dates 01/01/19-06/30/19)

Southwest Precinct

Sector	Beat	Malicious	Crime w/Bias	Bias
		Harassment	Elements	Incident
Frank	F1	3	0	4
	F2	2	2	1
	F3	0	1	1
William	W1	0	0	1
	W2	0	1	4
	W3	0	1	1
Totals		5	5	12

Frank Sector represents 80% of the total crimes and 50% of the bias incidents in the Southwest Precinct.



William Sector 20% of the total crimes and 50% of the bias incidents in the Southwest Precinct.

Bias	Date	Time	Offense	Location	Beat	Category
Gay	5/11/19	105	Incident Contains Bias Elements NO CRIME	721 CALIFORNIA AVE SW SEATTLE, WA 98116 UNITED STATE:	W2	Bias Incident
Mental Disability	4/2/19	1833	DISPUTE-LANDLORD/TENANT	6538 34 AV SW	W3	Bias Incident
Political Ideology	1/5/19	847	MALICIOUS HARASSMENT	4102 38 AV SW	W2	Bias Incident
Homeless	5/8/19	2249	Incident Contains Bias Elements NO CRIME	2768 ALKI AVE SW SEATTLE, WA 98116 UNITED STATES	W1	Bias Incident
Hispanic/Latino	2/22/19	2125	DISTURBANCE-OTH	5600 BLOCK 35 AV SW	W2	Bias Incident
Other Race/Ethnicity/Ancestry	6/27/19	18:59	Disturbance-Other	3268 SW AVALON WAY SEATTLE, WA 98126 UNITED STATES	W2	Bias Incident
Black	3/8/19	1355	TRESPASS	4700 CALIFORNIA AV SW	W2	Crime with Bias Elements
Hispanic /Latino	6/27/19	18:46	SMC - 12A.06.040 HARASSMENT	6343 35TH AVE SW SEATTLE, WA 98126 UNITED STATES	W3	Crime with Bias Elements

Form 1.11 Rev. 2/07 Page 13 of 13