# Site Overview



October 2024

space?

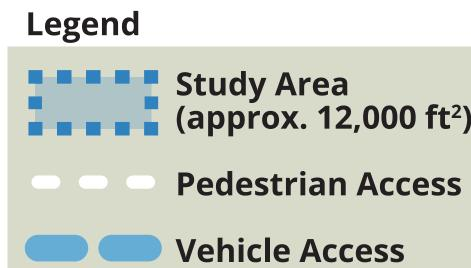
What kind of human-focused features would you prefer?

Seating

**Drinking Fountain** 

**Weather Protection** 

Mornin





### Where would you prefer to access the site? Use a sticker!

### Do you prefer to have small/shy dog areas or one large open

### Small/Shy Dog Area

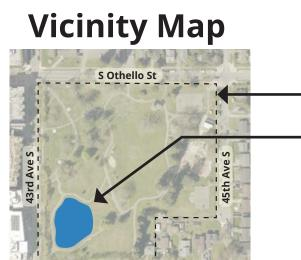
### **One Large Open Space**

### What time of day would you use this park?

ng	Afternoon	Evening

Study Area (approx. 12,000 ft<sup>2</sup>)

**Vehicle Access** 



S Webster S

**Othello Playground** Study Area

## Othello Playground Off-Leash Area

Seattle Parks & Recreation

# What might it look like?

### **Off-Leash Area**



Fence / Gates








October 2024



## **Agility Training**







### **Human Accommodation**













# Othello Playground Off-Leash Area









### **Dog Water Stations**

### **Bioretention Swale**



### **Art Integration**



