# **SMITH TOWER**

**BUILDING REVITALIZATION PROJECT** 





First opened on July 14, 1914

One of the oldest skyscrapers in Seattle

L.C. Smith, from New York made plans for the tower in 1909, and his son later finished it. Permit issue on Feb. 24, 1911

The tower stands 567 ft tall, 42 story (22 story base plus 20 story tower. At the time the Smith tower was one of the country's tallest buildings outside of New York. It remained so for half a century.

Nearly 5,000 tons of steel were required to build the tower's frame.

On its opening day, it drew 4,200 visitors to its 35th-floor observatory. The cost was 25 cents a ride.

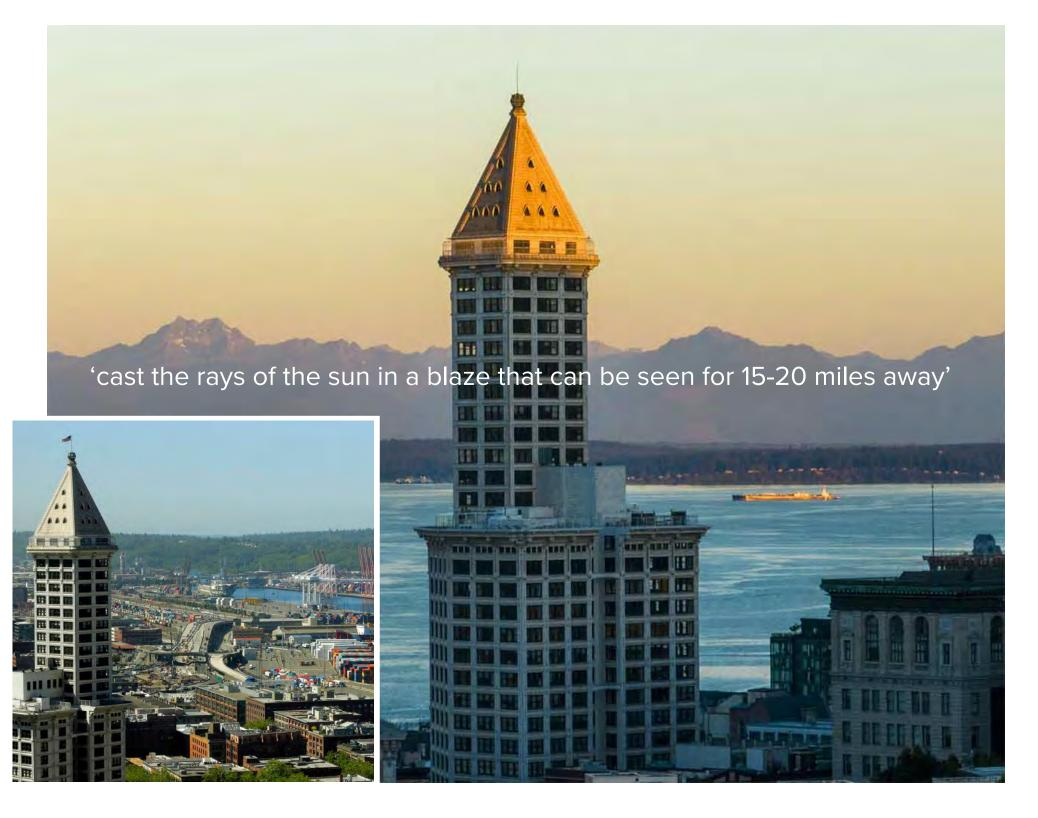


**SMITH TOWER HISTORY & INFO** 



## **CAFFE VITA @ SMITH TOWER**





Originally there were 540 offices, six retail stores, two telegraph offices, and a public telephone station in the building.

Ivar Haglund of Ivar's restaurant fame once owned the tower. He bought the tower for \$1.8 million in 1976.

Smith Tower is an example of neoclassical architecture. Its outer skin is granite on the first and second floors, and terracotta on the rest.

The building was one of the last on the West Coast to employ elevator operators. The elevators, which have brass surfaces, are manufactured and provided by Otis Elevator Company.


The building is crowned by an 8-foot-wide (2.4 m) glass dome illuminated by blue light, except during December when it is changed to green.

**SMITH TOWER HISTORY & INFO** 



## **CAFFE VITA @ SMITH TOWER**







SMITH TOWER INTERIOR



# **CAFFE VITA @ SMITH TOWER**

ACC

DRAWN:
CORY S
10.10.24
17262 CAFFE VITA - SMITH TOWER
CHECKED:
DATE DRAWING TITLE
SMITH TOWER INTERIOR

BRAND-01

PAGE 4









SMITH TOWER EXTERIOR



# **CAFFE VITA @ SMITH TOWER**

10.10.24 17262 CAFFE VITA - SMITH TOWER CORY S RAWING TITLE SMITH TOWER EXTERIOR





# **CAFFE VITA**





**CLIENT BRAND ASSETS** 



# **CAFFE VITA @ SMITH TOWER**



| DRAWN:   | DATE     | JOB NO.                        |      |
|----------|----------|--------------------------------|------|
| CORY S   | 10.10.24 | 17262 CAFFE VITA - SMITH TOV   | VER  |
| CHECKED: | DATE     | DRAWING TITLE COMPANY BRANDING |      |
|          |          | DRAWING NO.                    | VER. |

BRAND-01









CAFFE VITA BRAND IMAGE



# **CAFFE VITA @ SMITH TOWER**

10.10.24 17262 CAFFE VITA - SMITH TOWER CORY S RAWING TITLE COMPANY BRANDING



BRAND-01











CAFFE VITA EXISTING SIGNAGE



# **CAFFE VITA @ SMITH TOWER**





DATE 10.10.24 17262 CAFFE VITA - SMITH TOWER CORY S RAWING TITLE COMPANY BRANDING









SCALE 45' = 1"



SMITH TOWER VICINITY MAP



# **CAFFE VITA @ SMITH TOWER**



| DRAWN:   | DATE     | JOB NO.                      |      |
|----------|----------|------------------------------|------|
| CORY S   | 10.10.24 | 17262 CAFFE VITA - SMITH TOV | VER  |
| CHECKED: | DATE     | DRAWING TITLE SITE MAP       |      |
|          |          | DRAWING NO. SITE-01          | VER. |



**BUILDING FULL ELEVATION** 

WEST ELEVATION SCALE: NTS



## **CAFFE VITA @ SMITH TOWER**



|    | CORY S   |  |
|----|----------|--|
|    | CHECKED: |  |
| 8. |          |  |


02.24.25 17262 CAFFE VITA - SMITH TOWER RAWING TITLE
FULL ELEVATION

(F)





VER. 1.1



SOUTH ELEVATION - 2ND AVE. SCALE: 1/8" = 1'

#### **EXISTING BUILDING ELEVATION**



## **CAFFE VITA @ SMITH TOWER**



|     | DRAWN:<br>CORY S |
|-----|------------------|
|     | CHECKED:         |
| BB. | I                |

| 1 | DRAWN:<br>CORY S | DATE<br>10.10.24 | JOB NO.<br>17262 CAFFE VITA - SMITH TOV | VER         |
|---|------------------|------------------|---|-------------|
|   | CHECKED:         | DATE             | DRAWING TITLE ELEVATION                 |             |
|   | KA (li           | ) 45             | DRAWING NO.<br>ELEV-01                  | VER.<br>1.1 |

PAGE 12



2ND AVE & YESLER CORNER ELEVATION SCALE: 1/8" = 1'

**EXISTING BUILDING ELEVATION** 



# **CAFFE VITA @ SMITH TOWER**

The design depicted herein is the sole property of Western Neon Inc., and may not be reproduced in whole or in part without prior written consent. Actual color, letter sizes and graphic layout may vary slightly due to the properties of materials. Colors may vary depending on media substrate. This sign is intended to be installed in accordance with Article 600 of the National Electrical Code and/or other applicable local codes. This includes proper grounding and bonding of the sign. The location of the disconnect switch after installation shall comply with Article 600.6 (A) (1) of the National Electric Code.



| 1 | DRAWN:<br>CORY S | DATE<br>10.10.24 | JOB NO.<br>17262 CAFFE VITA - SMITH TOV | VER |
|---|------------------|------------------|---|-----|
|   | CHECKED:         | DATE             | DRAWING TITLE ELEVATION                 |     |
|   |                  |                  | DRAWING NO.                             | VER |



SOUTH ELEVATION - YESLER WY SCALE: 1/8" = 1'

**EXISTING BUILDING ELEVATION** 



## **CAFFE VITA @ SMITH TOWER**



CORY S


DATE 01.27.25 17262 CAFFE VITA - SMITH TOWER RAWING TITLE ELEVATION ELEV-01

PAGE 14

EXISTING HOLES FILLED WITH EPOXY.

DESIGN ELEMENTS ARE TO ATTACH & WIRE THRU THESE LOCATIONS AT GREATEST EXTENT POSSIBLE.

ANY NEW HOLES WILL BE COVERED BY LIGHTING DISPLAY



EXAMPLE OF EXISTING HOLES IN GRANITE - OVER ENTRY



# **CAFFE VITA @ SMITH TOWER**



| HECKED: | DATE | DRAWING TITLE ELEVATION |      |
|---------|------|-------------------------|------|
|         |      | DRAWING NO.             | VER. |

PAGE 15

LOCATION OF SIGN MOUNTING PLATE

EXISTING HOLES FILLED WITH EPOXY. SIGNS ARE TO ATTACH & WIRE THRU THESE LOCATIONS AT GREATEST EXTENT POSSIBLE. ANY NEW HOLES WILL BE COVERED BY SIGN MOUNTING PLATE



EXAMPLE OF EXISTING HOLES IN GRANITE ON CORNER



# **CAFFE VITA @ SMITH TOWER**



| CHECKED:         |    |
|------------------|----|
| DRAWN:<br>CORY S | 02 |

17262 CAFFE VITA - SMITH TOWER 2.19.25 RAWING TITLE
ELEVATION



ELEV-01 PAGE 16

# REVITALIZATION PROPOSAL

# SMITH TOWER REVITALIZATION PROJECT GOALS

WE PROPOSE A MULTIFACETED APPROACH. FIRST, WE AIM TO ELEVATE THE ARCHITECTURAL GRANDEUR OF THIS HISTORIC SEATTLE LANDMARK AT GROUND LEVEL BY INCORPORATING ILLUMINATED DECORATIVE ELE-MENTS THAT ARE INSPIRED BY THE EXISTING ORNAMENTAL PATTERNS OF THE BUILDING WHILE PROTECTING THE HISTORICAL ELEMENTS AND UTILIZING EXISTING PENETRATIONS AND MORTAR JOINTS FOR INSTALLA-TION. THIS WILL DRAW ATTENTION TO ITS RICH ARCHITECTURAL HERITAGE, INVITING PASSERSBY TO ENGAGE WITH ITS BEAUTY.


SECONDLY. WE SEEK TO IMPROVE SAFETY IN THE VICINITY BY INTEGRATING ADDITIONAL LIGHTING THAT LENDS AN UPSCALE AMBIANCE TO THE AREA. THE CURRENT ENVIRONMENT WOULD BENEFIT FROM MINIMAL AMBIENT LIGHTING. BY IMPLEMENTING WARM AMBIENT LIGHTING ON THE FAÇADE, WE CAN ENHANCE VISI-BILITY, CREATING A SAFER AND MORE WELCOMING ATMOSPHERE FOR BOTH RESIDENTS AND VISITORS.

LASTLY, OUR VISION INCLUDES REVITALIZING SMITH TOWER AND THE SURROUNDING NEIGHBORHOOD. BY ENHANCING THE FACADE WITH NEW ILLUMINATED DECORATIVE FEATURES, WE AIM TO BREATHE NEW LIFE AND VITALITY INTO THE SMITH TOWER, ENCOURAGING FURTHER IMPROVEMENTS AND FOSTERING THE REVI-TALIZATION OF THIS HISTORIC PART OF SEATTLE.





VER. 1.1



**EXISTING VINYL HAS BEEN REMOVED** 

SOUTH ELEVATION - 2ND AVE. SCALE: 1/8" = 1'

DAYTIME VIEW/ LIT

OPTION

#### PROPOSED ARCHITECTURAL IMPROVEMENT



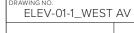
## **CAFFE VITA @ SMITH TOWER**




| CHECKED:         | I      |
|------------------|--------|
| DRAWN:<br>CORY S | 01.27. |

DATE 7.25 DATE 17262 CAFFE VITA - SMITH TOWER CONCEPT RENDERING





VER. 1.5



**SOUTH ELEVATION - YESLER WY** SCALE: 1/8" = 1'

DAYTIME VIEW / LIT



#### PROPOSED ARCHITECTURAL IMPROVEMENT



# **CAFFE VITA @ SMITH TOWER**



| CHECKED:         |  |
|------------------|--|
| DRAWN:<br>CORY S |  |

17262 CAFFE VITA - SMITH TOWER 01.27.25 RAWING TITLE
CONCEPT RENDERING





VER. 1.5



**EXISTING VINYL HAS BEEN REMOVED** 

SOUTH ELEVATION - 2ND AVE. SCALE: 1/8" = 1'

DAYTIME VIEW/ NON-LIT



#### PROPOSED ARCHITECTURAL IMPROVEMENT



## **CAFFE VITA @ SMITH TOWER**




| CHECKED:         |      |
|------------------|------|
| DRAWN:<br>CORY S | 01.2 |

DATE .27.25 17262 CAFFE VITA - SMITH TOWER CONCEPT RENDERING







**SOUTH ELEVATION - YESLER WY** SCALE: 1/8" = 1'

DAYTIME VIEW / NON-LIT



#### PROPOSED ARCHITECTURAL IMPROVEMENT



## **CAFFE VITA @ SMITH TOWER**




| CHECKED: |  |
|----------|--|
|          |  |

01.27.25 17262 CAFFE VITA - SMITH TOWER RAWING TITLE
CONCEPT RENDERING VER. 1.5

ELEV-01-1\_SOUTH B

PAGE 22

#### **EXISTING VINYL HAS BEEN REMOVED**



SOUTH ELEVATION - 2ND AVE. SCALE: 1/8" = 1'

NIGHTTIME VIEW/ LIT



#### PROPOSED ARCHITECTURAL IMPROVEMENT



## **CAFFE VITA @ SMITH TOWER**




DATE 01.27.25 CORY S

RAWING TITLE
CONCEPT RENDERING

17262 CAFFE VITA - SMITH TOWER

VER. 1.5



SOUTH ELEVATION - YESLER WY SCALE: 1/8" = 1'

NIGHTTIME VIEW/ LIT



#### PROPOSED ARCHITECTURAL IMPROVEMENT



# **CAFFE VITA @ SMITH TOWER**



| BB. |                  |
|-----|------------------|
| 7   | CHECKED:         |
|     | DRAWN:<br>CORY S |

DATE JOB NO.

O1.27.25 17262 CAFFE VITA - SMITH TOWER

CHECKED: DATE DRAWING TITLE

CONCEPT RENDERING

DRAWING NO.





RAWING NO.

ELEV-01-1\_SOUTH C 1

PAGE 24

VER. 1.5



SIMULATED NIGHT VIEW - CORNER ELEVATION SCALE: 3/8" = 1'



PROPOSED ARCHITECTURAL IMPROVEMENT



# **CAFFE VITA @ SMITH TOWER**



|    | DRAWN:<br>CORY S |
|----|------------------|
|    | CHECKED:         |
| 3. |                  |

01.27.25 17262 CAFFE VITA - SMITH TOWER RAWING TITLE
CONCEPT RENDERING







SIMULATED NIGHT VIEW - SOUTH ELEVATION SCALE: 3/8" = 1'



PROPOSED ARCHITECTURAL IMPROVEMENT



# **CAFFE VITA @ SMITH TOWER**




| CORY S   | DATE<br>01.27.25 | JOB NO.<br>17262 CAFFE VITA - SMITH TOWER |      |
|----------|------------------|---|------|
| CHECKED: | DATE             | DRAWING TITLE CONCEPT RENDERING           |      |
|          |                  | DRAWING NO.                               | VER. |





VER. 1.5 ELEV-01-1\_NIGHT PAGE 26



**EXISTING VINYL HAS BEEN REMOVED** 

SOUTH ELEVATION - 2ND AVE. SCALE: 1/8" = 1'

DAYTIME VIEW/ LIT

OPTION

#### PROPOSED ARCHITECTURAL IMPROVEMENT




## **CAFFE VITA @ SMITH TOWER**



DATE 01.27.25 17262 CAFFE VITA - SMITH TOWER CORY S CONCEPT RENDERING VER. 1.5 ELEV-01-2\_WEST AV

PAGE 27



**SOUTH ELEVATION - YESLER WY** SCALE: 1/8" = 1'

DAYTIME VIEW / LIT

OPTION 2

#### PROPOSED ARCHITECTURAL IMPROVEMENT



## **CAFFE VITA @ SMITH TOWER**




| 3.<br>ED | I                | (IL) |
|----------|------------------|------|
|          | CHECKED:         |      |
|          | DRAWN:<br>CORY S | (    |

01.27.25 17262 CAFFE VITA - SMITH TOWER RAWING TITLE
CONCEPT RENDERING

ELEV-01-2\_SOUTH A

VER. 1.5

PAGE 28



**EXISTING VINYL HAS BEEN REMOVED** 

SOUTH ELEVATION - 2ND AVE. SCALE: 1/8" = 1'

DAYTIME VIEW/ NON-LIT

OPTION

#### PROPOSED ARCHITECTURAL IMPROVEMENT




## **CAFFE VITA @ SMITH TOWER**



CORY S

DATE 01.27.25 17262 CAFFE VITA - SMITH TOWER CONCEPT RENDERING VER. 1.5 ELEV-01-2\_WEST B

PAGE 29



**SOUTH ELEVATION - YESLER WY** SCALE: 1/8" = 1'

DAYTIME VIEW / NON-LIT

OPTION 2

PROPOSED ARCHITECTURAL IMPROVEMENT



## **CAFFE VITA @ SMITH TOWER**



CORY S

DATE 01.27.25 17262 CAFFE VITA - SMITH TOWER CONCEPT RENDERING VER. 1.5

The design depicted herein is the sole property of Western Neon Inc., and may not be reproduced in whole or in part without prior written consent. Actual color, letter sizes and graphic layout may vary slightly





#### **EXISTING VINYL HAS BEEN REMOVED**



SOUTH ELEVATION - 2ND AVE. SCALE: 1/8" = 1'

NIGHTTIME VIEW/ LIT

OPTION

#### PROPOSED ARCHITECTURAL IMPROVEMENT




## **CAFFE VITA @ SMITH TOWER** The design depicted herein is the sole property of Western Neon Inc., and may not be reproduced in whole or in part without prior written consent. Actual color, letter sizes and graphic layout may vary slightly

DATE 01.27.25 17262 CAFFE VITA - SMITH TOWER CORY S RAWING TITLE
CONCEPT RENDERING





VER. 1.5



**SOUTH ELEVATION - YESLER WY** SCALE: 1/8" = 1'

NIGHTTIME VIEW/ LIT

OPTION 2

#### PROPOSED ARCHITECTURAL IMPROVEMENT



# **CAFFE VITA @ SMITH TOWER**



|    | DRAWN:<br>CORY S |
|----|------------------|
| Y  | CHECKED:         |
| B. |                  |

DATE 01.27.25 17262 CAFFE VITA - SMITH TOWER RAWING TITLE
CONCEPT RENDERING





VER. 1.5 ELEV-01-2\_SOUTH C PAGE 32



SIMULATED NIGHT VIEW - CORNER ELEVATION SCALE: 3/8" = 1'

OPTION

PROPOSED ARCHITECTURAL IMPROVEMENT



# **CAFFE VITA @ SMITH TOWER**



CORY S

DATE 01.27.25 17262 CAFFE VITA - SMITH TOWER

RAWING TITLE
CONCEPT RENDERING ELEV-01-2\_NIGHT

The design depicted herein is the sole property of Western Neon Inc., and may not be reproduced in whole or in part without prior written consent. Actual color, letter sizes and graphic layout may vary slightly due to the properties of materials. Colors may vary depending on media substrate. This sign is intended to be installed in accordance with Article 600 of the National Electrical Code and/or other applicable local codes. This includes proper grounding and bonding of the sign. The location of the disconnect switch after installation shall comply with Article 600.6 (A) (1) of the National Electric Code.

PAGE 33

VER. 1.5



SIMULATED NIGHT VIEW - SOUTH ELEVATION SCALE: 3/8" = 1'

OPTION 2

PROPOSED ARCHITECTURAL IMPROVEMENT



# **CAFFE VITA @ SMITH TOWER**




|    | CORY S   |  |
|----|----------|--|
|    | CHECKED: |  |
| 3. |          |  |

DATE 01.27.25 17262 CAFFE VITA - SMITH TOWER RAWING TITLE
CONCEPT RENDERING









**EXISTING VINYL HAS BEEN REMOVED** 

SOUTH ELEVATION - 2ND AVE. SCALE: 1/8" = 1'

DAYTIME VIEW/ LIT

OPTION 3

#### PROPOSED ARCHITECTURAL IMPROVEMENT



## **CAFFE VITA @ SMITH TOWER**




CORY S

DATE 01.27.25 17262 CAFFE VITA - SMITH TOWER CONCEPT RENDERING

ELEV-01-3\_WEST AV

VER. 1.5

PAGE 35



SOUTH ELEVATION - YESLER WY SCALE: 1/8" = 1'

DAYTIME VIEW / LIT

OPTION 3


#### PROPOSED ARCHITECTURAL IMPROVEMENT



## **CAFFE VITA @ SMITH TOWER**

lightly cable ACCREDITED BUSINESS

| DRAWN:<br>CORY S | DATE<br>01.27.25 | JOB NO.<br>17262 CAFFE VITA - SMITH TO\ | <sup>NO.</sup><br>17262 CAFFE VITA - SMITH TOWER |  |
|------------------|------------------|---|--|--|
| CHECKED:         | DATE             | DRAWING TITLE CONCEPT RENDERING         |  |  |
| IA (h            | ) 65             | DRAWING NO. ELEV-01-3_SOUTH A           | VER.<br>1.5                                      |  |
|                  |                  |   |  |  |



SOUTH ELEVATION - 2ND AVE. SCALE: 1/8" = 1'

DAYTIME VIEW/ NON-LIT

OPTION 3

#### PROPOSED ARCHITECTURAL IMPROVEMENT



## **CAFFE VITA @ SMITH TOWER**



DATE JOB NO.


CORY S 01.27.25 17262 CAFFE VITA - SMITH TOWER

CHECKED: DATE CONCEPT RENDERING

ELEV-01-3\_WEST B

VER. 1.5

PAGE 37



SOUTH ELEVATION - YESLER WY SCALE: 1/8" = 1'

DAYTIME VIEW / NON-LIT

OPTION 3

#### PROPOSED ARCHITECTURAL IMPROVEMENT



# **CAFFE VITA @ SMITH TOWER**



|    | DRAWN:<br>CORY S |
|----|------------------|
| 2  | CHECKED:         |
| B. |                  |

CORY S

O1.27.25

DATE DOB NO.

17262 CAFFE VITA - SMITH TOWER

CHECKED:

DATE DRAWING TITLE

CONCEPT RENDERING

SA.





VER. 1.5



SOUTH ELEVATION - 2ND AVE. SCALE: 1/8" = 1'

NIGHTTIME VIEW/ LIT

OPTION 3

#### PROPOSED ARCHITECTURAL IMPROVEMENT



## **CAFFE VITA @ SMITH TOWER**



CORY S


DATE 01.27.25

RAWING TITLE
CONCEPT RENDERING ELEV-01-3\_WEST C

PAGE 39

VER. 1.5

17262 CAFFE VITA - SMITH TOWER



SOUTH ELEVATION - YESLER WY SCALE: 1/8" = 1'

NIGHTTIME VIEW/ LIT

OPTION 3

#### PROPOSED ARCHITECTURAL IMPROVEMENT



# **CAFFE VITA @ SMITH TOWER**



DRAWN: CORY S CHECKED:

DRAWN:
CORYS

01.27.25

DATE
JOB NO.
17262 CAFFE VITA - SMITH TOWER

CHECKED:
DATE
DRAWNG TITLE
CONCEPT RENDERING





DRAWING NO.

ELEV-01-3\_SOUTH C

PAGE 40

VER. 1.5



SIMULATED NIGHT VIEW - CORNER ELEVATION SCALE: 3/8" = 1'

OPTION 3

PROPOSED ARCHITECTURAL IMPROVEMENT



# **CAFFE VITA @ SMITH TOWER**



| CHECKED: |       |
|----------|-------|
| CORY S   | 01.27 |

DATE 7.25 DATE 17262 CAFFE VITA - SMITH TOWER PRAWING TITLE
CONCEPT RENDERING







SIMULATED NIGHT VIEW - SOUTH ELEVATION SCALE: 3/8" = 1'

OPTION 3

PROPOSED ARCHITECTURAL IMPROVEMENT



# **CAFFE VITA @ SMITH TOWER**

The design depicted herein is the sole property of Western Neon Inc., and may not be reproduced in whole or in part without prior written consent. Actual color, letter sizes and graphic layout may vary slightly



|    | CORY S   |  |
|----|----------|--|
|    | CHECKED: |  |
| 3. |          |  |

DATE 01.27.25 17262 CAFFE VITA - SMITH TOWER RAWING TITLE
CONCEPT RENDERING








VER. 1.5 ELEV-01-3\_NIGHT PAGE 42

due to the properties of materials. Colors may vary depending on media substrate. This sign is intended to be installed in accordance with Article 600 of the National Electrical Code and/or other applicable local codes. This includes proper grounding and bonding of the sign. The location of the disconnect switch after installation shall comply with Article 600.6 (A) (1) of the National Electric Code.



SOUTH ELEVATION - 2ND AVE. SCALE: 1/8" = 1'

DAYTIME VIEW/ LIT

OPTION 4

PROPOSED SIGNAGE



## **CAFFE VITA @ SMITH TOWER**

CORY S 02.24.25


17262 CAFFE VITA - SMITH TOWER

CONCEPT RENDERING ELEV-01-4\_WEST AV

The design depicted herein is the sole property of Western Neon Inc., and may not be reproduced in whole or in part without prior written consent. Actual color, letter sizes and graphic layout may vary slightly due to the properties of materials. Colors may vary depending on media substrate. This sign is intended to be installed in accordance with Article 600 of the National Electrical Code and/or other applicable local codes. This includes proper grounding and bonding of the sign. The location of the disconnect switch after installation shall comply with Article 600.6 (A) (1) of the National Electric Code.

PAGE 43

VER. 1.5



SOUTH ELEVATION - YESLER WY SCALE: 1/8" = 1'

DAYTIME VIEW / LIT

OPTION 4


PROPOSED SIGNAGE



## **CAFFE VITA @ SMITH TOWER**



| 1 | DRAWN:<br>CORY S | 02.25.25   | JOB NO.<br>17262 CAFFE VITA - SMITH TOV | VER        |
|---|------------------|------------|---|------------|
|   | CHECKED:         | DATE       | DRAWING TITLE CONCEPT RENDERING         |            |
|   | KA (h            | ) <b>*</b> | DRAWING NO. ELEV-01-4_SOUTH A           | VER<br>1.5 |



SOUTH ELEVATION - 2ND AVE. SCALE: 1/8" = 1'

DAYTIME VIEW/ NON-LIT

OPTION 4

PROPOSED SIGNAGE




# **CAFFE VITA @ SMITH TOWER**

CORY S

17262 CAFFE VITA - SMITH TOWER 02.25.25 CONCEPT RENDERING







**SOUTH ELEVATION - YESLER WY** SCALE: 1/8" = 1'

DAYTIME VIEW / NON-LIT

OPTION 4

PROPOSED SIGNAGE



# **CAFFE VITA @ SMITH TOWER**



CORY S

17262 CAFFE VITA - SMITH TOWER 02.24.25 RAWING TITLE
CONCEPT RENDERING







SOUTH ELEVATION - 2ND AVE. SCALE: 1/8" = 1'

NIGHTTIME VIEW/ LIT



PROPOSED SIGNAGE



## **CAFFE VITA @ SMITH TOWER**



| 3 |                  |  |
|---|------------------|--|
|   | CHECKED:         |  |
|   | DRAWN:<br>CORY S |  |

02.25.25


RAWING TITLE
CONCEPT RENDERING

17262 CAFFE VITA - SMITH TOWER

VER. 1.5

PAGE 47





**SOUTH ELEVATION - YESLER WY** SCALE: 1/8" = 1'

NIGHTTIME VIEW/ LIT



PROPOSED SIGNAGE



# **CAFFE VITA @ SMITH TOWER**




CORY S 02.25.25

17262 CAFFE VITA - SMITH TOWER RAWING TITLE
CONCEPT RENDERING







SIMULATED NIGHT VIEW - CORNER ELEVATION SCALE: 3/8" = 1'

OPTION 4

PROPOSED SIGNAGE



# **CAFFE VITA @ SMITH TOWER**



|    | DRAWN:<br>CORY S |
|----|------------------|
|    | CHECKED:         |
| B. |                  |

17262 CAFFE VITA - SMITH TOWER 02.25.25

RAWING TITLE
CONCEPT RENDERING





VER. 1.5

PAGE 49



SIMULATED NIGHT VIEW - SOUTH ELEVATION SCALE: 3/8" = 1'

OPTION 4

PROPOSED SIGNAGE



# **CAFFE VITA @ SMITH TOWER**



| RAWN:<br>CORY S | 02.25.25 | J |
|-----------------|----------|---|
| HECKED:         | DATE     | D |
|                 |          | П |

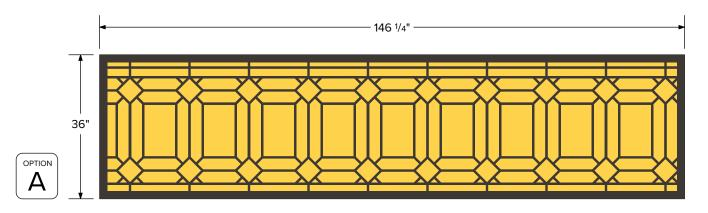
17262 CAFFE VITA - SMITH TOWER DRAWING TITLE
CONCEPT RENDERING





ELEV-01-4\_NIGHT PAGE 50

VER. 1.5



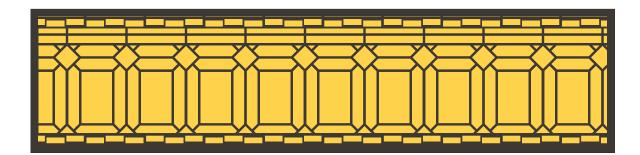
**DESIGN PATTERN OPTION** 



DARK BRONZE SATIN PAINT MATCH TO EXISTING **BUILIDING FRAME COLOR** 




CANDLELIGHT COLORED LIGHTING



**DESIGN PATTERN OPTION** 



ARCHITECTURAL INSPIRATION FROM SMITH TOWER UPPER WINDOW



ARCHITECTURAL INSPIRATION FROM UPPER FACADE

ELEMENT 1: DECORATIVE ARCHITECTURAL ELEMENT - OPTIONS

MANUFACTURE & INSTALL SEVEN (7) ILLUMINATED ARCHITECTURAL ELEMENTS

SCALE 3/4" = 1'

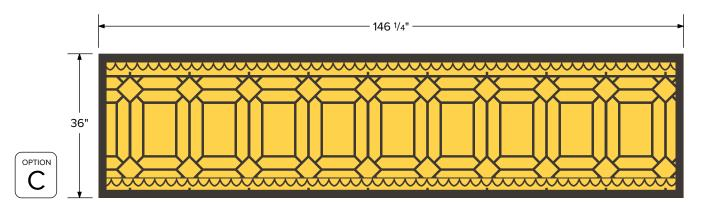
VER. 1.1



OPTION

## **CAFFE VITA @ SMITH TOWER**





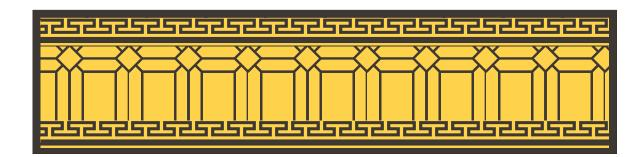
**DESIGN PATTERN OPTION** 



DARK BRONZE SATIN PAINT MATCH TO EXISTING **BUILIDING FRAME COLOR** 



CANDLELIGHT COLORED LIGHTING



**DESIGN PATTERN OPTION** 



ARCHITECTURAL INSPIRATION FROM SMITH TOWER BUILDING



ARCHITECTURAL INSPIRATION FROM SMITH TOWER BUILDING

ELEMENT 1: DECORATIVE ARCHITECTURAL ELEMENT - OPTIONS

SCALE 3/4" = 1'

VER. 1.1

MANUFACTURE & INSTALL SEVEN (7) ILLUMINATED ARCHITECTURAL ELEMENTS



OPTION

## **CAFFE VITA @ SMITH TOWER**

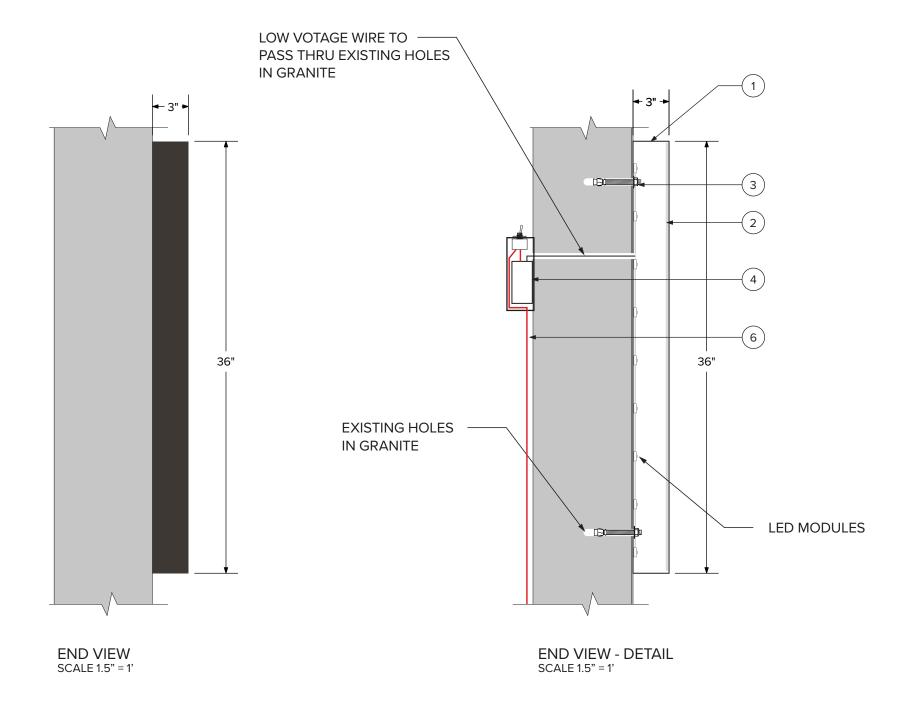


CORY S 02.05.25



RAWING TITLE
ARCHITECTURAL ELEMENT ELEMENT-01-2 PAGE 52

17262 CAFFE VITA - SMITH TOWER



- 3" DEEP, ALUMINUM FABRICATED. .090" ROUTED ALUMI-NUM FACES. INTERNALLY ILLUMINATED WITH LEDS PROVIDING CANDLELIGHT ILLUMINATION.
- (2) ROUTED FACES BACKED WITH WITH CLEAR POLYCARBON-ATE, CANDLELIGHT COLORED DIFFUSER 2ND SURFACE.
- (3) MOUNT TO FLUSH TO WALL WITH 3/8" X 3" EXPANSION BOLTS, EVERY 4' MINIMUM. ATTACH IN EXISTING HOLES IN GRANITE FACE
- (4) LED DRIVERS LOCATED REMOTELY IN METAL ENCLOSURE INSIDE BUILDING OR WALL. LEDS TO CONNECT VIA LOW VOLTAGE WIRE THRU WALL VIA EXISTING WIRE PATHS TO
- (5) 120V/20A PRIMARY OUT TO DEDICATED CIRCUIT PROVID-ED TO SIGN BY OTHER.

POWER BOX.



SAMPLE OF CONSTRUCTION

DECORATIVE ELEMENT ATTACHMENT DETAIL



## **CAFFE VITA @ SMITH TOWER**



|  | CHECKED: |  |
|--|----------|--|
|  | CORY S   |  |

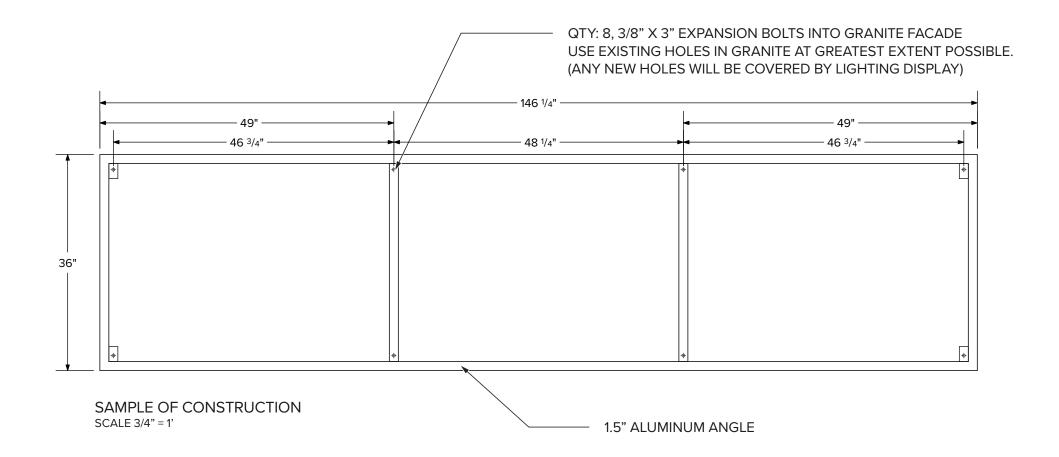


02.05.25 17262 CAFFE VITA - SMITH TOWER ARCHITECTURAL ELEMENT









DECORATIVE ELEMENT ATTACHMENT DETAIL



# **CAFFE VITA @ SMITH TOWER**



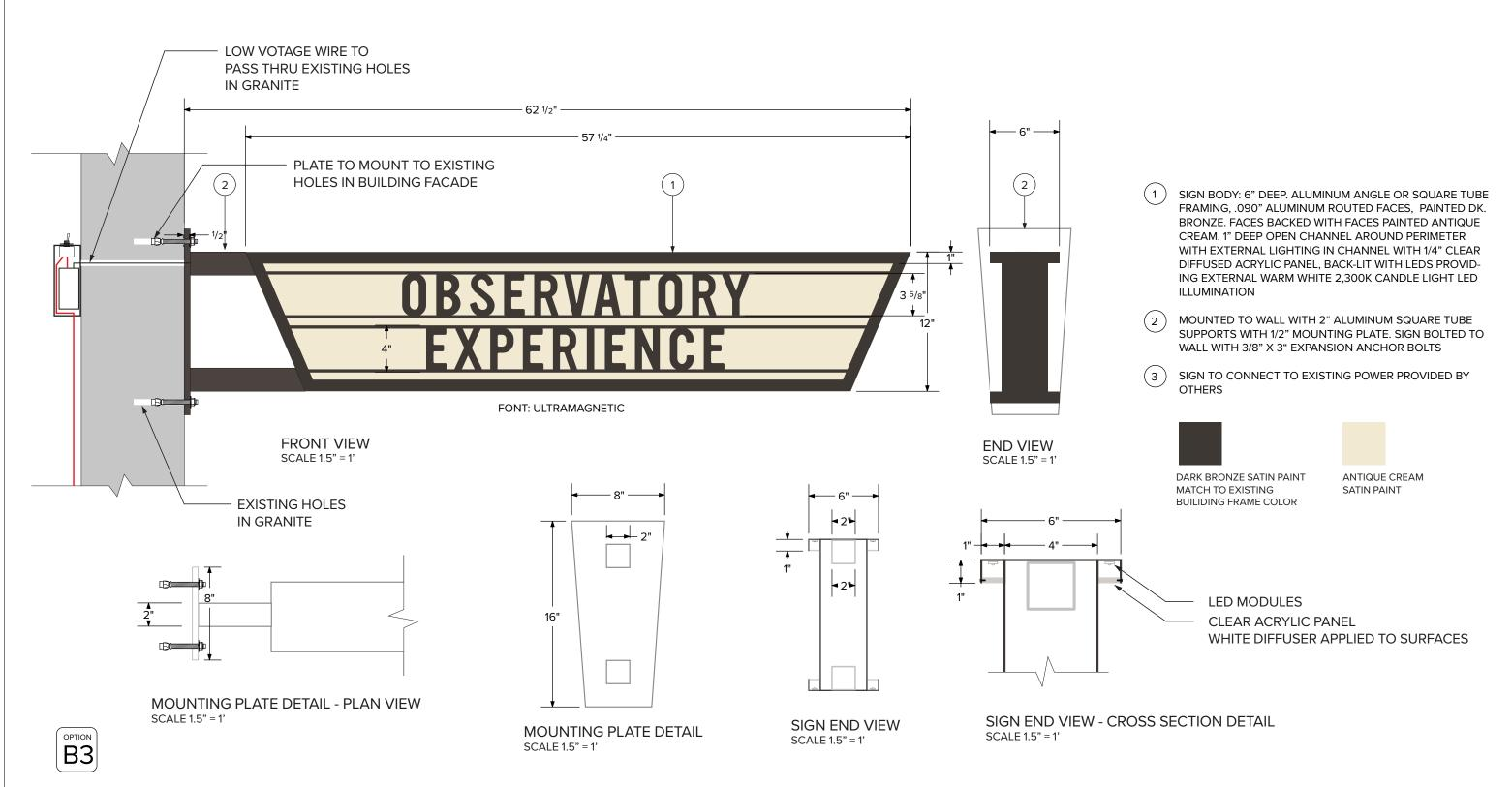
|     | CORY S   |
|-----|----------|
| Y   | CHECKED: |
| 3B. |          |





VER. 1.1

PAGE 54



SIGN 2.2: PROJECTING INFORMATIONAL BLADE SIGN

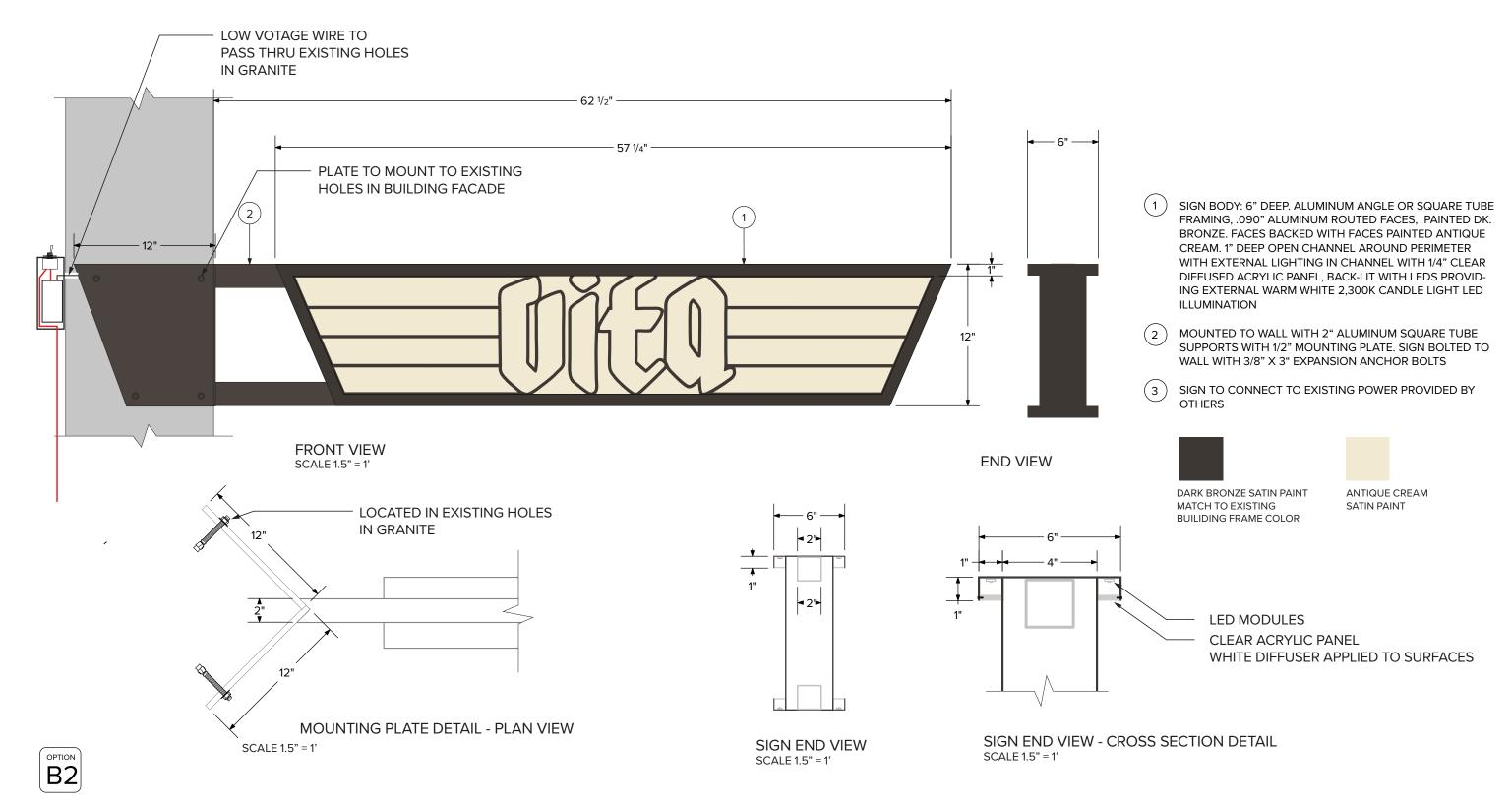
MANUFACTURE & INSTALL ONE (1) DOUBLE FACED ILLUMINATED WALL MOUNTED EXTERIOR SIGN



## **CAFFE VITTA @ SMITH TOWER**

| CORY S   | 01.28.25   | 17262 CAFFE VITA - SMITH TOV | VER         |
|----------|------------|------------------------------|-------------|
| CHECKED: | DATE       | 2.2 BLADE SIGN - OPTION B    | 3           |
|          | \ <b>~</b> | DRAWING NO. SIGN-02 - B3     | VER.<br>2.4 |

PAGE 55



SIGN 2.1: VITA BLADE SIGN

MANUFACTURE & INSTALL ONE (1) DOUBLE FACED ILLUMINATED WALL MOUNTED EXTERIOR BLADE SIGN



## **CAFFE VITTA @ SMITH TOWER**

| DDD                    |
|------------------------|
| ACCREDITED             |
| ACCREDITED<br>BUSINESS |

| DRAWING NO.   | VER.     |
|---|----------|
| CHECKED: DATE DRAWING TITLE 2.1 BLADE SIGN - OPT            | ON B2    |
| DRAWN: DATE JOB NO.  CORY S 01.28.25 17262 CAFFE VITA - SMI | TH TOWER |

PAGE 56

# THANK YOU

