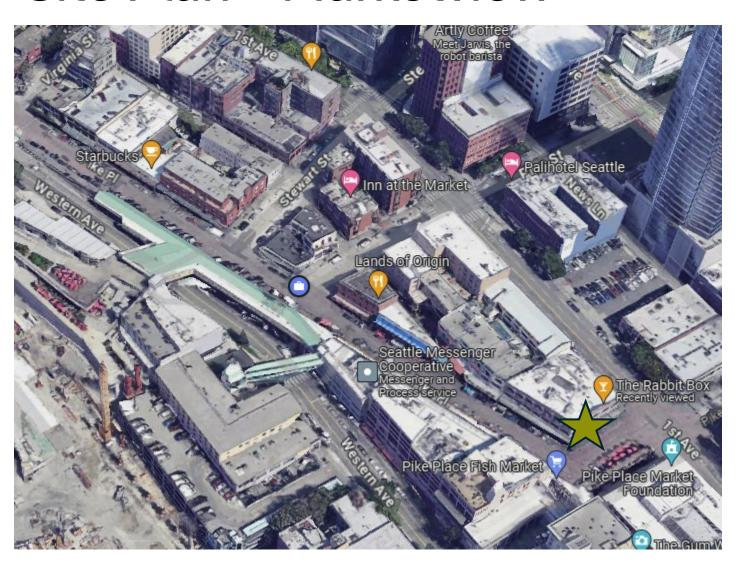
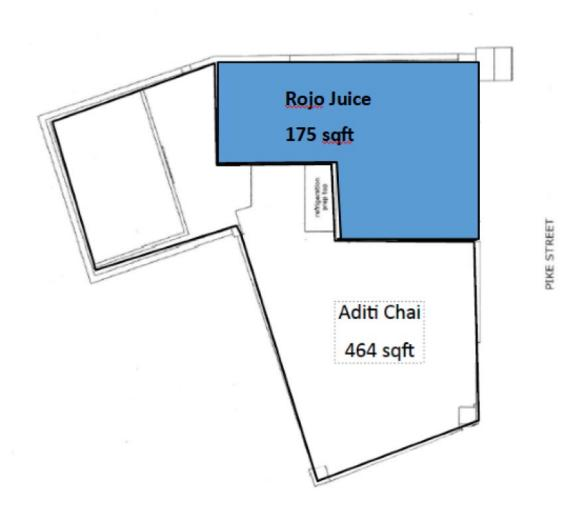


Site Plan – Marketview



Site Plan - Detailed



Neon "Rojo" Sign

NEON H.30" x W.30" x D.6"



Organic Juice Sign

H. 35" x W. 117 5/8"

Substrate 1/8" Di-bond

Graphics
3M ink jet print on self adhesive vinyl with clear matte vinyl laminate overlay

Installation
Hardware
3M VHB tape
clear silicone
3/16 x 1.5" stainless steel pan head wood screws



Double Sided Entrance Sign

H. 15" x W. 40"

Substrate 1/8" Di-bond double sided ceiling mount

Graphics cut vinyl lettering and logo

Installation Hardware

2" heavy duty stainless steel eye bolts

1/8" thick x 1.43" long stainless steel quick link / carabiners = (200 lb. working load limit = sign weight is only 10lb.)

black matte traditional stainless steel chains (440 lb working load limit)

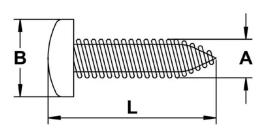


Double Sided Entrance Sign (attachment)

Screw Eyes (304) Stainless Steel 2 Inch Screw Hooks Heavy Duty Screw in Hooks Ring 40 Pack



3/16" x 1-1/2" Stainless Steel Pan Head Wood Screw Item #:51612805



Thread Diameter (A): 3/16 inches
Head Diameter (B): 0.4 inches
Overall Length (L): 1-1/2 inches





Juice Fridge

10" x W. 30"

