

#### **SITE JOURNAL CONTENTS**

• Completed Site Journal

Exhibit A: Site Inspection Photos

• Exhibit B: Site Posting Photos

• Exhibit C: Outreach Report

• Exhibit D: Clean Up & Storage Photos

Exhibit E: Storage Detail

#### **A. SITE INSPECTION**

To be filled out by the Field Coordinator prior to any Full Encampment Clean Up and as part of any Obstruction or Hazard Removal. Site Journals and photos should be saved in the appropriate location.

Encampment:	Viewlands Trailhe	ad Access to Carke	ek Park	
Site Address:			Date of Inspection:	6/3/2024
			Date of Clean-Up:	6/3/2024
Final Inspector:			CSR #:	
Referred By:			Photos to HSD?	□ Yes ☑ No
CPT/Bike SPD Response?	□ Yes	☑ No		
Date of Call to Duty Offic	er:		Time of Call to Duty Officer:	
Date of Call to FC :			Time of Call to FC:	
Date of FC Response :			Time FC arrived on site:	



SITE J	OURNAL
Encampme	ent Response Team

#### **SITE OCCUPANCY DATA**

Date of Inspection	Tents	Structures	Bed Rolls	Vehicles	TOTAL COUNT
6/3/2024	0	1	0	0	1

#### **PRIORITY CONDITION DATA**

VULNERABLE POPULATIONS			PUBLIC HEALTH/BIOWASTE		
Perceived Elderly (60+ years old)	☐ Yes	☑ No	Rats/Mice	☐ Yes	☑ No
Perceived Infants/Children (≤ 14 years old)	☐ Yes	☑ No	Hazardous Materials	☐ Yes	☑ No
Perceived Youth (15-24 years old)	☐ Yes	☑ No	Bio Waste	☐ Yes	☑ No
Perceived Not Ambulatory	☐ Yes	☑ No	Chemical Waste	☐ Yes	☑ No
Perceived Wounds	☐ Yes	☑ No	Food Waste	☐ Yes	☑ No
Near Facilities for Children (e.g., school, daycare)	☐ Yes	☑ No	Within 50ft of a water body or wetland	☐ Yes	☑ No



## **SITE JOURNAL**

**Encampment Response Team** 

Near Facilities for the Elderly (e.g., nursing home)	☐ Yes	☑ No	Loose Sharps		☐ Yes	☑ No
Perceived Women	☐ Yes	☑ No		TOTAL COUNT:	0	
Perceived Couples	☐ Yes	☑ No				
LGBTQIA (DATA ONLY COLLECTED IF ASKED	☐ Yes	☑ No	SOLID WASTE			
otherwise leave blank)			Disorganized Garbage		☐ Yes	☑ No
POC (DATA ONLY COLLECTED IF ASKED	☐ Yes	☑ No	Bagged Garbage		☐ Yes	☑ No
otherwise leave blank)			Loose Garbage		☑ Yes	□ No
Presence of Alcohol	✓ Yes	□ No	3			D Na
Presence of Contained Sharps	☐ Yes	☑ No	Bulky Items Garbage		☐ Yes	☑ No
'			Metal		☐ Yes	☑ No
TOTAL COUNT:	0			TOTAL COUNT:	1	

#### **PUBLIC SAFETY/STRUCTURAL CONCERNS**

Weapons	☑ Yes	□ No	RISKS/EMERGENC
Park	☑ Yes	□ No	Near Industrial Zone-bl lines
Sidewalk	☐ Yes	☑ No	Falling Trees/Limbs
Proximity to Bridge	☐ Yes	☑ No	Forested Area
Impeding Roadway	☐ Yes	☑ No	Rented Area
Within 50ft of a Guardrail	☐ Yes	☑ No	Property Damage
Heavy Traffic	☐ Yes	☑ No	

# STRUCTURAL CONCERNS/ENVIRONMENTAL RISKS/EMERGENCY RISKS

RISKS/EMERGENCY RIS	SKS		
Near Industrial Zone-blockin	ng vehicle site	☐ Yes	☑ No
Falling Trees/Limbs		☑ Yes	□ No
Forested Area		☑ Yes	□ No
Rented Area		☐ Yes	☑ No
Property Damage		☐ Yes	☑ No
Т	OTAL COUNT:	2	



• Vehicle/RVs/License Plates

Slide Zone ☐ Yes ☑ No Fires ☐ Yes ☑ No Exposed Electrical Wiring ☐ Yes ☑ No Other ☐ Yes ☑ No TOTAL COUNT: 2  TOTAL SCORE: 10	Slope more than 27 degrees		⊔ Yes	☑ No
Exposed Electrical Wiring  Other  TOTAL COUNT:  2  No	Slide Zone		☐ Yes	☑ No
Other	Fires		☐ Yes	☑ No
TOTAL COUNT: 2	Exposed Electrical Wiring		☐ Yes	☑ No
	Other		☐ Yes	☑ No
TOTAL SCORE: 10		TOTAL COUNT:	2	
TOTAL SCORE: 10				
TOTAL SCORE: 10				
TOTAL SCORE: 10				
		TOTAL SCORE:	10	)
	EXHIBIT A: SITE INSPECTION F			

#### NAVIGATION TEAM ASSESSMENT

Photos of Individual Tents

During a site inspection, Field Coordinators should take photos of the following and store the photos in the appropriate G: Drive folder:

**Debris Fields** 

☐ Full encampment cleanup
☐ Litter pick
☐ Reported to SPU as illegal dump

General Photos of the Encampment

**Cross Street Signs** 



☐ Clean - no campers

☑ Obstruction or hazard cleanup

**B. OBSTRUCTION/HAZARD** 

### SITE JOURNAL Encampment Response Team

Obstruction Removal		Emphasis Zone		Hazard Removal	
☑ Blocking intended use of facility				Safety of camper	
☐ Tent on sidewalk				Safety of others near and around co	amp
☐ Tent on median to adjacent sidewalk				Safety of camper and others near a around camp	nd
a. OBSTRUCTION/HAZARD P	RE-CLE	ANUP ACTIVITIE	S		
CHECKLIST for ORSTRUCTION CLEAN	HD				
•		ate:)		☐ Yes	☑ No
Notice posting is 72 hours in advance of o	cleanup (D	ate:)		☐ Yes☐ Yes	
CHECKLIST for OBSTRUCTION CLEAN  Notice posting is 72 hours in advance of of Cleanup is occurring on date specified in represented are ready to identify and collections.	cleanup (D notice				☑ No ☑ No ☑ No
Notice posting is 72 hours in advance of o	cleanup (D notice ct belongir	ngs		□ Yes	☑ No
Notice posting is 72 hours in advance of on Cleanup is occuring on date specified in r Personnel are ready to identify and collect SPD or WSP officers are present to suppose	cleanup (D notice ct belongir ort cleanup	ngs		☐ Yes☐ Yes	☑ No ☑ No
Notice posting is 72 hours in advance of on Cleanup is occuring on date specified in r Personnel are ready to identify and collect	cleanup (D notice ct belongir ort cleanup anup	ngs		☐ Yes☐ Yes☐ Yes☐ Yes☐ Yes☐ Yes☐ Yes☐ Yes	☑ No ☑ No □ No



#### b. OBSTRUCTION/HAZARD RESOURCE PLANNING

#### SITE CREW ASSESSMENT of FIELD CONDITIONS

JOB SITE INSTRUCTIONS			Specifications/Notes
Fall Protection Required	☐ Yes	☑ No	
Waste Hauling to Dump	☑ Yes	□ No	
Waste Hauling to Other Location	☐ Yes	☑ No	
Vegetation Pruning	☐ Yes	☑ No	
Biohazard Waste	☐ Yes	☑ No	
Chemical Waste	☐ Yes	☑ No	
EXTERNAL CONTRACTORS	٦	Γotal	Description
Number of Labor Crew			
Number of Hazmat Crew			
Number of Truck Drivers			
Contractors Labor Crew Hours On-Site			
INTERNAL CLEAN UP TEAMS	٦	Γotal	Description
Number of Heavy Crew			



Heav	Crew Hours On-site		
Numl	per of Labor Crew	2	Parks Light Team
Labor	Crew Hours On-site	2	
STAGI	NG LOCATION		
Date/	Гіme:	Location:	
SITE F	POSTING PHOTOS		
No	Regular Encampment Clea	n-up: 72-hour Notice	
•	Cross Street Signs		

- General Photos of the Encampment
- Close up to read post signage
- At a distance to view entire camp
- After Photos

Field Coordinators should take photos and collect photos from the Navigation Officers and store them photos in the appropriate G: Drive folder:



#### **OUTREACH REPORT**

The Outreach Coordinator will provide a consolidated report for both pre-engagement and day-of activities of the outreach and Navigation team.

Data	Turno	Location	Male	Female	Non-specific	TOTAL # of People
Date	Type	Location	Outreach	Outreach	Gender	Contacted

#### **OBSTRUCTION SITE OCCUPANCY DATA**

Date of Inspection	Tents	Structures	Bed Rolls	Vehicles	TOTAL COUNT
6/3/2024	0	1	0	0	1

Field Coordinators are responsible for completing this form as part of the Site Journal. You should log the following –

- Owners who are present and accept storage
- Abandoned property that we are storing
- Abandoned property that we are disposing of and why

Each tent/structure/bedroll/vehicle should occupy one line so we can document if storage was offered, accepted and/or to explain why items were disposed of.

#### **STORAGE TOTALS**

Number of Bins	Bikes	Large Luggage Items	Large Items		
1	1	0	1		

Owner Name OR	Owner	Storage?	Not Storable?	# of	# of	# of	# of Large	<b>Short Description</b>



### **SITE JOURNAL**

**Encampment Response Team** 

Tent/Structure #	Present?		Check All That Apply	Bins	Bikes	Luggage	Items	
T1-SP-0603	No	N/A		1	1	0	1	STORED
								-White bike
								-New paint roller
								-2 (separate) digital water
								timers
								-40 hand tools
								-Small shovel
								-Tent stakes
								-Cosco folding cart
								NOT STORED
								-Damaged brown tarp
								-Wet clothes
								-Wet shoes
								-Wet blankets
								-Wet sleeping bag
								-Wet black basket
								-Wet/damaged (due to
								water) black Samsung
								phone
								-Wet/damaged (due to
								water) white Samsung
								tablet
								-Wet/damaged (due to
								water) purple duffle bag
								-Exposed/wet battery
								-Wet/damaged (due to
								water) Burley bike stroller
								-Wet/damaged (due to



# **SITE JOURNAL**

**Encampment Response Team** 

				water) brown purse -Damaged red Weber grill -Red tote with wet blankets and clothes

### **Inspection Photos**


























### **Clean Up Photos**



















































































































### After Clean and Posting Photos

