

SITE JOURNAL CONTENTS

• Completed Site Journal

Exhibit A: Site Inspection Photos

• Exhibit B: Site Posting Photos

• Exhibit C: Outreach Report

• Exhibit D: Clean Up & Storage Photos

Exhibit E: Storage Detail

A. SITE INSPECTION

To be filled out by the Field Coordinator prior to any Full Encampment Clean Up and as part of any Obstruction or Hazard Removal. Site Journals and photos should be saved in the appropriate location.

Encampment:	W Garfield St to W Galer St from 15th Ave W to Alaskan Way W					
Site Address:			Date of Inspection:	1/5/2024		
-			Date of Clean-Up:	1/5/2024		
Final Inspector:			CSR #:			
Referred By:			Photos to HSD?	□ Yes ☑ No		
CPT/Bike SPD Response?	□ Yes	☑ No				
Date of Call to Duty Office	er:		Time of Call to Duty Officer:			
Date of Call to FC :			Time of Call to FC:			
Date of FC Response :			Time FC arrived on site:			



SITE J	JOU	RN	ΑL
Encampmo	ent Res	ponse	Team

Time of FC departure from site:			Action:		
System Navigator Called?	□ Yes	☑ No	Name of SN:		
Date of Call to SN:	<u>, </u>		Time of Call to SN:		
Time SN arrived on site:			Offer of Shelter Made?:	□ Yes	☑ No

SITE OCCUPANCY DATA

Date of Inspection	Tents	Structures	Bed Rolls	Vehicles	TOTAL COUNT
1/5/2024	1	1	0	0	2

PRIORITY CONDITION DATA

VULNERABLE POPULATIONS			PUBLIC HEALTH/BIOWASTE		
Perceived Elderly (60+ years old)	☐ Yes	☑ No	Rats/Mice	☐ Yes	☑ No
Perceived Infants/Children (≤ 14 years old)	☐ Yes	☑ No	Hazardous Materials	☑ Yes	□ No
Perceived Youth (15-24 years old)	☐ Yes	☑ No	Bio Waste	☑ Yes	□ No
Perceived Not Ambulatory	☐ Yes	☑ No	Chemical Waste	☐ Yes	☑ No
Perceived Wounds	☐ Yes	☑ No	Food Waste	✓ Yes	□ No
Near Facilities for Children (e.g., school, daycare)	☐ Yes	☑ No	Within 50ft of a water body or wetland	□ Yes	☑ No



Heavy Traffic

SITE JOURNAL

Encampment Response Team

Near Facilities for the Elderly (e.g., nursing home)	☐ Yes	☑ No	Loose Sharps	☐ Yes	☑ No
Perceived Women	☐ Yes	☑ No	TOTAL COUNT	3	,
Perceived Couples	☐ Yes	☑ No			
LGBTQIA (DATA ONLY COLLECTED IF ASKED	☐ Yes	☑ No	SOLID WASTE		
otherwise leave blank)			Disorganized Garbage	☐ Yes	☑ No
POC (DATA ONLY COLLECTED IF ASKED	☐ Yes	☑ No	Bagged Garbage	☐ Yes	☑ No
otherwise leave blank)	_	-	Loose Garbage	☑ Yes	□ No
Presence of Alcohol	☐ Yes	☑ No	Bulky Items Garbage	□ Yes	☑ No
Presence of Contained Sharps	☐ Yes	☑ No			
TOTAL COUNT:	0		Metal	☐ Yes	☑ No
			TOTAL COUNT	1	

PUBLIC SAFETY/STRUCTURAL CONCE	STRUCTURAL CONCERNS/ENVIRONMENTAL				
Weapons	☐ Yes	☑ No	RISKS/EMERGENCY RISKS		
Park	□ Yes	☑ No	Near Industrial Zone-blocking vehicle site lines	☐ Yes	☑ No
Sidewalk	☐ Yes	☑ No	Falling Trees/Limbs	□ Yes	☑ No

Sidewalk	⊔ Yes	☑ No	Falling Trees/Li
Proximity to Bridge	☑ Yes	□ No	Forested Area
Impeding Roadway	☐ Yes	☑ No	Rented Area
Within 50ft of a Guardrail	☐ Yes	☑ No	Property Damas

☐ Yes	☑ No		TOTAL COUNT:	0)
☐ Yes	☑ No	Property Damage		□ Yes	☑ No
⊔ Yes	☑ No	Rented Area		□ Yes	☑ No

☐ Yes ☑ No



Slope more than 27 degrees		☐ Yes	☑ No
Slide Zone		☐ Yes	☑ No
Fires		☐ Yes	☑ No
Exposed Electrical Wiring		☑ Yes	□ No
Other		☐ Yes	☑ No
	TOTAL COUNT:	2	
	TOTAL SCORE:	20)
FXHIRIT Δ· SITE INSPECTION P	HOTOS		

During a site inspection, Field Coordinators should take photos of the following and store the photos in the appropriate G: Drive folder:

Cross Street Signs

- Photos of Individual Tents
- Vehicle/RVs/License Plates

- General Photos of the Encampment
- **Debris Fields**

NAVIGATION TEAM ASSESSMENT

Full encampment cleanup
Litter pick
Reported to SPU as illegal dump



☐ Clean - no campers

☑ Obstruction or hazard cleanup

B. OBSTRUCTION/HAZARD

SITE JOURNAL Encampment Response Team

\square	Obstruction Removal		Emphasis Zone		Hazard Removal			
	Blocking intended use of facility				Safety of camper	Safety of camper		
	Tent on sidewalk				Safety of others near and	d around ca	amp	
	Tent on median to adjacent sidewalk				Safety of camper and others near and around camp			
a. OBSTRUCTION/HAZARD PRE-CLEANUP ACTIVITIES								
CHI	ECKLIST for OBSTRUCTION CLEAN UP							
Not	ice posting is 72 hours in advance of cleanu	p (Da	ate:)			☐ Yes	☑ No	
Clea	anup is occuring on date specified in notice					☐ Yes	☑ No	
Per	sonnel are ready to identify and collect belo	ngin	gs			☐ Yes	☑ No	
SPD	or WSP officers are present to support clea	nup				☑ Yes	□ No	
Cre	Crew is present and ready to support cleanup					☑ Yes	□ No	
	NOT REQUIRED but PROVIDED:							
Out	reach was provided before the cleanup (Da	te:)				☐ Yes	☑ No	



b. OBSTRUCTION/HAZARD RESOURCE PLANNING

SITE CREW ASSESSMENT of FIELD CONDITIONS

JOB SITE INSTRUCTIONS			Specifications/Notes
Fall Protection Required	☐ Yes	☑ No	
Waste Hauling to Dump	☑ Yes	□ No	
Waste Hauling to Other Location	☐ Yes	☑ No	
Vegetation Pruning	☐ Yes	☑ No	
Biohazard Waste	☑ Yes	□ No	Blue sleeping bag with feces, clothing with feces, black tent wuth mold
Chemical Waste	☐ Yes	☑ No	
EXTERNAL CONTRACTORS		Total	Description
Number of Labor Crew		2	Fresh Family
Number of Hazmat Crew		1	
Number of Truck Drivers		1	
Contractors Labor Crew Hours On-Site		2	
INTERNAL CLEAN UP TEAMS		Total	Description
Number of Heavy Crew			



Heavy Crew Hours On-site			
Number of Labor Crew			
Labor Crew Hours On-site			
STAGING LOCATION			
Date/Time:	Location:		
SITE POSTING PHOTOS			
No Regular Encampment Clean-up: 7	2-hour Notice		

- Cross Street Signs
- General Photos of the Encampment
- Close up to read post signage
- At a distance to view entire camp
- After Photos

Field Coordinators should take photos and collect photos from the Navigation Officers and store them photos in the appropriate G: Drive folder:



OUTREACH REPORT

The Outreach Coordinator will provide a consolidated report for both pre-engagement and day-of activities of the outreach and Navigation team.

Data	Turno	Location	Male	Female	Non-specific	TOTAL # of People
Date	Type	Location	Outreach	Outreach	Gender	Contacted

OBSTRUCTION SITE OCCUPANCY DATA

Date of Inspection	Tents	Structures	Bed Rolls	Vehicles	TOTAL COUNT
1/5/2024	1	1	0	0	2

Field Coordinators are responsible for completing this form as part of the Site Journal. You should log the following –

- Owners who are present and accept storage
- Abandoned property that we are storing
- Abandoned property that we are disposing of and why

Each tent/structure/bedroll/vehicle should occupy one line so we can document if storage was offered, accepted and/or to explain why items were disposed of.

STORAGE TOTALS

Number of Bins	Bikes	Large Luggage Items	Large Items		
1	0	0	2		

Owner Name OR	Owner	Storage?	Not Storable?	# of	# of	# of	# of Large	Short Description



SITE JOURNAL

Encampment Response Team

Tent/Structure #	Present?		Check All That Apply	Bins	Bikes	Luggage	Items	
T1-SP-0105	No	N/A		1	0	0	2	STORED -Black sleeping bag -Hammer -EBT card -\$1 bill -Pink hand truck -Silver hand truck NOT STORED -Pallets -Wood -Damaged red keg -Food -Trash and debris -Stripped wiring -Blue sleeping bag with
								feces -Throw blanket with feces -Clothing with feces -Damaged orange and black tent with food and mold -Damaged and wet blue mats -Brown rug with mold -Damaged black hand truck

Inspection Photos
























Clean Up Photos






































































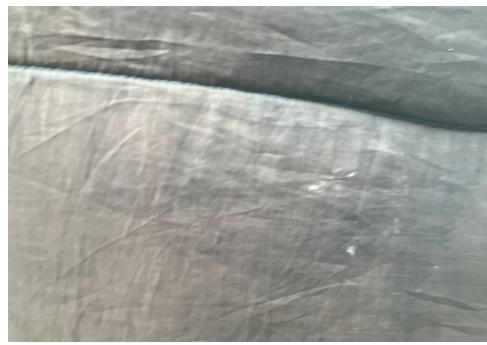


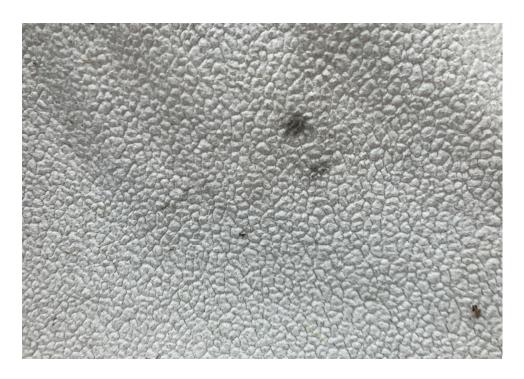
























After Clean and Posting Photos



