

SITE JOURNAL CONTENTS

Completed Site Journal

Exhibit A: Site Inspection Photos

• Exhibit B: Site Posting Photos

• Exhibit C: Outreach Report

• Exhibit D: Clean Up & Storage Photos

Exhibit E: Storage Detail

A. SITE INSPECTION

To be filled out by the Field Coordinator prior to any Full Encampment Clean Up and as part of any Obstruction or Hazard Removal. Site Journals and photos should be saved in the appropriate location.

Encampment:	Yesler Terrace/Ha	rborview Emphasis A	rea	
Site Address:			Date of Inspection:	7/26/2023
			Date of Clean-Up:	7/27/2023
Final Inspector:	james lohman		CSR #:	
Referred By:			Photos to HSD?	☑ Yes □ No
CPT/Bike SPD Response?	☐ Yes	☑ No		
Date of Call to Duty Office	er:		Time of Call to Duty Officer:	
Date of Call to FC :			Time of Call to FC:	
Date of FC Response :			Time FC arrived on site:	



SITE J	OURN	ΑL
Encampme	ent Response	Team

Time of FC departure from site:			Action:		
System Navigator Called?	□ Yes	☑ No	Name of SN:		
Date of Call to SN:			Time of Call to SN:		
Time SN arrived on site:			Offer of Shelter Made?:	□ Yes	☑ No

SITE OCCUPANCY DATA

Date of Inspection	Tents	Structures	Bed Rolls	Vehicles	TOTAL COUNT
7/26/2023	2	11	0	0	13

PRIORITY CONDITION DATA

VULNERABLE POPULATIONS			PUBLIC HEALTH/BIOWASTE		
Perceived Elderly (60+ years old)	☑ Yes	□ No	Rats/Mice	☑ Yes	□ No
Perceived Infants/Children (≤ 14 years old)	☐ Yes	☑ No	Hazardous Materials	☑ Yes	□ No
Perceived Youth (15-24 years old)	☑ Yes	□ No	Bio Waste	☑ Yes	□ No
Perceived Not Ambulatory	☐ Yes	☑ No	Chemical Waste	☑ Yes	□ No
Perceived Wounds	☐ Yes	☑ No	Food Waste	☑ Yes	□ No
Near Facilities for Children (e.g., school, daycare)	☐ Yes	☑ No	Within 50ft of a water body or wetland	☐ Yes	☑ No



SITE JOURNAL

Encampment Response Team

Near Facilities for the Elderly (e.g., nursing home)	✓ Yes	□ No	Loose Sharps		☑ Yes	□ No
Perceived Women	☑ Yes	□ No		TOTAL COUNT:	6	
Perceived Couples	☑ Yes	□ No				
LGBTQIA (DATA ONLY COLLECTED IF ASKED	☐ Yes	☑ No	SOLID WASTE			
otherwise leave blank)			Disorganized Garbage		✓ Yes	□ No
POC (DATA ONLY COLLECTED IF ASKED	☐ Yes	☑ No	Bagged Garbage		✓ Yes	□ No
otherwise leave blank)			Loose Garbage		✓ Yes	□ No
Presence of Alcohol	✓ Yes	□ No	Dullay Itama Carbaga		☑ Yes	□ No
Presence of Contained Sharps	✓ Yes	□ No	Bulky Items Garbage		₩ Yes	
TOTAL COUNT			Metal		✓ Yes	□ No
TOTAL COUNT:	3			TOTAL COUNT:	4	

PUBLIC SAFETY/STRUCTURAL CONCERNS			STRUCTURAL CONCERNS/ENVIRONMENTAL RISKS/EMERGENCY RISKS		
Weapons	✓ Yes	□ No		-	- N
Park	☐ Yes	☑ No	Near Industrial Zone-blocking vehicle site lines	⊔ Yes	☑ No
Sidewalk	☐ Yes	☑ No	Falling Trees/Limbs	✓ Yes	□ No
Proximity to Bridge	✓ Yes	□ No	Forested Area	☐ Yes	☑ No
Impeding Roadway	☐ Yes	☑ No	Rented Area	☐ Yes	☑ No
Within 50ft of a Guardrail	✓ Yes	□ No	Property Damage	✓ Yes	□ No
Heavy Traffic	☐ Yes	☑ No	TOTAL COUNT:	2	



Slope more than 27 degrees	☑ Yes ☐ NO	
Slide Zone	☐ Yes ☑ No	
Fires	☑ Yes □ No	
Exposed Electrical Wiring	☐ Yes ☑ No	
Other	☐ Yes ☑ No	
TOTAL CO	UNT: 5	
TOTAL SO	CORE: 64	
EXHIBIT A: SITE INSPECTION PHOTOS		
During a site inspection, Field Coordinators should	take photos of the following and store th	e photos in the appropriate G: Drive folder:
 Cross Street Signs 	Photos of Individual Tents	Vehicle/RVs/License Plates
General Photos of the Encampment	Debris Fields	

NAVIGATION TEAM ASSESSMENT

Full encampment cleanup
Litter pick
Reported to SPU as illegal dump



☐ Clean - no campers

☑ Obstruction or hazard cleanup

SITE JOURNAL Encampment Response Team

] Ten	nt on sidewalk nt on median to adjacent sidewalk BSTRUCTION/HAZARD PR	E CLE		☑	Safety of camper Safety of others near and around of Safety of camper and others near	
] Ten	nt on median to adjacent sidewalk	E CLE			,	
		E CLE		☑	Safety of camper and others near	. n d
ı. OE	BSTRUCTION/HAZARD PR	E () E			around camp	anu
	CLIST for OBSTRUCTION CLEAN U posting is 72 hours in advance of cle		ate:)		☐ Yes	☑ No
HLCK	CLIST JOI OBSTRUCTION CLEAN O	r				
	-		ate:)			
Cleanup is occuring on date specified in notice					☑ Yes	☐ No
Personnel are ready to identify and collect belongings						☐ No
PD or	WSP officers are present to support	cleanup			☑ Yes	□ No
rew is	s present and ready to support clean	up			☑ Yes	□ No
	NOT REQUIRED but PROVIDE	ED:				
utrea	ach was provided before the cleanup	(Date:)			☐ Yes	☑ No



b. OBSTRUCTION/HAZARD RESOURCE PLANNING

SITE CREW ASSESSMENT of FIELD CONDITIONS

JOB SITE INSTRUCTIONS			Specifications/Notes
Fall Protection Required	☐ Yes	☑ No	
Waste Hauling to Dump	☑ Yes	□ No	
Waste Hauling to Other Location	☑ Yes	□ No	
Vegetation Pruning	☑ Yes	□ No	
Biohazard Waste	☑ Yes	□ No	
Chemical Waste	☑ Yes	□ No	
EXTERNAL CONTRACTORS	-	Total	Description
Number of Labor Crew		2	Fresh Family
Number of Hazmat Crew		1	
Number of Truck Drivers		1	
Contractors Labor Crew Hours On-Site		3	
INTERNAL CLEAN UP TEAMS	-	Total	Description
Number of Heavy Crew		0	



Heavy Crew Hours On-site	0		
Number of Labor Crew	0		
Labor Crew Hours On-site	0		
STAGING LOCATION			
Date/Time:	Location:		
SITE POSTING PHOTOS			
No Regular Encampment Cle	ean-up: 72-hour Notice		

- Cross Street Signs
- General Photos of the Encampment
- Close up to read post signage
- At a distance to view entire camp
- After Photos

Field Coordinators should take photos and collect photos from the Navigation Officers and store them photos in the appropriate G: Drive folder:



OUTREACH REPORT

The Outreach Coordinator will provide a consolidated report for both pre-engagement and day-of activities of the outreach and Navigation team

Date	T	Lacation	Male Outreach	Female	Non-specific	TOTAL # of People
	Type	Location		Outreach	Gender	Contacted

OBSTRUCTION SITE OCCUPANCY DATA

Date of Inspection	Tents	Structures	Bed Rolls	Vehicles	TOTAL COUNT
7/27/2023	2	0	0	0	2

Field Coordinators are responsible for completing this form as part of the Site Journal. You should log the following -

- Owners who are present and accept storage
- Abandoned property that we are storing
- Abandoned property that we are disposing of and why

Each tent/structure/bedroll/vehicle should occupy one line so we can document if storage was offered, accepted and/or to explain why items were disposed of.

STORAGE TOTALS

Number of Bins	Bikes	Large Luggage Items	Large Items
2	0	0	0

Owner Name OR	Owner	Storage?	Not Storable?	# of	# of	# of	# of Large	Short Description



SITE JOURNAL

Encampment Response Team

Tent/Structure #	Present?		Check All That Apply	Bins	Bikes	Luggage	Items	
T5-JL-0723	Yes	Declined		0	0	0	0	owners- 2 W/M, 30's stated they wanted nothing. All left behind was to be discarded.
T1-JL-0727	No	N/A		0	0	0	0	structure - nothing storable- garbage, syringes empty damaged file cabinet and abandoned scooter inside of structure.
T6-JL-0723	No	Declined		0	0	0	0	W/M 40's stated he wanted nothing. All left behind was to be discarded.
T2-JL-0727	No	N/A		0	0	0	0	structure- nothing storable- moldy furniture and carpets, garbage and rotting food inside of structure.
T8-JL-0723	No	N/A		0	0	0	0	structure- nothing storable- moldy bedding and clothing, moldy mattress inside of structure.



SITE JOURNAL


Encampment Response Team

T4-JL-0727	No	N/A	1	0	0	0	FC was able to retrieve a Picture (looked to be a tribute picture) before encountering a STRONG smell of urine. FC felt it was unsafe to inspect further. stored- 1 picture in frame
T9-JL-0723	No	N/A	0	0	0	0	structure- FC felt this structure was very unstable and unsafe to inspect.
T10-JL-0723	Yes	Declined	0	0	0	0	W/F, 20's stated she wanted nothing. All left behind was to be discarded.
T4-JL-0727	Yes	Declined	0	0	0	0	W/M, 30's stated he wanted nothing. All left behind was to be discarded.
T7-JL-0727	No	N/A	0	0	0	0	structure- nothing storable- moldy bedding and garbage inside of structure.
T3-JL-0727	No	N/A	1	0	0	0	stored- blue tent with poles and 1 hard back book.

Inspection Photos









































































































Clean Up Photos























































































































After Clean Photos

















Posting Photos







