


### **PRINCIPLES OF SEASTAT**

- **1.** Accurate and Timely Information Know what is happening.
- **2. Effective Tactics** Have a plan.
- **3. Rapid Deployment** Do it quickly.
- **4. Relentless Follow-up and Assessment**If it works, do more. If not, do something else.

### **CRIME REDUCTION STRATEGIES**

#### Focus on:

- -Problem Locations
- -Prolific Offenders
- -Repeat and Vulnerable Victims



## CITYWIDE MAJOR CRIME YTD



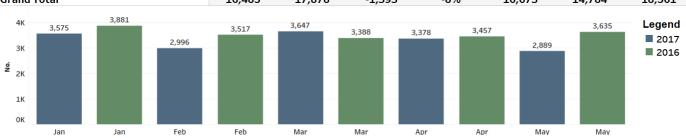
#### **SeaStat Crime Dashboard**

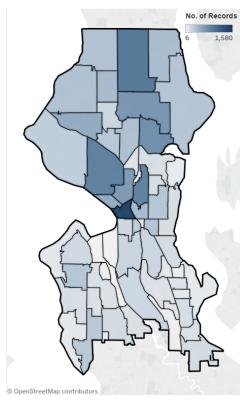
Crime counts are based on the primary offense within a single incident, and <u>do not</u> represent the number of victims, or associated offenses within an incident. Crime data is dynamic and will change based on reporting and investigative updates.



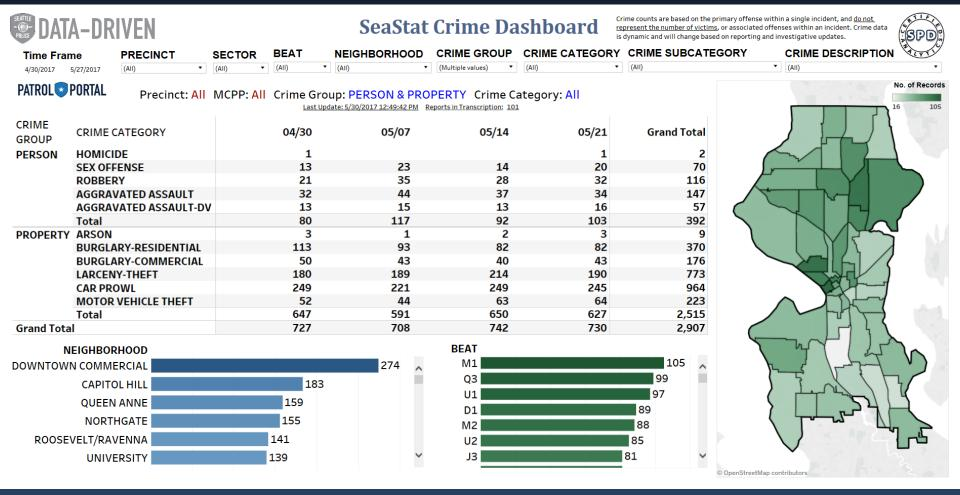
| PRECINCT | SECTOR | BEAT  |   | NEIGHBORHOOD |   | CRIME GROUP       |   | CRIME CATEGORY |   | CRIME SUBCATEGORY | CRIME DESCRIPTION | ALY | IJ |
|----------|--------|-------|---|--------------|---|-------------------|---|----------------|---|-------------------|-------------------|-----|----|
| (AII)    | (AII)  | (AII) | • | (AII)        | • | (Multiple values) | • | (AII)          | • | (All)             | (AII)             | •   |    |

|                    | Precinct: All MC      | CPP: All Crim |          | RSON & PROF<br>2017 12:49:42 PM Re |                 |         | All       |           |
|--------------------|-----------------------|---------------|----------|------------------------------------|-----------------|---------|-----------|-----------|
| CRIME<br>GROUP     | CRIME CATEGORY        | YTD 2017      | YTD 2016 | YTD Amt.<br>Change                 | YTD %<br>Change | 5YR AVG | RANGE MIN | RANGE MAX |
| PERSON             | HOMICIDE              | 6             | 11       | -5                                 | -45%            | 10      | 6         | 15        |
|                    | SEX OFFENSE           | 309           | 342      | -33                                | -10%            | 283     | 248       | 318       |
|                    | ROBBERY               | 622           | 621      | 1                                  | 0%              | 599     | 563       | 636       |
|                    | AGGRAVATED ASSAULT    | 635           | 609      | 26                                 | 4%              | 510     | 443       | 578       |
|                    | AGGRAVATED ASSAULT-DV | 283           | 243      | 40                                 | 16%             | 258     | 228       | 289       |
|                    | Total                 | 1,855         | 1,826    | 29                                 | 2%              | 1,661   | 1,446     | 1,876     |
| PROPERTY           | ARSON                 | 59            | 31       | 28                                 | 90%             | 31      | 25        | 37        |
|                    | BURGLARY-RESIDENTIAL  | 2,004         | 2,239    | -235                               | -10%            | 2,091   | 1,881     | 2,302     |
|                    | BURGLARY-COMMERCIAL   | 975           | 1,014    | -39                                | -4%             | 796     | 658       | 934       |
|                    | LARCENY-THEFT         | 4,532         | 4,894    | -362                               | -7%             | 4,888   | 4,722     | 5,054     |
|                    | CAR PROWL             | 5,733         | 6,220    | -487                               | -8%             | 5,525   | 4,656     | 6,395     |
|                    | MOTOR VEHICLE THEFT   | 1,327         | 1,654    | -327                               | -20%            | 1,680   | 1,343     | 2,017     |
|                    | Total                 | 14,630        | 16,052   | -1,422                             | -9%             | 15,012  | 12,916    | 17,107    |
| <b>Grand Total</b> |                       | 16,485        | 17,878   | -1,393                             | -8%             | 16,673  | 14,784    | 18,561    |





# **CITYWIDE MAJOR CRIME 28 DAY**



# **CITYWIDE SHOTS FIRED YTD**

### DATA-DRIVEN

2017

Precinct

▼ (AII)

Beat

▼ (AII)

#### SeaStat Shots Fired Dashboard

Last Update: 5/29/17

Shots Fired include injury and non-injury firearm-related incidents. Shootings are firearm-related incidents that resulted in injury or death. Self-inflicted and officer-involved shootings are not included. Report inception: 2012.



Shots Fired Report

