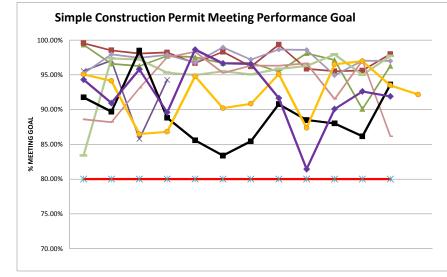
		191	245	265	257	276	305	280	278	269	299	245	267	3177
	Simple	JAN	FEB	MAR	APR	MAY	JUN	JUL	AUG	SEP	OCT	NOV	DEC	TOTAL
2018	Number of Simple Construction permit													
	(Field/Full, ex furnace, curb cut)													
	applications receiving initial review within													
	48 hours	95.57%	97.07%	85.78%	94.29%									92.76%
	Number of Simple Construction permit													
	(Field/Full, ex furnace, curb cut) applications receiving initial review within													
2017	48 hours	99.34%	96.60%	96.28%	97.71%	97.55%	96.68%	96.74%	95.48%	98.12%	97.14%	90.08%	96.28%	96.42%
2011	Number of Simple Construction permit	0010170	0010070	00.2070	011170	0110070	0010070	0011170	0011070	0011270		0010070	00.2070	0011270
	(Field/Full,ex furnace, curb cut)													
2016	applications filed by month	99.55%	98.53%	98.06%	98.23%	96.68%	98.31%	96.20%	99.34%	95.88%	95.53%	95.62%	97.99%	97.48%
	Number of Simple Construction permit													
	(Field/Full, ex furnace, curb cut)													
2015	applications completing initial review	95.20%	97.95%	97.44%	97.89%	96.76%	98.96%	97.20%	98.65%	98.59%	94.95%	97.02%	97.01%	97.33%
	Number of Simple Construction permit													
	(Field/Full, ex furnace, curb cut) applications receiving initial review within													
2014	48 hours	83.38%	97.36%	97.21%	95.31%	94.98%	95.51%	95.07%	95.86%	96.28%	97.94%	95.00%	97.70%	94.87%
	Number of Simple Construction permit													
	(Field/Full, ex furnace, curb cut)													
2013	applications completing initial review	88.6%	88.2%	93.1%	97.5%	98.3%	95.3%	96.3%	96.3%	96.7%	91.5%	97.1%	86.2%	94.0%
	Number of Simple Construction permit													
	(Field/Full,ex furnace, curb cut)													
2012	applications filed by month	91.76%	89.71%	98.50%	88.81%	85.58%	83.39%	85.44%	90.80%	88.51%	88.01%	86.15%	93.61%	89.07%
	Number of Simple Construction permit													
2011	(Field/Full, ex furnace, curb cut) applications completing initial review	95.07%	94.14%	86.49%	86.81%	94.80%	90.21%	90.85%	95.11%	87.36%	96.52%	96.97%	93.49%	92.17%
2011	Number of Simple Construction permit	95.07%	94.14%	00.49%	00.01%	94.00%	90.21%	90.03%	95.11%	01.30%	90.32%	90.97%	93.49%	92.17%
	(Field/Full, ex furnace, curb cut)													
	applications receiving initial review within													
2010	48 hours	94.31%	90.95%	95.79%	89.60%	98.64%	96.66%	96.56%	91.67%	81.44%	90.08%	92.61%	91.90%	92.72%
	GOAL	80.00%	80.00%	80.00%	80.00%	80.00%	80.00%	80.00%	80.00%	80.00%	80.00%	80.00%	80.00%	80.00%



2017 Number of Simple Construction permit (Field/Full, ex furnace, curb cut) applications receiving initial review within 48 hours

== 2016 Number of Simple Construction permit (Field/Full,ex furnace, curb

cut) applications filed by month 2015 Number of Simple Construction permit (Field/Full, ex furnace, curb cut) applications completing initial review

2014 Number of Simple Construction permit (Field/Full, ex furnace, curb cut) applications receiving initial review within 48 hours

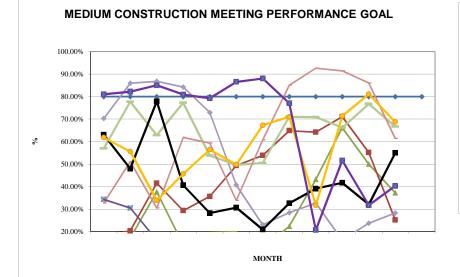
2013 Number of Simple Construction permit (Field/Full, ex furnace, curb cut) applications completing initial review

2012 Number of Simple Construction permit (Field/Full,ex furnace, curb cut) applications filed by month

2011 Number of Simple Construction permit (Field/Full, ex furnace, curb cut) applications completing initial review

2010 Number of Simple Construction permit (Field/Full, ex furnace, curb cut) applications receiving initial review within 48 hours 94.31% 90.95%

	Medium	JAN	FEB	MAR	APR	MAY	JUN	JUL	AUG	SEP	ост	NOV	DEC	TOTAL
	% of Medium Construction permit (Full +)													
0040	applications receiving initial review within			10.150	00 000/ t									
2018	2 weeks (target= 80% within 2 weeks)	34.30%	30.48%	16.15%	20.68% *									24.6
	% of Medium Construction permit (Full +)													
	applications receiving initial review within													
2017	2 weeks (target= 80% within 2 weeks)	11.55%	17.10%	37.64%	14.04%	19.71%	19.94%	12.35%	22.37%	43.17%	66.19%	50.00%	37.18%	28.0
	% of Medium Construction permit (Full +)													
2016	applications receiving initial review within 2 weeks (target= 80% within 2 weeks)	18.46%	20.30%	41.49%	29.29%	35.59%	49.33%	53.87%	64.86%	64.18%	71.07%	55.13%	25.14%	44.
2010	2 weeks (largel= 60% within 2 weeks)	10.40%	20.30%	41.49%	29.29%	35.59%	49.33%	53.67%	04.00%	04.10%	/1.0/%	55.13%	23.14%	44.4
	% of Medium Construction permit (Full +)													
	applications receiving initial review within													
2015	2 weeks (target= 80% within 2 weeks)	70.27%	85.96%	86.78%	84.25%	72.95%	40.68%	23.03%	28.38%	32.66%	16.18%	23.70%	28.27%	48.0
	% of Medium Construction permit (Full +) applications receiving initial review within													
2014	2 weeks (target= 80% within 2 weeks)	56.96%	77.73%	62.83%	77.27%	53.79%	49.65%	50.45%	71.06%	70.86%	66.21%	76.74%	66.67%	64.1
2014		00.0070		02.0070	11.2170	00.1070	40.0070	00.4070	11.0070	10.0070	00.2170	10.1470	00.0170	04.
	% of Medium Construction permit (Full +)													
	applications receiving initial review within													
2013	2 weeks (target= 80% within 2 weeks)	32.69%	51.10%	30.43%	61.84%	59.33%	33.80%	60.80%	85.03%	92.65%	91.46%	86.02%	61.37%	64.0
	No (Madium Operationality and the second (Caller)													
	% of Medium Construction permit (Full +) applications receiving initial review within													
2012	2 weeks (target= 80% within 2 weeks)	63.04%	47.95%	77.93%	40.60%	28.21%	30.65%	20.90%	32.62%	39.08%	41.67%	32.02%	54.97%	40.0
2012									01.01/0			01101/0		
	% of Medium Construction permit (Full +)													
	applications receiving initial review within													
2011	2 weeks (target= 80% within 2 weeks)	61.81%	55.56%	33.83%	45.60%	56.44%	49.79%	67.25%	71.00%	31.68%	71.34%	81.08%	68.70%	57.5
	% of Medium Construction permit (Full +) applications receiving initial review within													
2010	2 weeks (target= 80% within 2 weeks)	81.06%	82.22%	85.03%	80.93%	79.31%	86.57%	88.06%	77.06%	20.69%	51.57%	31.67%	40.26%	69.
	GOAL	80.00%	80.00%	80.00%	80.00%	80.00%	80.00%	80.00%	80.00%	80.00%	80.00%	80.00%	80.00%	80.
	* 78.2% in 4 weeks	00.0070	00.0070	00.0070	00.0070	00.0070	00.0070	00.0070	00.0070	00.0070	00.0070	00.0070	00.0070	

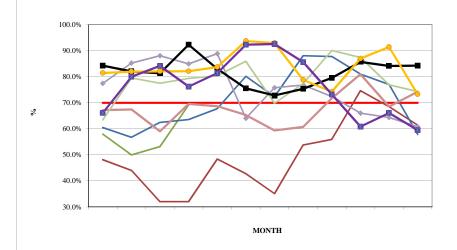




- 2018 % of Medium Construction permit (Full +) applications receiving initial review within 2 weeks (target= 80% within 2 weeks) -
- 2017 % of Medium Construction permit (Full +) applications receiving initial review within 2 weeks (target= 80% within 2 weeks) 2016 % of Medium Construction permit (Full +) applications receiving
- initial review within 2 weeks (target= 80% within 2 weeks) 2015 % of Medium Construction permit (Full +) applications receiving initial review within 2 weeks (target= 80% within 2 weeks)
- 2014 % of Medium Construction permit (Full +) applications receiving initial review within 2 weeks (target= 80% within 2 weeks)
- =2013 % of Medium Construction permit (Full +) applications receiving initial review within 2 weeks (target= 80% within 2 weeks)
- 2012 % of Medium Construction permit (Full +) applications receiving initial review within 2 weeks (target= 80% within 2 weeks)
- 2011 % of Medium Construction permit (Full +) applications receiving initial review within 2 weeks (target= 80% within 2 weeks)
- 2010 % of Medium Construction permit (Full +) applications receiving initial review within 2 weeks (target= 80% within 2 weeks) ~~

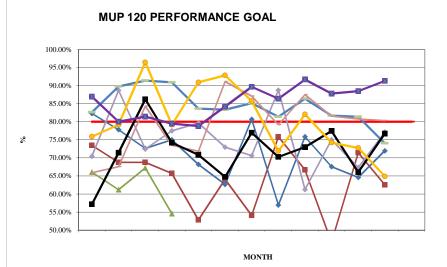
	Complex	JAN	FEB	MAR	APR	MAY	JUN	JUL	AUG	SEP	OCT	NOV	DEC	TOTAL
2018	Number of Complex Construction permit (Full C) completing initial review within 8 weeks (target= 90% within 8 weeks)	58.01%	50.00%	53.18%	69.23%									57.31%
2017	Number of Complex Construction permit (Full C) completing initial review within 8 weeks (target= 90% within 8 weeks)	48.18%	44.04%	32.07%	32.12%	48.45%	42.79%	35.17%	53.80%	56.00%	74.66%	68.49%	61.45%	49.68%
2016	Number of Complex Construction permit (Full C) completing initial review within 8 weeks (target= 90% within 8 weeks)	60.53%	56.78%	62.50%	63.58%	67.74%	80.14%	72.37%	88.08%	87.76%	81.02%	77.00%	57.89%	71.28%
2015	Number of Complex Construction permit (Full C) completing initial review within 8 weeks (target= 90% within 8 weeks)	77.46%	85.27%	88.10%	84.92%	88.89%	64.07%	75.81%	76.82%	72.41%	66.06%	64.36%	60.80%	74.419
2014	Number of Complex Construction permit (Full C) completing initial review within 8 weeks (target= 90% within 8 weeks)	67.22%	67.44%	59.06%	69.60%	68.69%	65.32%	59.40%	60.78%	71.76%	80.98%	68.53%	74.25%	67.76
2013	Number of Complex Construction permit (Full C) completing initial review within 8 weeks (target= 90% within 8 weeks)	63.48%	79.55%	77.55%	79.37%	80.42%	85.92%	69.83%	77.42%	90.08%	87.39%	76.92%	74.36%	78.64
2012	Number of Complex Construction permit (Full C) completing initial review within 8 weeks (target= 90% within 8 weeks)	84.29%	82.09%	81.36%	92.31%	83.08%	75.58%	72.82%	75.37%	79.57%	85.71%	84.16%	84.29%	81.299
2011	Number of Complex Construction permit (Full C) completing initial review within 8 weeks (target= 90% within 8 weeks)	81.43%	81.97%	82.09%	82.14%	83.70%	93.69%	92.96%	78.82%	74.24%	86.96%	91.38%	73.26%	83.70
2010	Number of Complex Construction permit (Full C) applications completing initial review within 6 weeks (target= 70% within 6 weeks)	66.10%	80.00%	84.13%	76.25%	81.40%	92.31%	92.54%	85.60%	73.24%	60.87%	66.10%	59.52%	77.35
	GOAL	70.0%	70.0%	70.0%	70.0%	70.0%	70.0%	70.0%	70.0%	70.0%	70.0%	70.0%	70.0%	70.0


COMPLEX CONSTRUCTION MEETING GOALS



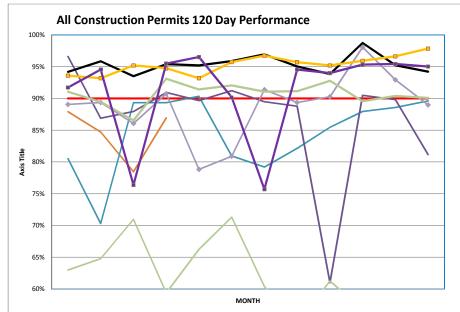
GOAL 2018 Number of Complex Construction permit (Fall C) completing initial review within 8 weeks (target= 90% within 8 weeks) 2017 Number of Complex Construction permit (Fall C) completing initial review within 8 weeks (target= 90% within 8 weeks) 2016 Number of Complex Construction permit (Fall C) completing initial review within 8 weeks (target= 90% within 8 weeks) 2015 Number of Complex Construction permit (Fall C) completing initial review within 8 weeks (target= 90% within 8 weeks) 2014 Number of Complex Construction permit (Fall C) completing initial review within 8 weeks (target= 90% within 8 weeks) 2014 Number of Complex Construction permit (Fall C) completing initial review within 8 weeks (target= 90% within 8 weeks) 2012 Number of Complex Construction permit (Fall C) completing initial review within 8 weeks (target= 90% within 8 weeks) 2012 Number of Complex Construction permit (Fall C) completing initial review within 8 weeks (target= 90% within 8 weeks) 2011 Number of Complex Construction permit (Fall C) completing initial review within 8 weeks (target= 90% within 8 weeks) 2011 Number of Complex Construction permit (Fall C) completing initial review within 8 weeks (target= 90% within 8 weeks) 2010 Number of Complex Construction permit (Fall C) campleting initial review within 8 weeks (target= 90% within 8 weeks) 2010 Number of Complex Construction permit (Fall C) campleting initial review within 8 weeks (target= 90% within 8 weeks) 2010 Number of Complex Construction permit (Fall C) campleting initial review within 6 weeks (target= 70% within 6 weeks)

	MUP	JAN	FEB	MAR	APR	MAY	JUN	JUL	AUG	SEP	OCT	NOV	DEC	TOTAL
	% of applications for master Use Permits													
	receiving a published decision within 120													
	days (chess clock) (target = 80% within													
	120 days)	66.04%	61.19%	67.21%	54.55%									62.29%
	% of applications for master Use Permits receiving a published decision within 120													
	days (chess clock) (target = 80% within													
	120 days)	73.44%	68.75%	68.75%	65.71%	52.83%	64.06%	54.05%	75.81%	66.67%	46.67%	71.43%	62.50%	64.36%
	% of applications for master Use Permits													
	receiving a published decision within 120													
	days (chess clock) (target = 80% within													
	120 days)	82.26%	77.78%	72.60%	75.00%	68.18%	62.65%	80.65%	56.94%	75.82%	67.57%	64.58%	71.96%	71.179
	% of applications for master Use Permits													
	receiving a published decision within 120 days (chess clock) (target = 80% within													
	120 days)	70.45%	88.68%	72.41%	77.46%	79.66%	72.94%	70.59%	88.71%	61.22%	75.00%	67.27%	77.11%	75.35
	% of applications for master Use Permits	70.45%	00.00%	72.41%	11.40%	79.00%	12.94%	70.59%	00.71%	01.22%	75.00%	07.27%	11.11%	75.35
	receiving a published decision within 120													
	days (chess clock) (target = 80% within													
2014	120 days)	82.6%	89.7%	91.4%	90.9%	83.6%	83.3%	85.1%	81.4%	86.4%	81.7%	81.4%	74.0%	84.29
	% of applications for master Use Permits													
	receiving a published decision within 120													
	days (chess clock) (target = 80% within													
	120 days) % of applications for master Use Permits	65.85%	67.57%	84.31%	73.47%	71.79%	91.11%	87.10%	79.17%	87.50%	81.54%	80.77%	80.30%	79.76
	% of applications for master Use Permits receiving a published decision within 120													
	days (chess clock) (target = 80% within													
	120 days)	57.14%	71.43%	86.21%	74.19%	70.83%	64.71%	76.92%	70.27%	72.97%	77.42%	66.00%	76.74%	71.68
	% of applications for master Use Permits						•							
	receiving a published decision within 120													
	days (chess clock) (target = 80% within													
	120 days)	75.86%	79.17%	96.43%	79.17%	90.91%	92.86%	85.71%	71.88%	82.05%	74.19%	72.73%	64.86%	79.94
	% of applications for master Use Permits													
	receiving a published decision within 120													
	days (chess clock) (target = 80% within 120 days)	00.0004	00.000/	04 409/	70 409/	70 70%	04.0494	00.000/	00.000/	04.070/	07.000/	00.400/	04.009/	05.044
		86.96%	80.00%	81.40%	79.49%	78.79%	84.21%	89.66%	86.36%	91.67%	87.80%	88.46%	91.30%	85.31
	GOAL	80.00%	80.00%	80.00%	80.00%	80.00%	80.00%	80.00%	80.00%	80.00%	80.00%	80.00%	80.00%	80.00%





	INTAKE TO ISSUE DAYS	JAN	FEB	MAR	APR	MAY	JUN	JUL	AUG	SEP	OCT	NOV	DEC	TOTAL
	% of construction permits issued within 120													
2018	days (target = 90%; within 120 days)	87.91%	84.72%	78.46%	86.93%									84.25%
	% of construction permits issued within 120													
2017	days (target = 90%; within 120 days)	80.52%	70.31%	89.33%	89.34%	90.34%	80.93%	79.20%	82.16%	85.46%	87.96%	88.59%	89.61%	84.41%
	% of construction permits issued within 120													
2016	days (target = 90%; within 120 days)	96.59%	86.89%	87.94%	90.95%	89.66%	91.22%	89.48%	88.77%	60.99%	90.48%	89.81%	81.17%	86.80%
	% of construction permits issued within 120													
	days (target = 90%; within 120 days)	89.06%	89.36%	86.05%	90.74%	78.83%	80.90%	91.38%	89.36%	90.27%	98.08%	92.93%	88.98%	88.49%
	% of construction permits issued within 120													
-	days (target = 90%; within 120 days)	91.06%	89.47%	86.53%	93.11%	91.42%	92.06%	91.06%	91.15%	92.78%	89.55%	90.38%	90.10%	90.76%
	% of construction permits issued within 120													
	days (target = 90%; within 120 days)	62.98%	64.76%	70.96%	59.38%	66.22%	71.30%	60.42%	54.75%	61.26%	56.83%	55.09%	55.34%	61.31%
	% of construction permits issued within 120													
	days (target = 90%; within 120 days)	94.20%	95.86%	93.51%	95.41%	95.19%	95.87%	96.93%	95.04%	93.84%	98.74%	95.23%	94.21%	95.42%
	% of construction permits issued within 120													
-	days (target = 90%; within 120 days)	93.60%	93.19%	95.21%	94.76%	93.19%	95.74%	96.74%	95.71%	95.19%	95.93%	96.64%	97.84%	95.33%
	% of construction permits issued within 120													
2010	days (target = 90%; within 120 days)	91.72%	94.55%	76.39%	95.48%	96.53%	90.18%	75.70%	94.54%		95.33%	95.43%	95.02%	90.85%
	GOAL	90%	90%	90%	90%	90%	90%	90%	90%	90%	90%	90%	90%	90%



GOAL

2018 % of construction permits issued within 120 days (target = 90%; within 120 days)

2017 % of construction permits issued within 120 days (target = 90%; within 120 days)

2016 % of construction permits issued within 120 days (target = 90%; within 120 days)

2015 % of construction permits issued within 120 days (target = 90%; within 120 days)

2014 % of construction permits issued within 120 days (target = 90%; within 120 days)

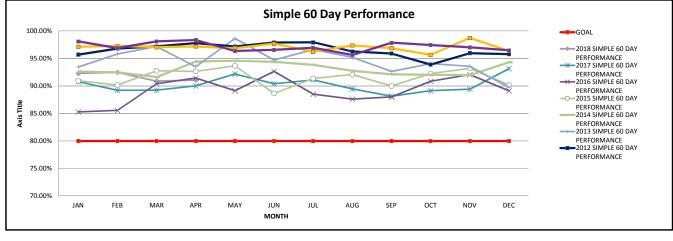
2013 % of construction permits issued within 120 days (target = 90%; within 120 days)

2012 % of construction permits issued within 120 days (target = 90%; within 120 days)

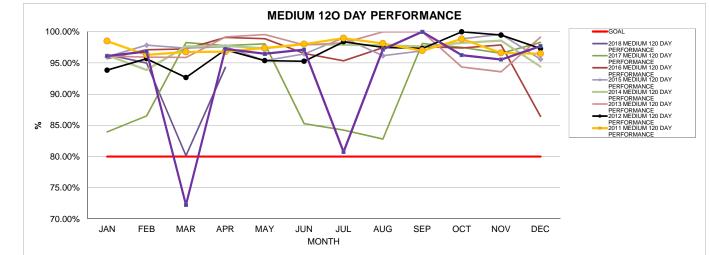
2011 % of construction permits issued within 120 days (target = 90%; within 120 days)

2010 % of construction permits issued within 120 days (target = 90%; within 120 days)

SIMPLE	60 DAY PERFORMANCE	JAN	FEB	MAR	APR	MAY	JUN	JUL	AUG	SEP	ост	NOV	DEC
	GOAL	80.00%	80.00%	80.00%	80.00%	80.00%	80.00%	80.00%	80.00%	80.00%	80.00%	80.00%	80.00%
2018	SIMPLE 60 DAY PERFORMANCE	92.27%	92.46%	90.88%	91.06%								
2017	SIMPLE 60 DAY PERFORMANCE	90.77%	89.21%	89.23%	90.02%	92.17%	90.40%	91.10%	89.45%	88.13%	89.14%	89.42%	93.15%
2016	SIMPLE 60 DAY PERFORMANCE	85.29%	85.56%	90.40%	91.43%	89.14%	92.65%	88.50%	87.61%	88.02%	90.85%	92.06%	89.12%
2015	SIMPLE 60 DAY PERFORMANCE	90.94%	90.15%	92.75%	92.64%	93.66%	88.64%	91.35%	92.07%	90.00%	92.27%	93.20%	90.16%
2014	SIMPLE 60 DAY PERFORMANCE	92.60%	92.45%	91.62%	94.44%	94.57%	94.36%	93.82%	92.74%	92.12%	92.01%	91.97%	94.31%
2013	SIMPLE 60 DAY PERFORMANCE	93.44%	95.81%	97.17%	93.51%	98.63%	94.72%	96.59%	95.20%	92.62%	94.06%	93.57%	89.75%
2012	SIMPLE 60 DAY PERFORMANCE	95.70%	96.79%	97.19%	97.78%	97.16%	97.90%	97.94%	96.27%	95.90%	93.89%	95.95%	95.78%
2011	SIMPLE 60 DAY PERFORMANCE	97.11%	97.29%	97.04%	97.17%	96.86%	97.68%	96.21%	97.37%	96.85%	95.66%	98.74%	96.36%
2010	SIMPLE 60 DAY PERFORMANCE	98.08%	96.86%	98.09%	98.35%	96.34%	96.56%	96.93%	95.63%	97.85%	97.43%	97.01%	96.48%
2009	SIMPLE 60 DAY PERFORMANCE	93.16%	97.03%	95.75%	94.85%	97.73%	95.67%	96.47%	96.76%	98.02%	96.37%	95.11%	96.86%
2008	SIMPLE 60 DAY PERFORMANCE	87.13%	84.54%	87.95%	90.16%	88.86%	91.24%	91.44%	91.84%	90.18%	89.49%	93.31%	90.00%



MEDIUM	120 DAY PERFORMANCE	JAN	FEB	MAR	APR	MAY	JUN	JUL	AUG	SEP	ОСТ	NOV	DEC
	GOAL	80.00%	80.00%	80.00%	80.00%	80.00%	80.00%	80.00%	80.00%	80.00%	80.00%	80.00%	80.00%
2018	MEDIUM 120 DAY PERFORMANCE	96.34%	94.97%	80.13%	94.29%								
2017	MEDIUM 120 DAY PERFORMANCE	83.96%	86.52%	98.27%	97.77%	98.06%	85.27%	84.25%	82.82%	98.13%	97.50%	96.54%	98.30%
2016	MEDIUM 120 DAY PERFORMANCE	95.71%	97.12%	97.24%	99.10%	98.89%	96.51%	95.33%	97.44%	97.62%	97.39%	97.89%	86.44%
2015	MEDIUM 120 DAY PERFORMANCE	95.98%	97.85%	97.37%	97.61%	95.37%	96.45%	99.04%	96.15%	96.93%	98.85%	99.60%	95.60%
2014	MEDIUM 120 DAY PERFORMANCE	96.23%	93.89%	97.66%	97.73%	97.34%	98.01%	97.90%	97.82%	97.64%	98.21%	98.58%	94.42%
2013	MEDIUM 120 DAY PERFORMANCE	96.11%	95.94%	95.88%	99.17%	99.55%	97.87%	98.23%	100.00%	100.00%	94.35%	93.60%	99.13%
2012	MEDIUM 120 DAY PERFORMANCE	93.85%	95.68%	92.67%	97.10%	95.38%	95.27%	98.40%	97.50%	97.33%	100.00%	99.46%	97.32%
2011	MEDIUM 120 DAY PERFORMANCE	98.50%	96.30%	96.75%	96.79%	97.39%	98.02%	98.97%	98.12%	96.97%	98.85%	96.60%	96.48%
2010	MEDIUM 120 DAY PERFORMANCE	96.12%	96.84%	72.26%	97.24%	96.48%	97.13%	80.74%	97.19%	100.00%	96.25%	95.54%	97.69%



COMPLEX	120 DAY PERFORMANCE	JAN	FEB	MAR	APR	MAY	JUN	JUL	AUG	SEP	OCT	NOV	DEC
	GOAL	80.00%	80.00%	80.00%	80.00%	80.00%	80.00%	80.00%	80.00%	80.00%	80.00%	80.00%	80.00%
2018	COMPLEX 120 DAY PERFORMANCE	61.83%	51.47%	47.37%	57.58%								
2017	COMPLEX 120 DAY PERFORMANCE	39.53%	43.09%	72.67%	74.29%	71.05%	52.30%	42.59%	48.32%	60.41%	59.66%	59.50%	71.14%
2016	COMPLEX 120 DAY PERFORMANCE	75.29%	80.89%	67.70%	75.54%	74.43%	78.16%	76.87%	68.16%	77.65%	75.36%	60.36%	58.82%
2015	COMPLEX 120 DAY PERFORMANCE	68.00%	77.19%	62.03%	75.00%	67.23%	79.10%	74.27%	70.06%	77.06%	80.15%	82.93%	77.709
2014	COMPLEX 120 DAY PERFORMANCE	78.23%	76.98%	82.07%	77.37%	71.11%	83.10%	68.64%	72.30%	82.35%	73.48%	76.60%	80.99
2013	COMPLEX 120 DAY PERFORMANCE	78.49%	70.09%	75.00%	71.32%	80.43%	70.10%	77.30%	100.00%	100.00%	67.91%	83.02%	73.10
2012	COMPLEX 120 DAY PERFORMANCE	77.65%	76.27%	75.73%	72.46%	79.07%	81.01%	83.93%	74.77%	69.39%	100.00%	78.22%	81.259
2011	COMPLEX 120 DAY PERFORMANCE	69.62%	63.77%	77.03%	75.24%	66.67%	81.74%	81.58%	79.31%	71.43%	77.08%	85.92%	86.279
2010	COMPLEX 120 DAY PERFORMANCE	64.63%	77.78%	80.30%	69.84%	87.18%	56.15%	58.65%	77.32%	67.39%	82.93%	84.48%	78.16

