




# PREPARING SEATTLE CITY LIGHT FOR CLIMATE CHANGE

Crystal Raymond, Climate Change Strategic Advisor, Environmental <u>Affairs and Real Estate</u>

Lynn Best, Director, Environmental Affairs and Real Estate

## Strategic Plan: Climate Initiative

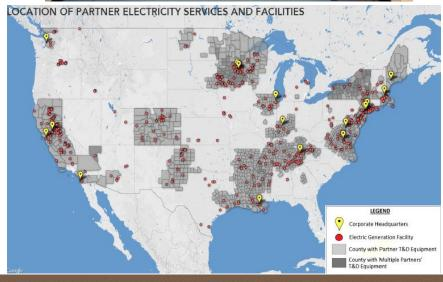
- Climate change adaptation strategic advisor position
- 2. Research climate change impacts on the utility
- 3. Develop a utility-wide adaptation plan



# Department of Energy Partnership for Energy Sector Climate Resilience

- 1. Established between DOE and 18 electric utilities (April 2015)
- 2. Submit Climate Change Vulnerability Assessment (February 2016)
- 3. Submit Resilience Strategy (October 2016)



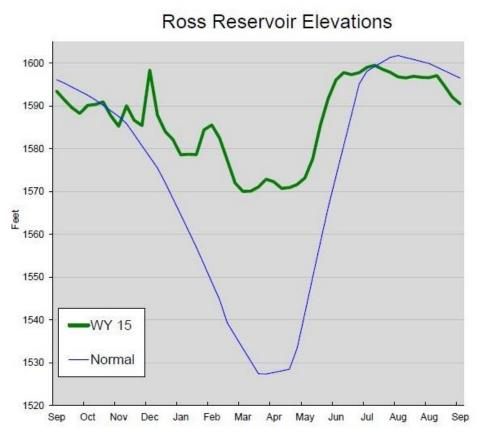


# Why Prepare for Climate Change Now?

- Climate change is happening now.
- Impacts are expected to intensify.
- Decisions are being made today that will shape infrastructure and resources for decades.
- More cost-effective to prepare now.

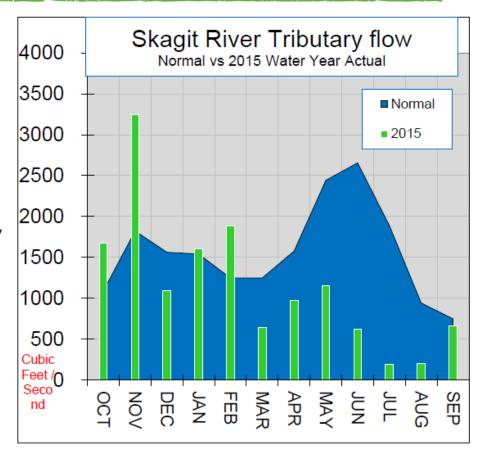
#### Ross Operations: Water Year 2015

- High winter inflows and Fishery operations kept Ross Lake above normal elevations
- Reservoir fell 2' short of full and began drafting to protect Steelhead nests 2 months early
- Warmer temperatures, lower electricity demand in winter



#### Summer 2015

- Ross inflow second driest in 106 years of history
- Newhalem to Marblemount Tributary flow was the lowest ever recorded



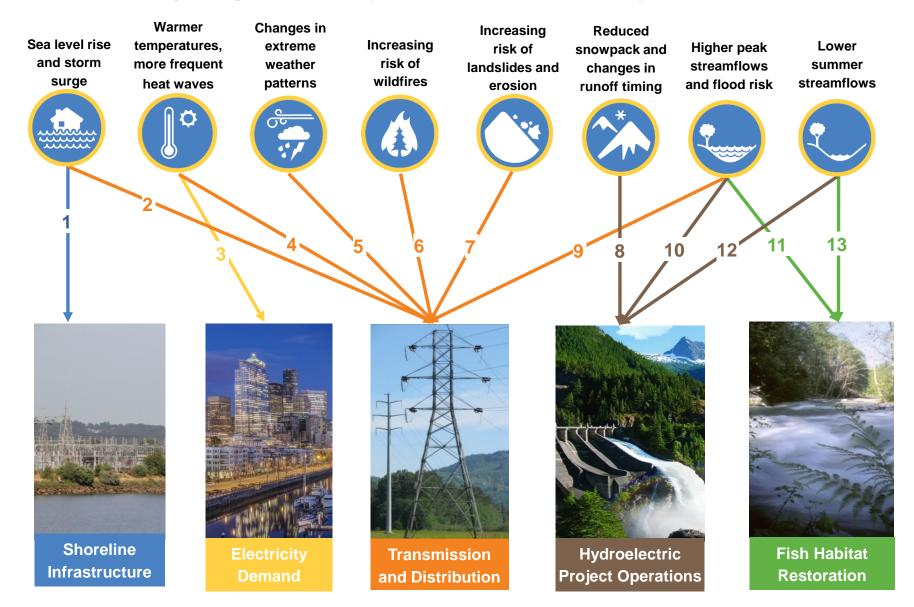
## Then this happened....

#### Goodell Fire, Newhalem Washington, August 2015



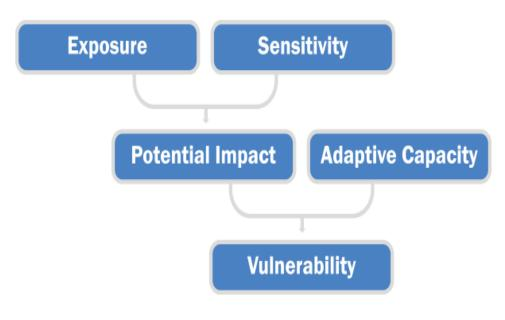


# Seattle City Light: Adaptation Plan Scope



#### Vulnerability Assessment: How is the Utility at Risk?

**Mission: Seattle City Light** is dedicated to exceeding our customers' expectations in producing and delivering <u>environmentally</u> responsible, safe, lowcost, and reliable power.



# Example of Vulnerability Assessment

Table 5.2 Summary of vulnerability and potential magnitude of climate change impacts to Seattle City Light

			Vulnerability		Potential Magnitude** of Impact to				
Utility Function	Impacts Caused by Climate Change*	Time	Exposure	Sensitivity	Capacity to Adapt	Financial Cost	Safety	Reliability	Environmental Responsibility
Shoreline Infrastructure	Tidal flooding due to higher storm surge and sea level rise	2030	0	•	•	Low	_	_	Low
		2050				Mod	_	_	Low
Transmission and distribution	Tidal flooding and salt water corrosion due to higher storm surge and sea level rise	2030	0	0	•	Low	_	Low	-
		2050	•			Low	-	Low	_
	Reduced transmission capacity due to warmer temperatures	2030	•	0	0	Low	_	Low	_
		2050	•			Low	_	Low	_
	More frequent outages and damage to transmission and distribution equipment due to changes in extreme weather**	2030	0	•	•	Low	Low	Low	_
		2050	0			Low	Low	Low	_
	More damage and interruptions of transmission and generation due to wildfire risk	2030	•	•	•	High	High	Med	_
		2050	•			High	High	Med	_
			i	i			i	i	

# Hydroelectric Project Operations: Key Impacts




Less snowpack and earlier snowmelt will affect seasonal operations



Higher peak streamflow may increase spilling at hydroelectric projects – lost generation and impacts on fish




Lower streamflow in summer may make it more difficult to meet instream flows for fish and reservoir elevations for recreation



## Hydroelectric Project Operations: Adaptation Actions

- Analyze and model climate change impacts on hydropower supply in the Integrated Resource Plan
- Collaborate with stakeholders to address climate change impacts during relicensing
- Continue to collaborate with researchers to better understand changes in streamflow and impacts on fish



#### **Electricity Demand: Key Impacts**



Seasonal changes in electricity demand



Higher electricity demand for cooling could cause summer peaks to approach winter peaks in areas with high commercial loads



Lower electricity demand for heating in winter could reduce retail revenue and have financial impacts on the utility



## **Electricity Demand: Adaptation Actions**

- Model climate change impacts on demand in the Integrated Resource Plan
- Improve demand forecasting to better account for temperature effects
- Assess financial impacts on the utility of lower retail sales in winter
- Collaborate with researchers to understand potential changes in airconditioning use in the residential sector



#### Transmission and Distribution: Key Impacts



Slower outage restoration times due to heavy precipitation and urban flooding



Increased risk of wildfires causing damage to and interruptions of transmission lines and generation facilities



Increased risk of landslides damaging transmission towers and access roads



Increased risk of riverine flood damage to transmission towers and access roads located in floodplains



#### Transmission and Distribution: Adaptation Actions

- Upgrade infrastructure after events to be more resilient or through FEMA hazard mitigation planning
- Collaborate with adjacent landowners to reduce vegetation and wildfire risk near hydroelectric projects
- Continue to collaborate with researchers to better understand the increasing risk of natural hazards





#### **OUR VISION**

To set the standard—to deliver the best customer service experience of any utility in the nation.

#### **OUR MISSION**

Seattle City Light is dedicated to exceeding our customers' expectations in producing and delivering environmentally responsible, safe, low-cost and reliable power.

#### **OUR VALUES**

Excellence, Accountability, Trust and Stewardship.

