GARBAGE REPORT

Seattle Public Utilities, Economic Services Section Report Date: April 4, 2017

Total City Tonnage Breakdown

Phone: (206) 684-4143

Self Haul¹ Q4 Self Haul Cars ² 2016 Cumulative Self Haul Cars:		486 Tons 2,236 Tons		increase vs. same period in 2015 increase vs. same period in 2015
Q4 Self Haul Trucks ³ : 2016 Cumulative Self Haul Trucks:		15,222 Tons 63,517 Tons		increase vs. same period in 2015 increase vs. same period in 2015
2016 Cumulative Self Haul Cars & T	rucks:	65,753 Tons	7.9%	increase vs. same period in 2015
Residential				
Q4 Single Family:		13,761 Tons	3.2%	increase vs. same period in 2015
2016 Cumulative Single Family:		54,067 Tons	2.9%	increase vs. same period in 2015
Q4 Multi Family:		12,143 Tons		decrease vs. same period in 2015
2016 Cumulative Multi Family:		49,668 Tons	0.5%	increase vs. same period in 2015
Q4 Total Residential:		25,904 Tons		decrease vs. same period in 2015
2016 Cumulative Total Residential:	1	03,735 Tons	1.7%	increase vs. same period in 2015
Commercial				
Q4 Commercial:		35,348 Tons		decrease vs. same period in 2015
2016 Cumulative Commercial:	1:	38,805 Tons	0.5%	decrease vs. same period in 2015
Total Tons Collected			0.50	
Q4 Total Collected:		77,260 Tons		increase vs. same period in 2015
2016 Cumulative Total Collected:	3	08,293 Tons	1.9%	increase vs. same period in 2015
Total Tons Delivered To Arlington			0.0.0/	
Q4 Total Delivered:		77,017 Tons		increase vs. same period in 2015
2016 Cumulative Total Delivered:	3	07,626 Tons	1.7 %	increase vs. same period in 2015
Selected Statistics				
Average Monthly Pounds Garbage C	collected per	Household YIL)	
Single Family Customers: (4 or less dwelling units)	53 lbs/hh	(181,940 hhs)	0.2%	% increase vs same period in 2015
Multi Family Customers (5 or more dwelling units)	56 lbs/hh	(156,527 hhs)	0.9%	b decrease vs same period in 2015

Recycling & Disposal Station Self Haul Garbage Rates⁵

<u>Cars</u>: \$30.00 per trip <u>Trucks</u>: \$145.00 per ton (\$30.00 minimum)

¹ The North Recycle & Disposal Station re-opened Nov 28, 2016 after a rebuild.

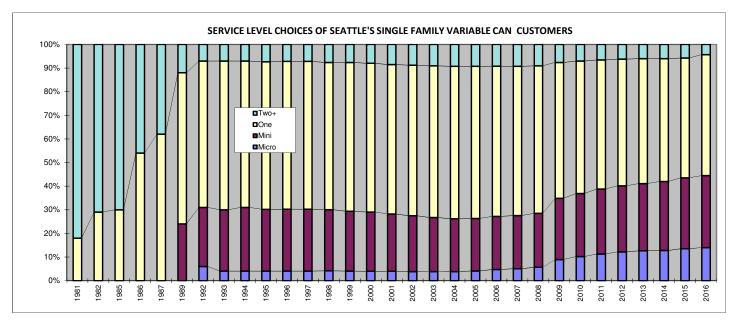
² Beginning Feb 2014 car trips are weighed. Prior to Feb 2014, car weights were calculated based on composition study results. Average weighed car trips were 280 pounds/car for Q1 2014 as compared to 480.8 pounds/car that were used from 2009 to present based on the 2008 waste composition study.

³ An estimated 38% of the self-haul truck tons are commercial according to a waste stream sampling study conducted in 2012.

⁴ Total tons collected not equal to total tons delivered due to operational factors.

⁵ Vans & pickup trucks pay the per ton truck rate.

Variable Can Service Levels for Single Family Can Customers



	Micro	Mini	One	Two+
1981			18.00%	82.00%
1982			29.00%	71.00%
1985			30.00%	70.00%
1986			54.00%	46.00%
1987			62.00%	38.00%
1989		24.00%	64.00%	12.00%
1992	6.00%	25.00%	62.00%	7.00%
1993	4.00%	26.00%	63.00%	7.00%
1994	4.00%	27.00%	62.00%	7.00%
1995	4.06%	26.15%	62.44%	7.35%
1996	4.04%	26.23%	62.59%	7.14%
1997	4.04%	26.23%	62.59%	7.14%
1998	4.16%	25.88%	62.35%	7.61%
1999	4.06%	25.60%	63.62%	7.72%
2000	3.93%	25.08%	63.02%	7.97%
2001	3.96%	24.24%	63.32%	8.49%
2002	3.85%	23.62%	63.72%	8.82%
2003	3.84%	22.85%	64.23%	9.08%
2004	3.86%	22.31%	64.54%	9.30%
2005	4.13%	22.22%	64.37%	9.28%
2006	4.72%	22.49%	63.57%	9.21%
2007	5.05%	22.50%	63.17%	9.28%
2008	5.66%	22.85%	62.45%	9.04%
2009	8.93%	25.89%	57.51%	7.67%
2010	10.21%	26.69%	56.08%	7.02%
2011	11.31%	27.45%	54.72%	6.53%
2012	12.13%	27.98%	53.68%	6.21%
2013	12.62%	28.49%	52.85%	6.04%
2014	12.75%	28.66%	52.58%	6.02%
2015	12.90%	29.29%	51.83%	5.98%
2016	13.99%	30.49%	51.22%	4.30%

Monthly Variable Can Rates

Micro (12 gal)	Ş21.30
Mini (19 gal)	\$26.10
One Can (32 gal)	\$34.00
Two Cans (64 gal)	\$68.00
Each Add'l Can	\$10.60

Residential Dumpster Service

Most Common Monthly Rate* \$214.77

*This is the rate for a one cubic yard un-compacted container picked up once per week. Residential dumpster service rates vary based on the number and size of containers and the number of pickups per week.

CITY OF SEATTLE GARBAGE TONNAGE REPORT

		CITY OF SEATTLE GARBAGE TONI SELF HAUL RESIDENTIAL																		ODAND				
		S	ELF HA	UL	RESIDENTIAL Waste						COMMERCIAL GARBAGE										GRAND			
		Self Ha	ul ²³	Total	Cleans	Scapes ¹⁹	Was Manage		TOTALS			CleanScapes Rabanco				Waste Management			TOTAL	TOTAL				
					City	Eastmont/	City	East-	Single	SF ²⁴	Multi	MF ²⁴	Total	City	East-	Recol-	City	~	East-	City		East-		
Year	Month			Self Haul	Stations	Lander ²⁰	Stations	mont					Residential	Stations	mont	ogy ²²	Stations		mont	Stations	Lander	mont	COMMERCIAL	GARBAGE
2015 2015	1 2	147 157	4,685 4,550	4,832 4,707	4,304 3,966	0	4,207 3,757	0	4,498 3,975	55 49	4,013 3,748	56 52	8,511 7,723	5,471 5,189	0	586 268		499 426		4,573 4,251		264 316	11,393 10,450	24,736 22,880
2015	3	176	4,847	5,023	4,405	0	4,178	0	4,354	53	4,229	59	8,583	5,654	0	533		469		4,616		319	11,592	25,198
2015	4	176	4,739	4,915	4,279	0	4,077	0	4,338	53	4,017	56	8,356	5,503	0	553		472		4,643		445	11,615	24,886
2015	5	230	5,178	5,408	4,189	0	3,956	0	4,178	51	3,967	55	8,145	5,552	0	419		460		4,399		472	11,301	24,853
2015 2015	6 7	202 207	5,175 5,462	5,377 5,669	4,515 4,502	0	4,226 4,342	0	4,460 4,578	54 56	4,281 4,268	59 59	8,742 8,846	5,832 5,930	0 5	298 449		497 510		4,742 4,852		541 412	11,909 12,157	26,028 26,672
2015	8	228	5,418	5,646	4,258	9	4,044	0	4,257	52	4,054	56	8,311	5,655	28	461		478		4,564		475	11,662	25,619
2015	9	208	5,220	5,428	4,541	0	4,273	0	4,551	55	4,263	59	8,814	5,663	3	676		506		4,656		504	12,009	26,251
2015 2015	10 11	154 168	4,977 4,276	5,131 4,443	4,348 4,279	2 8	4,086 4,117	0	4,320 4,320	53 53	4,116 4,087	56 56	8,436 8,407	5,550 5,300	1	506 598		494 507		4,672 4,502		647 639	11,870 11,547	25,438 24,397
2015	12	138	4,276	4,443	4,279 4,644	8	4,117	3	4,320	53 57	4,087 4,398	56 60	8,407 9,098	5,300	0	598		507 567		4,502 4,926		504	11,547	24,397
2016	1	154	4,335	4,490	4,292	0	4,129	0	4,401	54	4,020	55	8,421	5,155	0	722		508		4,425		448	11,258	24,169
2016	2	154	4,397	4,551	4,190	0	4,036	0	4,212	51	4,014	55	8,226	5,129	0	69		472		4,575		496	10,741	23,517
2016 2016	3 4	183 205	4,941	5,124	4,641	0	4,456	0	4,668 4,277	57 52	4,429 3,967	61 54	9,096	5,547 5,290	0	72 110		509 784		5,035 4,620		515 459	11,678	25,898 24,922
2016	4 5	205 199	5,209 5,443	5,414 5,642	4,191 4,419	0	4,053 4,191	0	4,277 4,425	52 54	3,967 4,186	54 57	8,244 8,611	5,290 5,486	0	74		784 784		4,620 4,777		459 459	11,264 11,580	24,922
2016	6	211	5,789	6,000	4,512	0	4,269	0	4,594	56	4,187	57	8,781	5,636	Ő	80		827		4,712		444	11,699	26,480
2016	7	243	5,941	6,184	4,316	0	4,146	0	4,405	54	4,057	55	8,462	5,400	0	53		848		4,452		589	11,342	25,988
2016 2016	8 9	213 187	6,243 5,697	6,456 5,885	4,773 4,534	0	4,443 4,240	0	4,722 4,602	57 56	4,494 4,171	61 56	9,216 8,773	5,866 5,488	0	104 109		807 886		5,160 4,506		463 508	12,399 11,497	28,072 26,155
2016	10	156	4,990	5,005	4,534	0	4,240	40	4,602	50	4,171	56	8,573	5,466	0	132		858		4,508		508	11,497	25,473
2016	11	142	4,986	5,128	4,606	0	4,325	0	4,735	52	4,197	54	8,932	5,640	0	107		843		4,897		534	12,021	26,081
2016	12	188	5,545	5,733	4,332	0	4,069	0	4,475	49	3,926	50	8,401	5,432	0	107		915		4,607		511	11,572	25,706
Total 2 Total 2		2,236 2,190	63,517 58,748	65,753 60,938	53,258 52,231	0 21	50,437 49,713	40	54,067 52,529	53 53	49,668 49,443	56 57	103,736 101,972	65,599 66,831	0 38	1,739 5,870		9,041 5,884		56,426 55,394		5,999 5,539	138,804 139,557	308,293 302,467
Total 2		2,190	55,360	57,847	56,344	230	55,396	241	59,772	61	49,443 52,439	63	112,211	66,888	2,431	3,378		5,680		55,804		5,275	139,457	309,515
Total 2		6,569	67,450	74,018	52,050	3,667	50,889	4,233	60,302	62	50,537	63	110,838	35,955	31,556			5,623		33,975		25,233	132,343	317,199
Total 2		6,285	64,190	70,474	52,651	3,007	53,052	2,709	60,906	62	50,514	65	111,420	41,082	27,298			5,883		38,527		21,300	134,089	315,984
Total 2 Total 2		6,206 6,230	64,827 73,062	71,033 79,292	54,180 53,799	2,320 3,587	54,935 54,995	1,339 1,715	62,779 64,309	64 66	49,993 49,788	65 66	112,773 114,097	41,090 37,844	26,773 32,486			5,519 2,742		39,170 42,042		22,984 27,066	135,536 142,180	319,342 335,569
Total 2		6,354	75,210	81,565	57,760	4,730	52,243	3,992	04,000	00	40,700	00	118,725	31,939	24,020		13,703	4,206	9,278	40,627	51	27,574	151,398	351,688
Total 2		5,750	85,144	90,894	72,125	7,324	47,111	660					127,219				63,903			31,292		27,658	176,791	394,904
Total 2		6,755	100,343	107,098	73,433	9,827	49,918	248					133,426				55,453	77,257	693	32,858	18,262		199,018	439,542
Total 2 Total 2		7,711 7,487	95,717 93,011	103,428 100,499	72,436 78,520	10,551 4,390	49,718 51,638	969 9					133,674 134,557				59,890 59,107	76,187 81,223		33,239 36,561	27,451 24,297	4,437 4,658	201,205 205,846	438,308 440,902
Total 2		7,723	92,043	99,766	77,887	8,398	53,125	3,118					142,527				32,492	114,374		20,547	14,329	34,370	216,112	458,405
Total 2		7,386	93,845	101,232	83,943	3,596	54,147	1,845					143,532				28,843	113,688		999		69,717	213,247	458,010
Total 2 Total 2		7,353 6,818	95,537 95,487	102,891 102,305	86,806 87,793	406 539	55,145 56,216	554					142,910 144,557				31,135	112,409		8,237		65,413 82,472	217,195 228,405	462,996 475,268
Total 2		6,323	95,487	102,305	77,300	869	67.309	368					144,557					145,933 136,695				91,722	228,405	475,200
Total 1		6,989	97,378	104,367	46,595	000	101,123	000					147,718					139,396				85,952	225,348	477,433
Total 1		16,883	81,136	98,019	43,621	2,230	100,083						145,934					133,429				80,217	213,646	457,598
Total 1		15,750	81,396	97,146	47,290	16	100,632						147,938					129,617				79,053	208,670	453,754
Total 1 Total 1		13,777 13,279	70,091 71,208	83,868 84,487	47,784 48,626	962 572	95,543 100,926						144,289 150,124					123,521 121,121				71,448 75,581	194,969 196,702	423,127 431,313
Total 1		13,279	74,200	87,354	46,922	2,043	100,928						150,124					119,623				75,561	196,702	431,313
Total 1	993	8,665	76,853	85,518	47,269	,,,,,	96,859						144,127					126,676				73,915	200,591	430,236
Total 1		8,178	80,742	88,920	45,475		96,679						142,154					125,596				68,742	194,338	425,412
Total 1 Total 1		7,947	68,576	76,523	44,228		96,494						140,722					147,868				74,389	222,257	439,502
Total 1 Total 1		7,253 6,919	73,939 58,720	81,192 65,639	44,249 45,338		96,278 97,884						140,528 143,222					157,664 121,029				78,461 75,513	236,125 196,542	457,845 405,403
Total 1		11,810	75,557	87,367	45,338 96,405		97,884 83,564						143,222					121,029				72,680	198,542	405,403
Total 1	-	13,622	88,147	101,769	99,159		89,685						188,844					170,703				55,212	225,915	516,528
Total 1	986	25,278	105,442	130,720	100,190		90,396						190,586		anto Manag			151,189				50,947	202,136	523,442

1 The two city owned recycling and disposal stations are NRDS in the north end of the city

and SRDS in the South end.

2 Beginning Feb 2014 car trips are weighed. Prior to this, car weights were calculated based on composition study results.

Car weight estimate for 2009 - Jan 2014 based on 480.8 pounds per car Car weight estimate for 2001/2008 based on 378.8 pounds per car.

Car weight estimate for 1999/2000 based on 333 pounds per car

Car weight estimate for 1998 based on 433 pounds per car.

Car weight estimate for 1994/95 based on 290 pounds per car.

3 Wood Waste Program at city owned transfer stations began in Jan, 1990, ended as separate program 2009

4 Apartment Recycling Program began in May, 1989

5 Curbside Yard Waste Collection began in January, 1989

6 Curbside Recycling Program began in February, 1988

7 Yard Waste "Clean Green" Program began in August, 1987

8 In 1995 3,220 tons of yard waste residuals were returned to SRDS and not weighed in. Added to self haul truck tons.

9 When tons are diverted to a private station it is usually due to equipment failure or maintenance.

11 Rabanco's tons are "incoming" beginning 1/1/1999 as reported by Rabanco. 13 The large decrease in car tons from '98 to '99 is attributable to two factors. There was an increase in the per ton "car" rate from \$8.50 to \$13.00. In addition, vans/pick-ups are no longer considered as "car" rate & must pay the per ton rate as "trucks".

10 Eastmont figures are "incoming" tons as reported by Waste Management.

16 January 2005 Ban on recyclables in garbage is instituted. January 2015 ban on organics, including food waste in garbage instituted

17 Beginning April 2005 Rabanco began Co-Collecting multi-family residential and commercial garbage in the same truck.

18 Aug 2007 Eastmont Station open to commercial garbage again

19 Cleanscapes and Waste Management began new 10-yr contract on 3/30/2009. Rabanco collects some non-contract garbage only.

20 All tons to Lander only prior to 2007. All tons to Eastmont only after 2009.

2007: 9,766 tons to Lander/61 tons to Eastmont, 2008: 1,113 tons to Lander, 6,211 tons to Eastmont, 2009:95 tons to Lander, 4,635 tons to Eastmont.

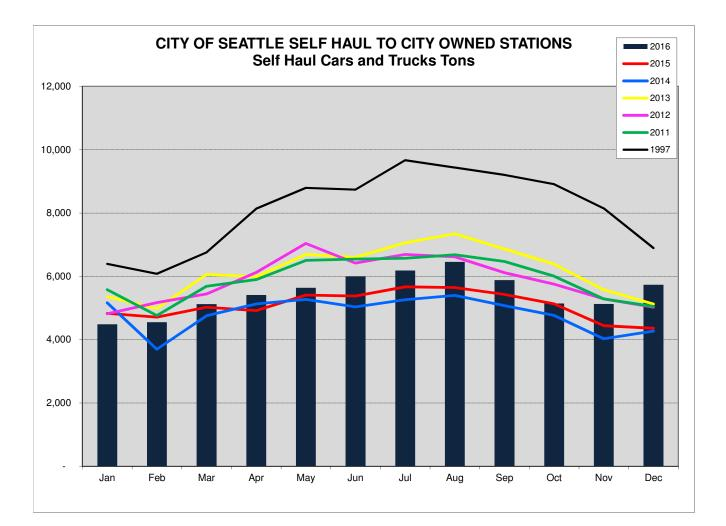
12 158 commercial tons were taken to Klickitat from Rabanco in May 96 due to container shortages. These tons have been added back in the above table.

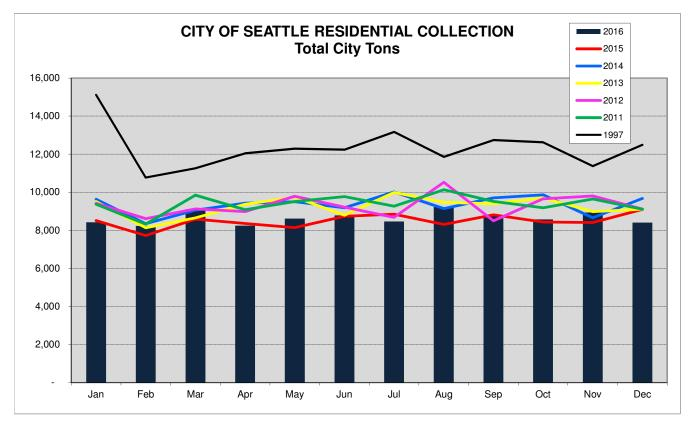
21 As of April 2009, approx 90% of Lander tons are returned garbage (MRF) from Rabanco recycling processing

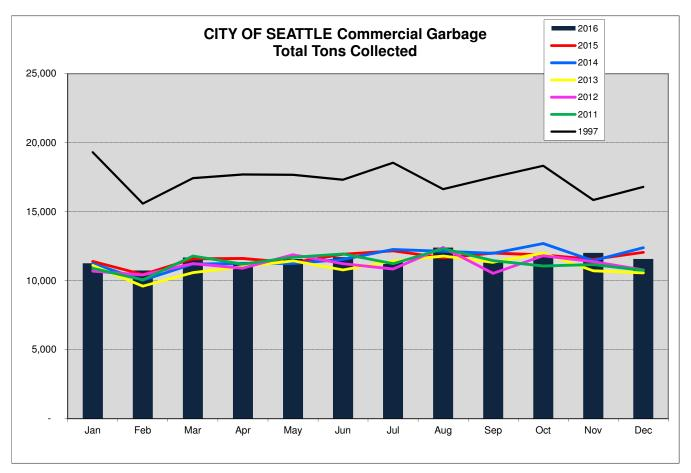
22 Returned garbage (MRF) from Recology recycling processing center which opened June 2014.

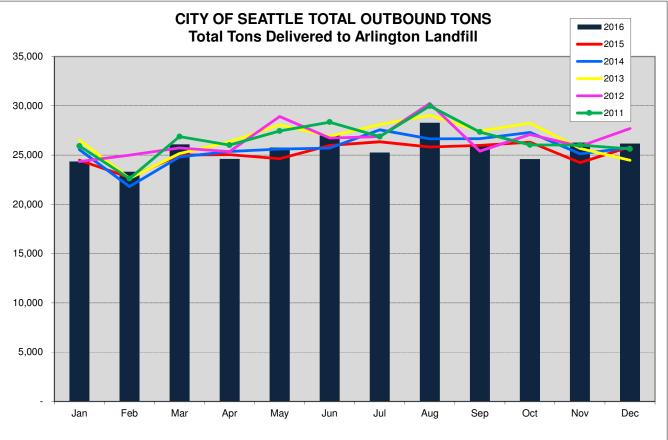
23 The North Recycle & Disposal Station closed on Jan 20, 2014 for a rebuild and re-opened on Nov 28, 2016.

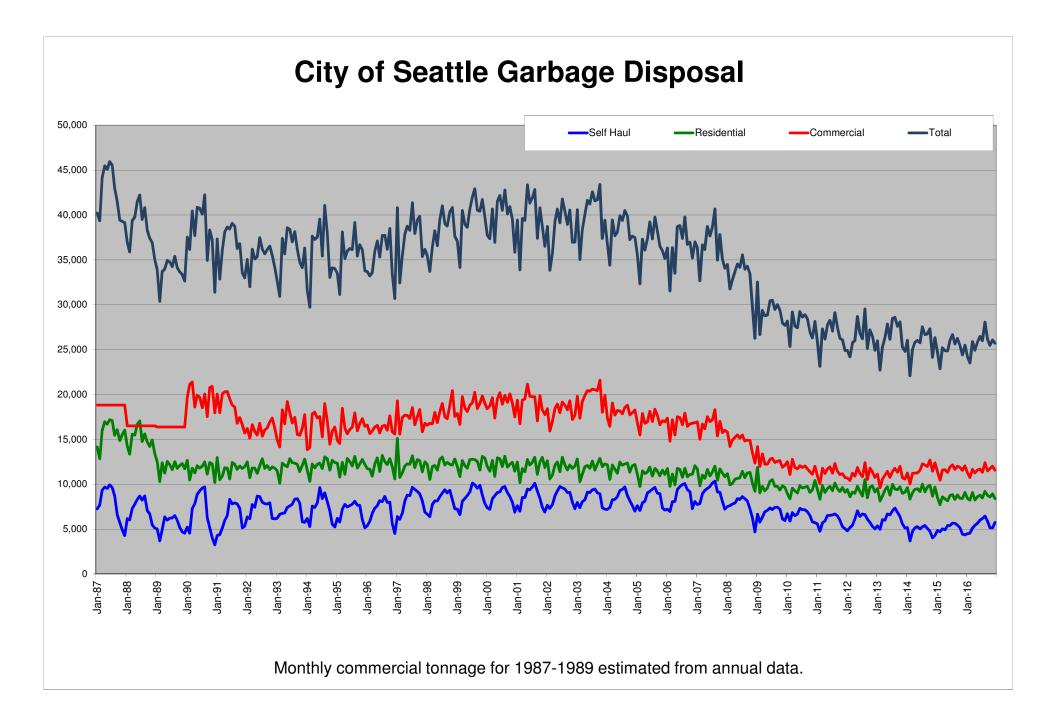
24. October 2016: New definition of Single Family premise changed to prems with 4 or fewer dwelling units. Multi Family defined as premises with a dumpster or 5 or more dwelling units.



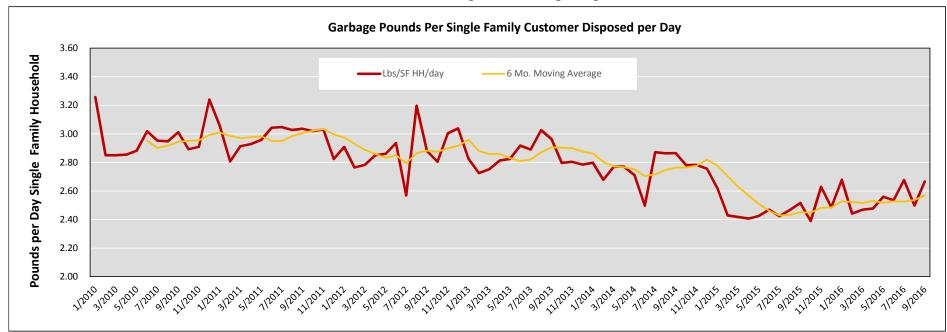


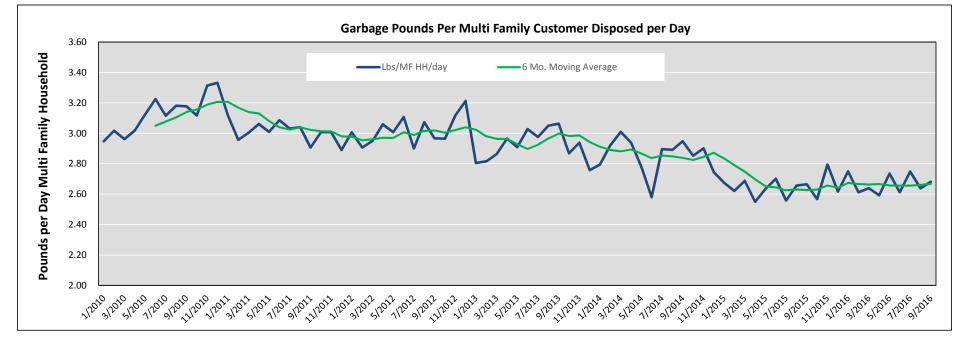






Effects of the 2015 ban on organics in the garbage container.





April 2009 Organics collection changes from biweekly to weekly collection and is mandatory for single family customers

September 2011 Organics service is mandatory for multi family customers

January 2015 Organics are banned from the garbage for all customers

Notes: