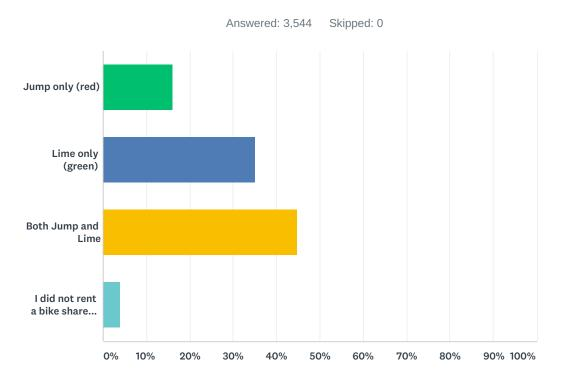
APPENDIX C: BIKE SHARE USER SURVEY RESULTS

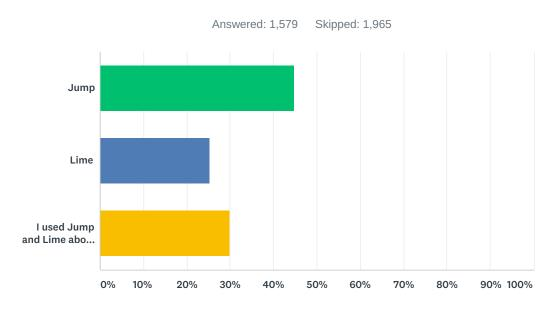


Q1 Which bike share company(s) did you rent from in the past 12 months in Seattle?



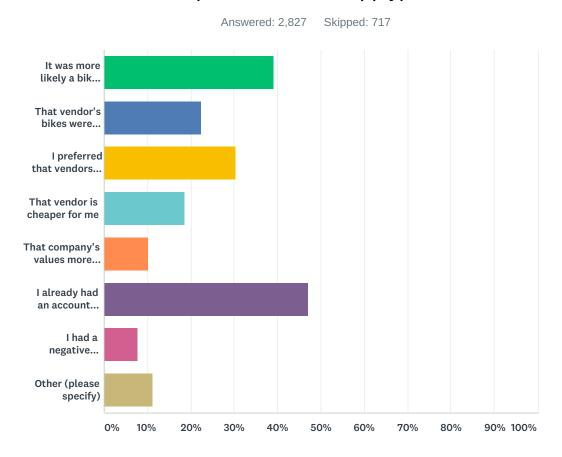
ANSWER CHOICES	RESPONSES	
Jump only (red)	16.08%	570
Lime only (green)	35.13%	1,245
Both Jump and Lime	44.81%	1,588
I did not rent a bike share bike in the past 12 months in Seattle	3.98%	141
TOTAL		3,544

Q2 Which vendor did you rent from more often in the past 12 months in Seattle?



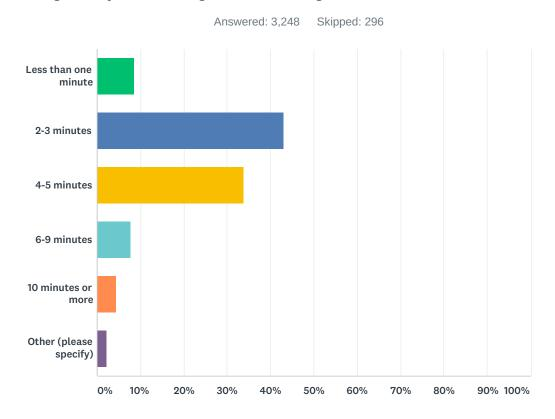
ANSWER CHOICES	RESPONSES	RESPONSES	
Jump	44.78%	707	
Lime	25.27%	399	
I used Jump and Lime about the same amount	29.96%	473	
TOTAL		1,579	

Q3 You answered that you either only used one vendor, or you used one vendor more often than the other. Why did you make that choice? (choose all that apply)



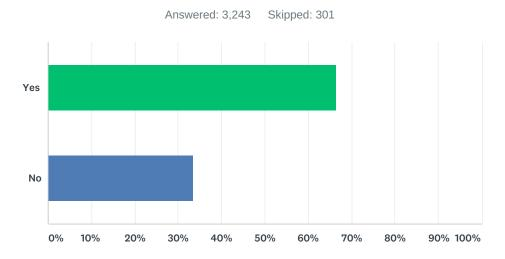
ANSWER CHOICES	RESPONSES	
It was more likely a bike from that vendor was nearby when I needed one	39.12%	1,106
That vendor's bikes were better maintained	22.43%	634
I preferred that vendors' bikes	30.28%	856
That vendor is cheaper for me	18.61%	526
That company's values more align with my values	10.19%	288
I already had an account and/or the smartphone app with that vendor	47.08%	1,331
I had a negative experience with the other vendor	7.64%	216
Other (please specify)	11.35%	321
Total Respondents: 2,827		

Q4 How long are you willing to walk to get to the nearest bike share bike?



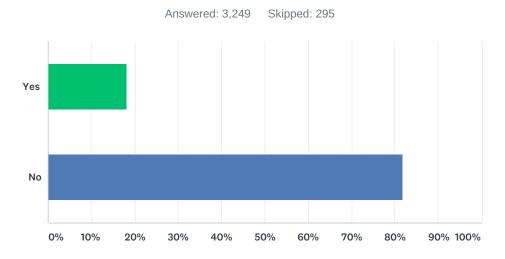
ANSWER CHOICES	RESPONSES	
Less than one minute	8.62%	280
2-3 minutes	43.13%	1,401
4-5 minutes	33.93%	1,102
6-9 minutes	7.67%	249
10 minutes or more	4.40%	143
Other (please specify)	2.25%	73
TOTAL		3,248

Q5 Do you own a bike helmet?



ANSWER CHOICES	RESPONSES	
Yes	66.57%	2,159
No	33.43%	1,084
TOTAL		3,243

Q6 Did you wear a bike helmet the last time you rode a bike share bike?

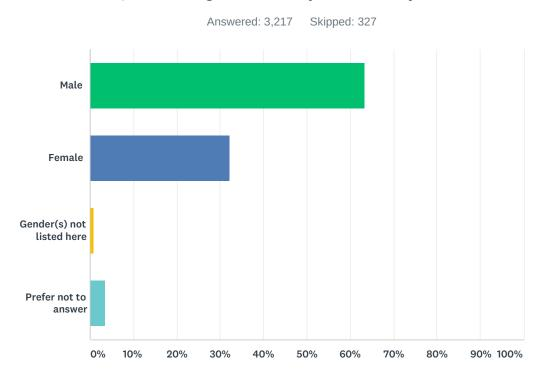


ANSWER CHOICES	RESPONSES	
Yes	18.28%	594
No	81.72%	2,655
TOTAL		3,249

Q7 Do you have any other comments or suggestions you would like the City of Seattle to consider?

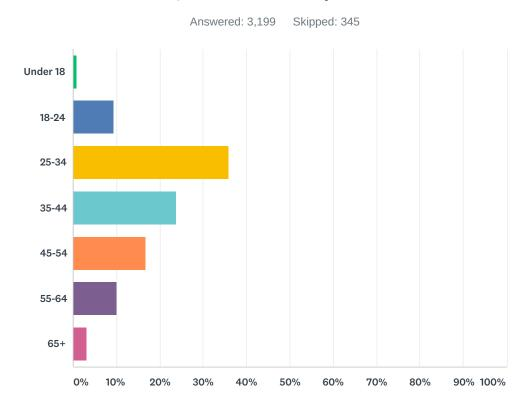
Answered: 1,149 Skipped: 2,395

Q8 What gender do you identify as?



ANSWER CHOICES	RESPONSES	
Male	63.29%	2,036
Female	32.14%	1,034
Gender(s) not listed here	0.93%	30
Prefer not to answer	3.64%	117
TOTAL		3,217

Q9 How old are you?



ANSWER CHOICES	RESPONSES	
Under 18	0.75%	24
18-24	9.47%	303
25-34	35.89%	1,148
35-44	23.94%	766
45-54	16.79%	537
55-64	10.03%	321
65+	3.13%	100
TOTAL		3,199

Q10 What is your zipcode?

Answered: 2,803 Skipped: 741