ADVISORY COMMITTEE ON IMPLEMENTATION OF RULES OF REMOVING UNSANCTIONED HOMELESS ENCAMPMENTS

CITY OF SEATTLE NAVIGATION TEAM

DATA PRESENTATION (FEBRUARY TO SEPTEMBER, 2017)

OCTOBER 10, 2017

DATA SETS

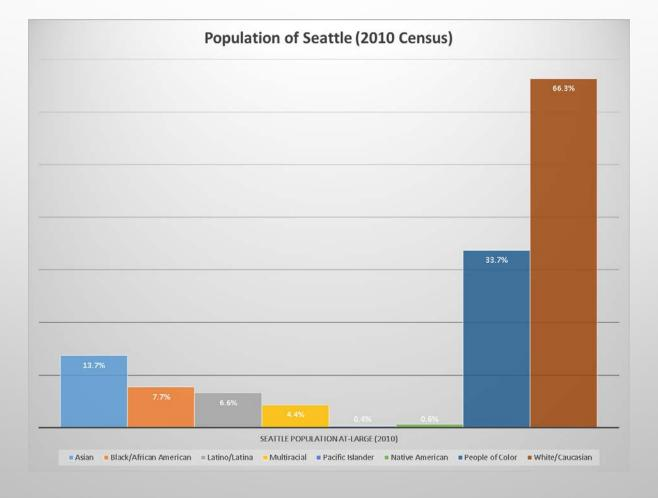
- NAME: FIRST, LAST & ALIAS
- MONTH AND YEAR OF BIRTH
- GENDER: MALE, FEMALE, TRANSGENDER, NON-BINARY
- RACE & ETHNICITY
- GEOGRAPHIC LOCATION OF CONTACT ON INITIAL AND ALL FOLLOWING CONTACTS
- ENGAGEMENT TYPE AT TIME OF CONTACT
- CONTACTED BY: REACH, SPD, OTHER AGENCY (ETC.)
- NUMBER OF CONTACTS **
- SERVICES OFFERED
- SERVICES ACCEPTED
- ALTERNATIVE LIVING LOCATION REFERRED TO: NAV. CENTER, SHELTER, SANCTIONED ENCAMPMENT, ETC.
- DATE OF INTAKE
- DATE OF DISCHARGE
- DISPOSITION AT TIME OF DISCHARGE

STORY WE WOULD LIKE TO TELL:

• WHO PEOPLE ARE

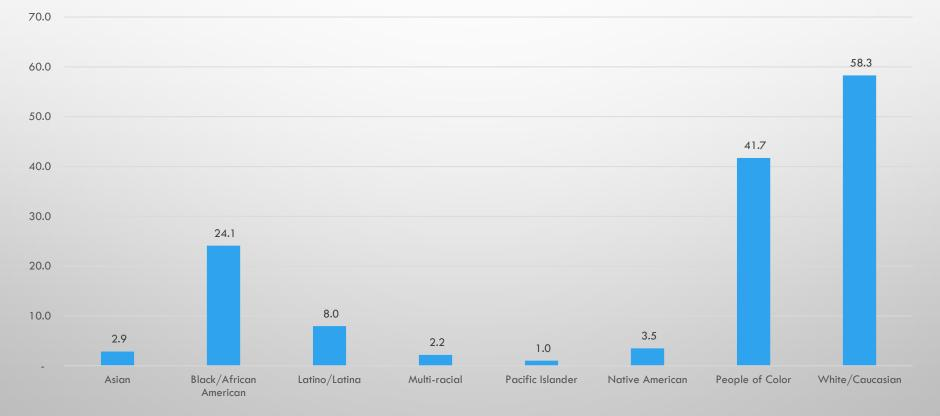
- WHERE THEY ARE LOCATED GEOGRAPHICALLY, INCLUDING WHERE AND HOW OFTEN THEY ARE MOVING
- THEIR RACE, ETHNICITY, GENDER AND AGE
- WHAT SERVICES ARE BEING MOST REQUESTED
- REASONS FOR REFUSAL OF SERVICES AND IF THIS IS CONSISTENT
- WHERE INDIVIDUALS ARE OPTING TO GO TO BY: AGE, RACE, ETHNICITY AND GENDER
- AVERAGE LENGTH OF TIME SPENT IN SAFE ALTERNATIVE PRIOR TO DISCHARGE
- REASONS FOR DISCHARGE
- WHETHER WE ARE MAKING THE RIGHT REFERRALS BASED ON DISCHARGE DATA

TOTAL POPULATION OF CITY OF SEATTLE BY RACE (2010)



BREAKDOWN OF NAVIGATION TEAM HOMELESS CONTACTS BY RACE (UNDUPLICATED)

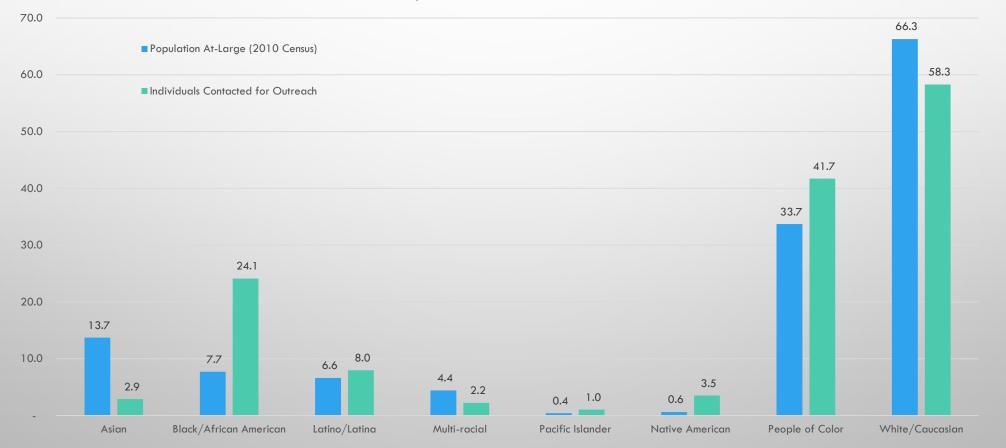




No Race / Ethnicity data collected for 8.8% of contacts

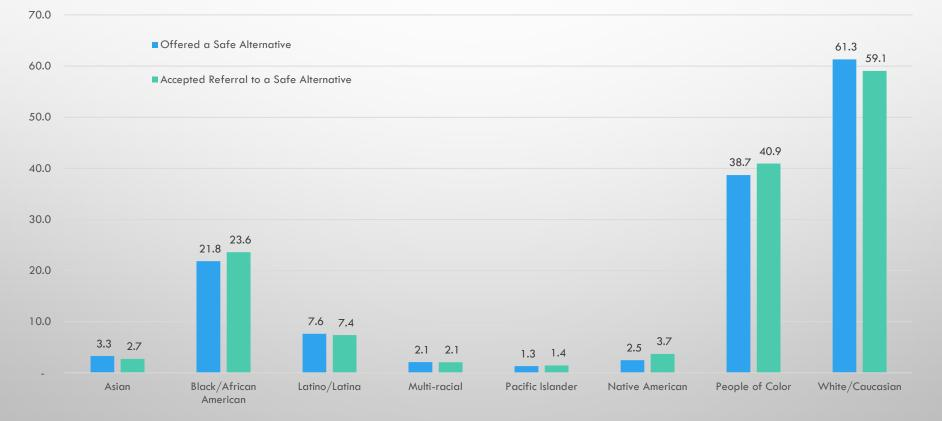
COMPARISON OF TOTAL SEATTLE POPULATION & NAVIGATION TEAM HOMELESS CONTACTS

General Population and Outreach Individuals

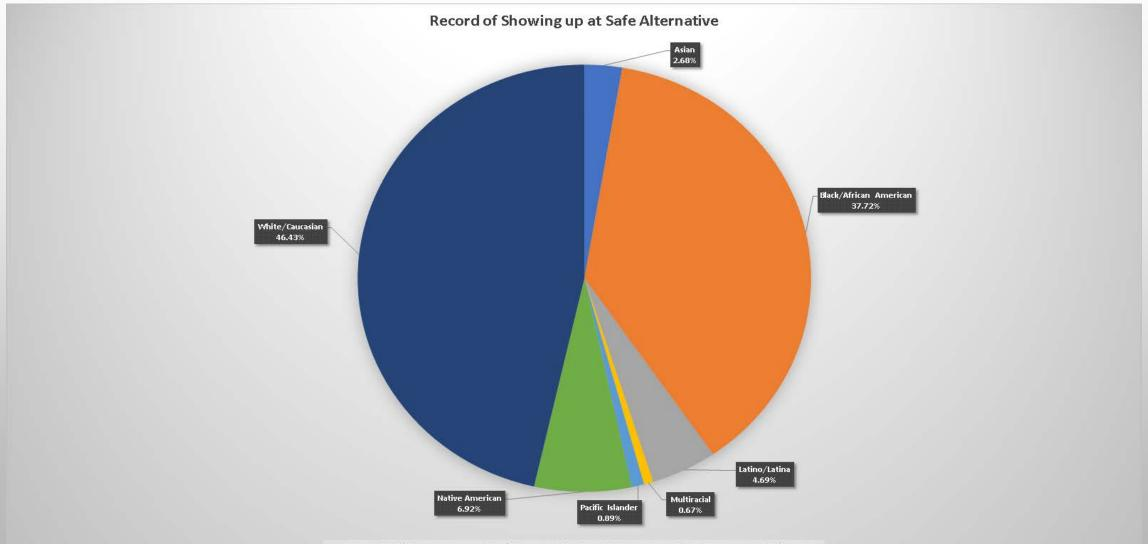


OFFERS & ACCEPTANCE FOR SAFE ALTERNATIVES BY RACE/ETHNICITY

Demography of Offers and Acceptance

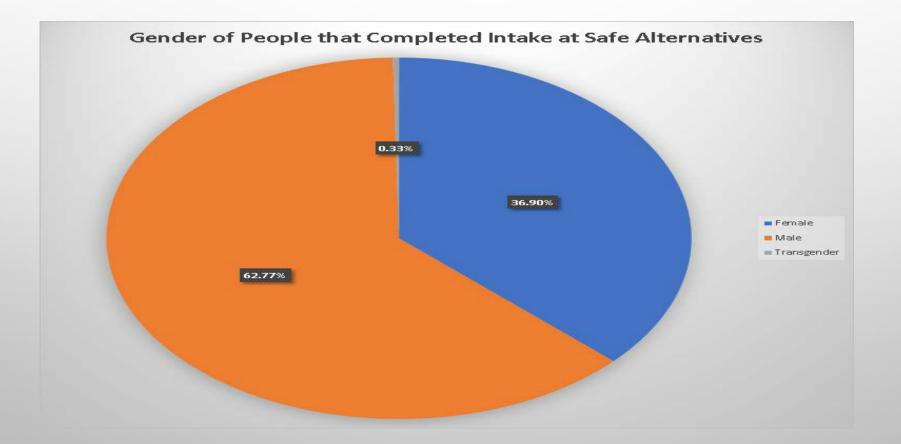


BREAKDOWN OF VERIFIED INTAKES TO SAFE ALTERNATIVES BY RACE

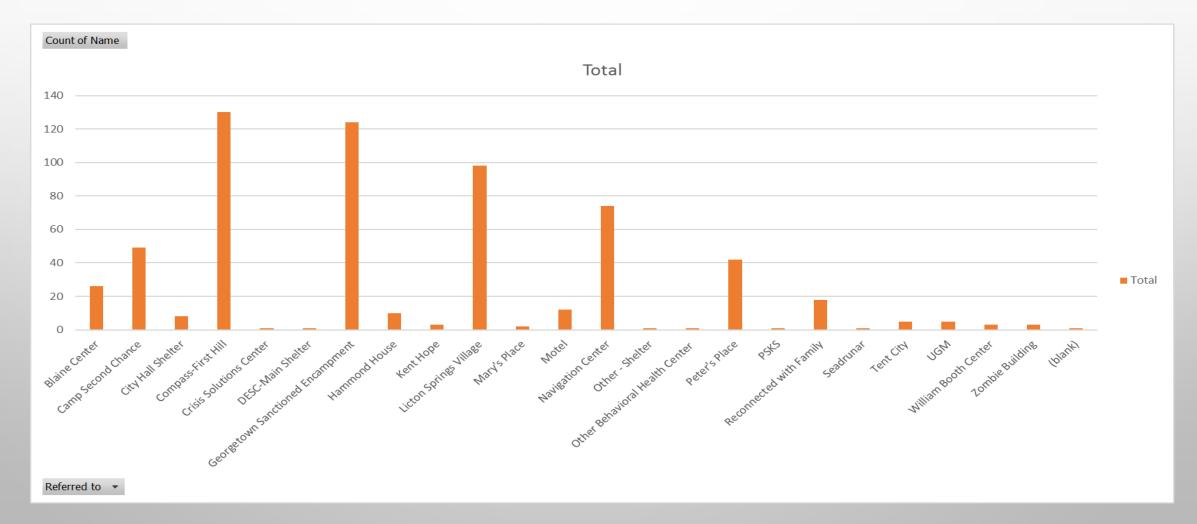


[📲] Asian 📲 Black/African American 📲 Latino/Latina 📒 Multiracial 🔳 Pacific Islander 📲 Native American 🔳 White/Caucasian

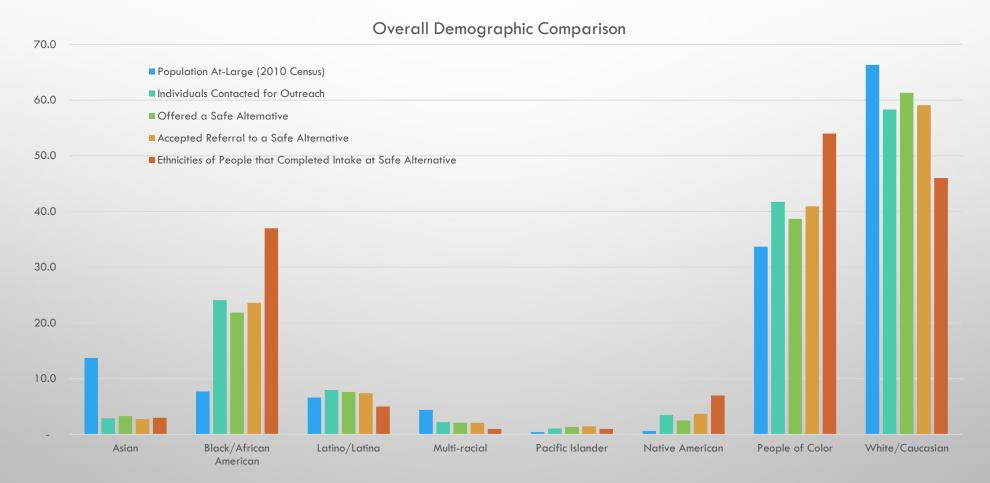
COMPLETED INTAKES TO SAFE ALTERNATIVES BY GENDER



REFERRALS TO SAFE ALTERNATIVE BY LOCATION



DATA COMPARISON INCLUDING: OFFERS, ACCEPTS & INTAKE COMPLETION



WHAT WE'VE LEARNED:

- 63% OF ALL PEOPLE COMPLETING INTAKES TO SAFE ALTERNATIVES DUE TO NAVIGATION TEAM REFERRALS ARE MEN, AND 37% ARE WOMEN.
- IN PROPORTION TO THEIR REPRESENTATION IN THE POPULATION OF SEATTLE, AFRICAN AMERICANS ARE 3 TIMES AS LIKELY TO BE HOMELESS
- IN PROPORTION TO THEIR REPRESENTATION IN THE POPULATION OF SEATTLE, AMERICAN INDIANS ARE 5 TIMES AS LIKELY TO BE HOMELESS
- CAUCASIANS ARE ACCEPTING REFERRALS AT A RATE PROPORTIONATE TO THEIR HOMELESS POPULATION BUT ARE
 MORE LIKELY TO NOT COMPLETE INTAKE TO SAFE ALTERNATIVE
- CERTAIN POPULATIONS APPEAR MORE OPEN TO ACCEPTING SAFE ALTERNATIVES:
 - AFRICAN AMERICAN
 - AMERICAN INDIAN