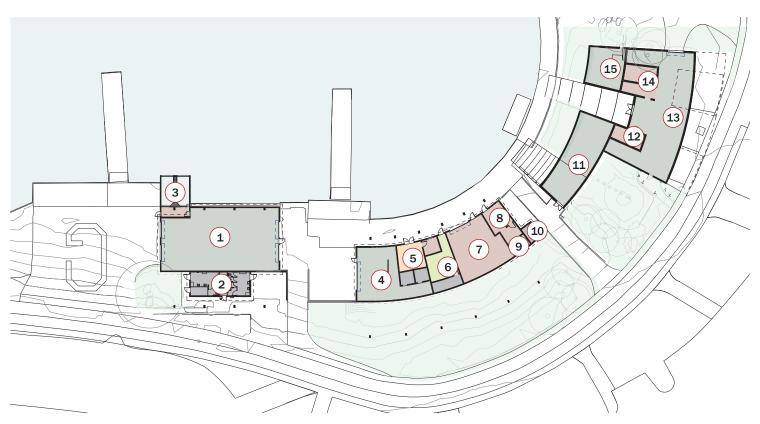


EXISTING

Program Area	Existing	Proposed Program
Multipurpose Room & Support	0	2,450
Parks Office	760	1,070
Boat Program Support	2,530	4,550
Boat Storage	6,995	8,500
Shared Support Spaces	465	1,100
Aqua Theater (unassigned)	Incl. above	0
Total (ASF)	*10,750	17,760

^{* 6,605} sf in existing Boathouse and Shellhouse



1 SHELL HOUSE

4 CANOE & KAYAK

7 WORKOUT ROOM

10 SEWER PUMP

13 SHELL STORAGE

2 RESTROOMS

5 OFFICES

8 CUBBIES/CHANGING

11 ERG ROOM

14 TRIP STORAGE ROOM

3 RESCUE BOAT HOUSE

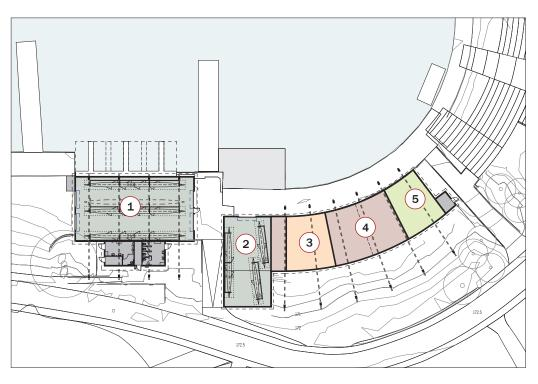
6 MEETING ROOM

9 TOILET/KITCHENETTE

12 REPAIR/STORAGE ROOM

15 CANOE & KAYAK STORAGE

OPTION A



Program Area	Option B
Multipurpose	740
Room & Support	7 10
Parks Office	820
Boat Program	1,590
Support	1,390
Boat Storage	5,420
Shared Support	495
Spaces	477
Aqua Theater	0
(unassigned)	0
Total (ASF)	9,065

LEVEL 1

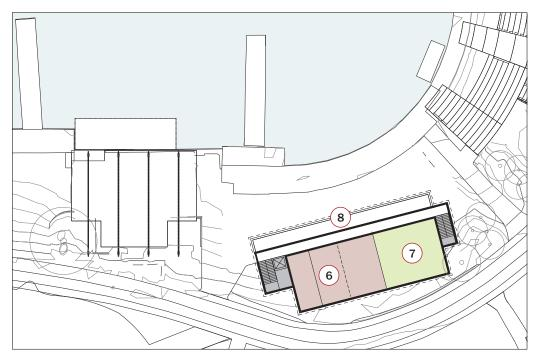
1 SHELL STORAGE

2 SHELL STORAGE - NEW 3 PARKS OFFICE

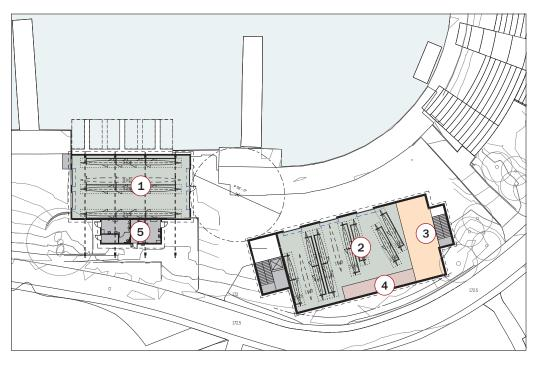
4 BOAT PROGRAM

5 MULTIPURPOSE

OPTION B



LEVEL 2



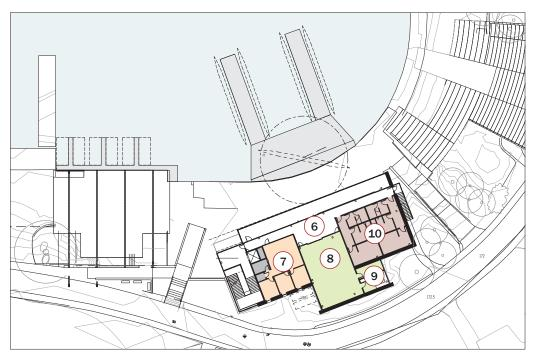
Program Area	Option B
Multipurpose	1,260
Room & Support	1,200
Parks Office	880
Boat Program	2 110
Support	2,110
Boat Storage	7,130
Shared Support	695
Spaces	097
Aqua Theater	0
(unassigned)	U
Total (ASF)	12,075

LEVEL 1

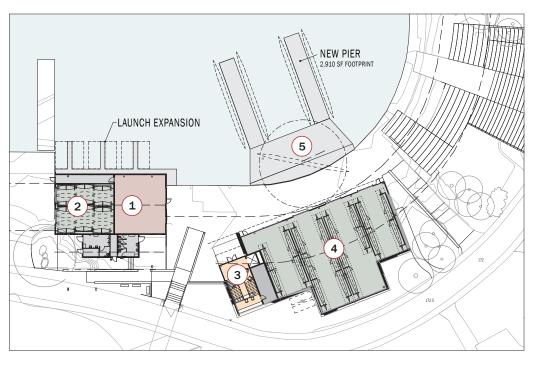
- **1** SHELL STORAGE
- 3 PARKS OFFICE
- **5** PUBLIC RESTROOM
- 7 MULTIPURPOSE ROOM

- 2 SHELL STORAGE NEW
- 4 BOAT PROGRAM
- 6 BOAT PROGRAM
- 8 EXTERIOR DECK

OPTION C



LEVEL 2



Program Area	Option C
Multipurpose	1,480
Room & Support	1,100
Parks Office	930
Boat Program	2,590
Support	2,770
Boat Storage	6,970
Shared Support	1 2/0
Spaces	1,340
Aqua Theater	0
(unassigned)	0
Total (ASF)	13,310

LEVEL 1

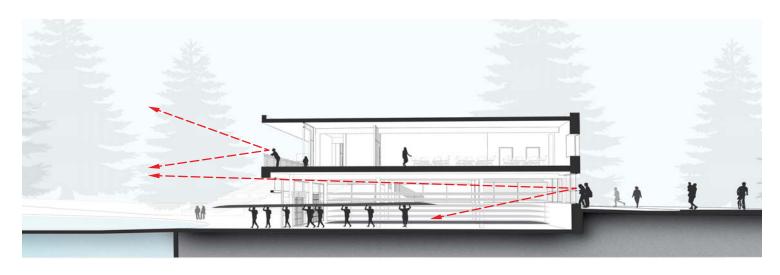
- 1 WORKOUT/ERG
- 3 LOBBY/COUNTER
- 5 PIER

- 7 PARKS OFFICE
- 9 KITCHEN

- 2 CANOE/KAYAK
- 4 SHELL STORAGE-NEW
- 6 EXTERIOR DECK
- 8 MULTIPURPOSE ROOM
- **10** BOAT PROGRAM



EXISTING VIEW FROM PATH



CONCEPT SECTION